





France O - O Jamaica

Group F - Match 11 23 July 2023 20:00 Kick Off Sydney Football Stadium



Match Summary - Teams

France

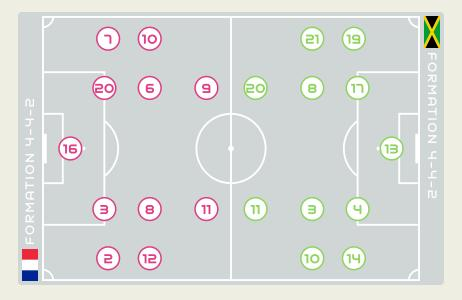
STARTING

- (2) 16 GK PEYRAUD-MAGNIN Pauline
- 2 DF LAKRAR Maelle
- S DF RENARD Wendie (C)
- 6 MF TOLETTI Sandie
- DF KARCHAOUI Sakina
- 8 MF GEYORO Grace
- 9 FW LE SOMMER Eugenie
- 10 MF MAJRI Amel + 66'
- 11 FW DIANI Kadidiatou
- (2) 12 FW MATEO Clara 14' 4 66'
- 20 DF CASCARINO Estelle

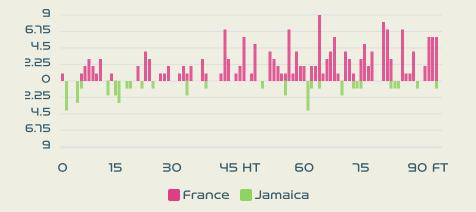
SUBSTITUTES

- 1 GK DURAND Solene
 - 21 GK PICAUD Constance
- Y MF FAZER Laurina
- 5 DF DE ALMEIDA Elisa
- (2) 13 DF BACHA Selma
- (2) 14 DF TOUNKARA Aissatou
- (2) 15 MF DALI Kenza 66'
- (2) 17 MF LE GARREC Lea
- 2 18 FW ASSEYI Viviane
- 19 FW FELLER Naomie
- 22 DF PERISSET Eve
- 23 FW BECHO Vicki 166'





Distribution in the Final Third





STARTING

- SPENCER Rebecca GK 13
 - SAMPSON Vyan DF 3
- SWABY Chantelle DF 4 (2)
 - SPENCE Drew MF 8
 - BROWN Jody MF 10
- (C) SHAW Khadija FW 11 🔅
- BLACKWOOD Deneisha DF 14 (9
 - SWABY Allyson DF 17
 - WILTSHIRE Tiernny MF 19
- WICI STIINC HEITING THE 13 (
- PRIMUS Atlanta MF 20 (
 - ארדון MATTHEWS Cheyna FW 21 🧐

SUBSTITUTES

- SCHNEIDER Sydney GK 1
 - BROOKS Liya GK 23 🙁
- (WASHINGTON Solai MF 2
 - PLUMMER Konya DF 5
 - 11' SOLAUN Havana MF 6
 - McNAMARA Peyton MF 7
 - SIMMONDS Kameron FW 9
 - The manual of the second of th
 - VAN ZANTEN Kalyssa MF 12 (2)
 CAMERON Tiffany MF 15 (2)
 - CAMERON Tiffany MF 15 (BAILEY-GAYLE Paige MF 16 (
 - CARTER Trudi MF 18
 - McKENNA Kayla MF 22

Match Summary - Key Statistics







Possession

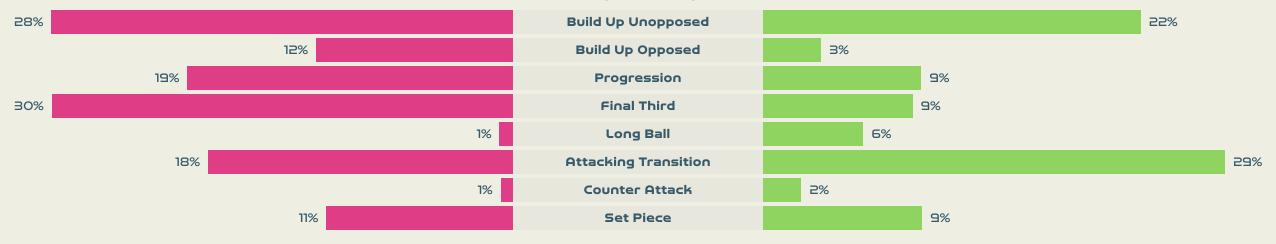
| Total | 60.9% | 15.1% | 24.1% | | Total | | | |
|-----------|---------------------------------|-------------------------|--------|--|----------|--|--|--|
| 0 | Goals | | | | 0 | | | |
| 13 (4) | Attempts at Goal (On Ta | rget) | | | 6 (2) | | | |
| 480 (399) | Total Passes (Comple | Total Passes (Complete) | | | | | | |
| 83 % | Pass Completion 9 | Pass Completion % | | | | | | |
| 92 | Completed Line Brea | ks | | | 28 | | | |
| 9 | Defensive Line Brea | 4S | | | 1 | | | |
| 164 | Receptions in the Final | Third | | | 38 | | | |
| 42 | Crosses | | | | 8 | | | |
| 16 | Ball Progressions | | | | 16 | | | |
| 113 (44) | Defensive Pressures Applied (Di | ect Pressures) | | | 264 (65) | | | |
| 60 | Forced Turnovers | Forced Turnovers | | | | | | |
| 98 | Second Balls | | ור | | | | | |
| 101.8 km | Total Distance Cover | Total Distance Covered | | | | | | |
| 4.3 km | Zone 4 – Low Speed Sprinting | | 4.6 km | | | | | |



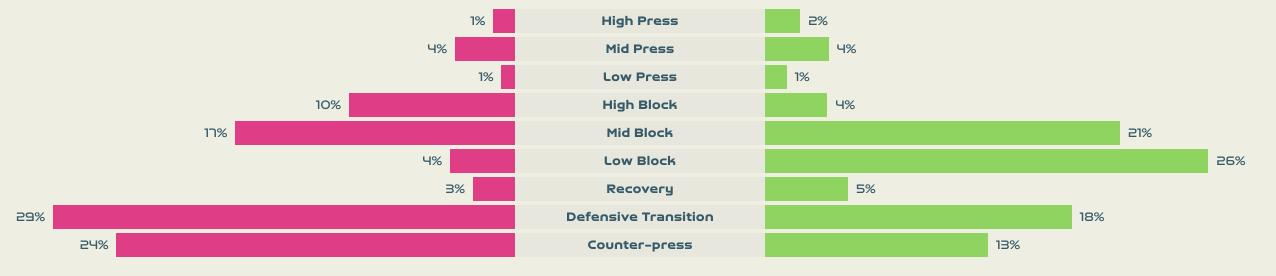
Phases of Play



IN POSSESSION



OUT OF POSSESSION



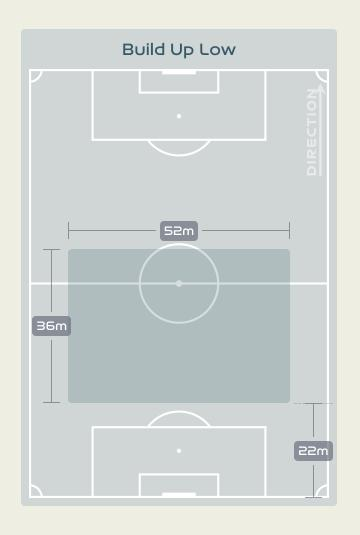


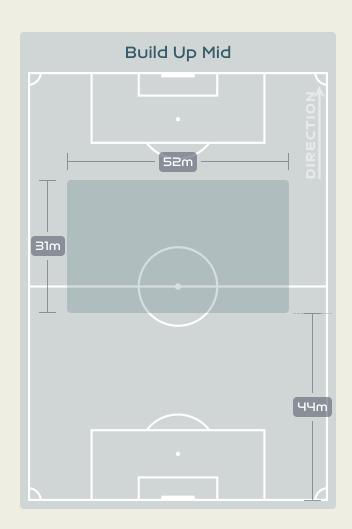
IN POSSESSION

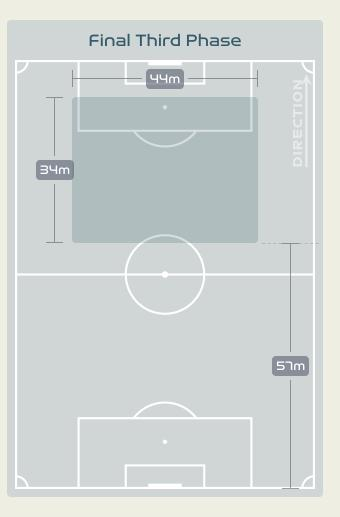


In Possession Line Height & Team Length



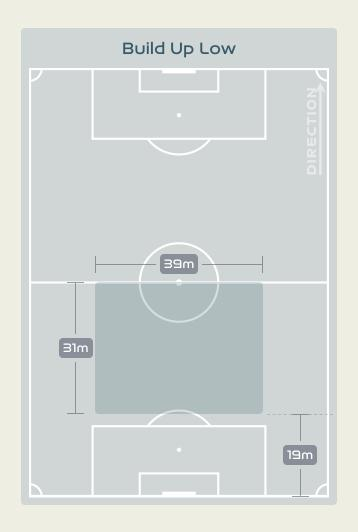


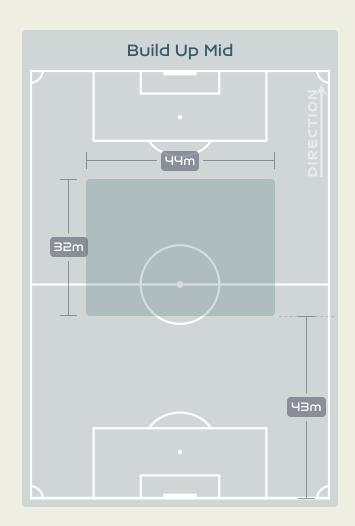


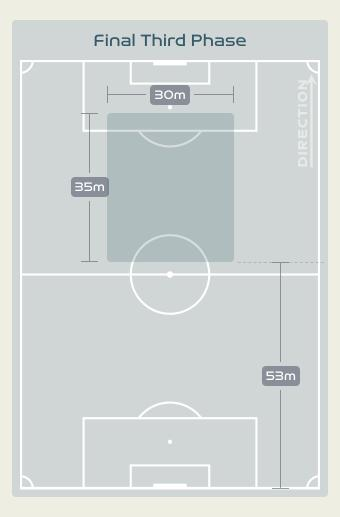


In Possession Line Height & Team Length

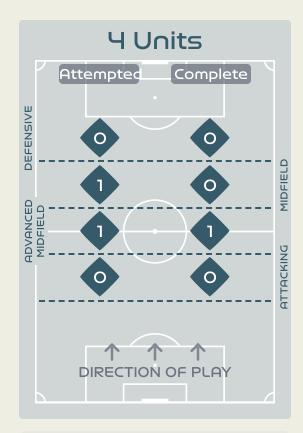












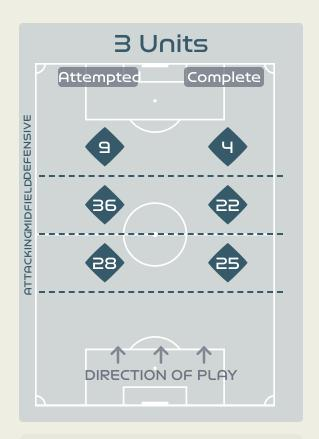
Attempted Line Breaks 2
Inside Shape 2
Outside Shape 0

Attempted Line Breaks
136

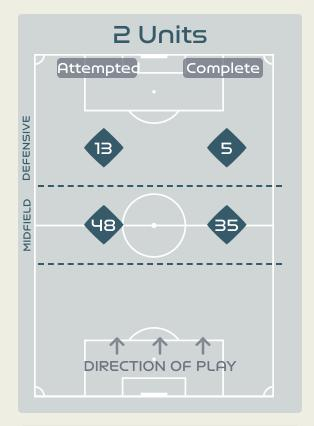






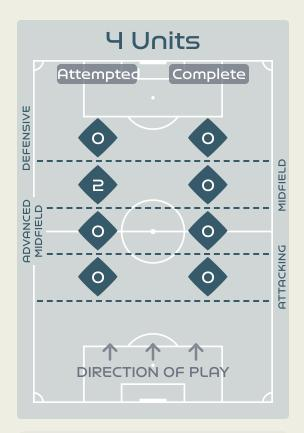






Attempted Line Breaks 61
Inside Shape 39
Outside Shape 22





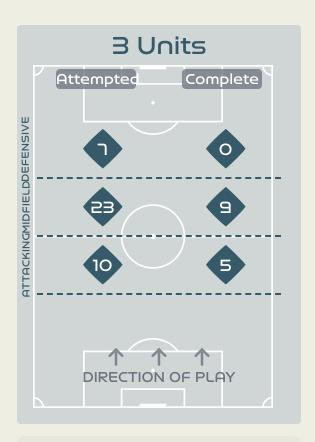
Attempted Line Breaks 2
Inside Shape 1
Outside Shape 1

Attempted Line Breaks

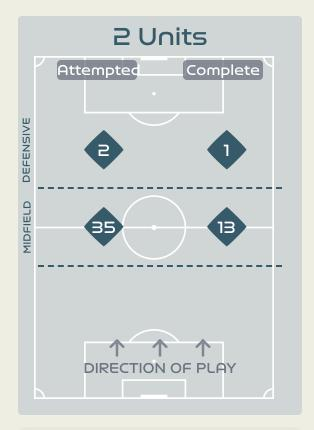












Attempted Line Breaks 37
Inside Shape 34
Outside Shape 3



| | | | | | | 4 Uı | nits | | | 3 Units | | 2 l | Jnits | | Direction | | Di | istribution ⁻ | Гуре |
|----|------------------------|-----------------------------|-----------------------------|-------------------------------|-------------------|-------------------------------|------------------|-------------------|-------------------|------------------|-------------------|------------------|-------------------|---------|-----------|------|------|--------------------------|---------------------|
| # | Player | Line Breaks Attempted | Line Breaks Completed | Line Break Completion % | Attacking Line | Attacking Midfield Line | Midfield Line | Defensive Line | Attacking Line | Midfield Line | Defensive Line | Midfield Line | Defensive Line | Through | Around | Over | Pass | Cross | Ball Progression |
| 16 | PEYRAUD-MAGNIN Pauline | 4 | 1 | 25% | | | 1 | | | 1 | | 2 | | | | 4 | 4 | | |
| 2 | LAKRAR Maelle | 23 | 14 | 60% | | 1 | | | 3 | 8 | 1 | 7 | 3 | 2 | 15 | 6 | 20 | 1 | 2 |
| 3 | RENARD Wendie | 9 | 6 | 66% | | | | | 3 | 4 | | 2 | | 1 | 3 | 5 | 9 | | |
| 6 | TOLETTI Sandie | 20 | 18 | 90% | | | | | 8 | 2 | | 10 | | 8 | 7 | 5 | 19 | 1 | |
| 7 | KARCHAOUI Sakina | 14 | 9 | 64% | | | | | 6 | 4 | 2 | 2 | | 3 | 6 | 5 | 12 | 2 | |
| 8 | GEYORO Grace | 7 | 6 | 85% | | | | | | 2 | | 4 | 1 | | 5 | 2 | 6 | | 1 |
| 9 | LE SOMMER Eugenie | 11 | 5 | 45% | | | | | | 3 | 1 | 4 | 3 | 3 | 3 | 5 | 10 | | 1 |
| 10 | MAJRI Amel | 12 | 8 | 66% | | | | | | 2 | 1 | 7 | 2 | 2 | 3 | 7 | 9 | 3 | |
| 11 | DIANI Kadidiatou | 4 | 3 | 75% | | | | | | | | 3 | 1 | 4 | | | 4 | | |
| 12 | MATEO Clara | 6 | 4 | 66% | | | | | 1 | 2 | 2 | 1 | | 3 | 1 | 2 | 5 | 1 | |
| 20 | CASCARINO Estelle | 17 | 12 | 70% | | | | | 7 | 5 | | 5 | | 4 | 9 | 4 | 17 | | |
| 15 | DALI Kenza | 4 | 2 | 50% | | | | | | 1 | | 1 | 2 | | 1 | 3 | 2 | 2 | |
| 23 | BECHO Vicki | 5 | 4 | 80% | | | | | | 2 | 2 | | 1 | | 3 | 2 | 3 | 1 | 1 |



| | | | | | | 4 U | nits | | | 3 Units | | 21 | Jnits | | Direction | | Di | istribution ⁻ | Туре |
|----|--------------------|-----------------------------|----|-------------------------------|-------------------|-------------------------------|------------------|-------------------|-------------------|------------------|-------------------|------------------|-------------------|---------|-----------|------|------|--------------------------|---------------------|
| # | Player | Line Breaks Attempted | | Line Break Completion % | Attacking Line | Attacking Midfield Line | Midfield Line | Defensive Line | Attacking Line | Midfield Line | Defensive Line | Midfield Line | Defensive Line | Through | Around | Over | Pass | Cross | Ball Progression |
| 13 | SPENCER Rebecca | 20 | 3 | 15% | | | | | 1 | 8 | 2 | 9 | | | | 20 | 20 | | |
| 3 | SAMPSON Vyan | 1 | | | | | | | 1 | | | | | 1 | | | 1 | | |
| 4 | SWABY Chantelle | 3 | 2 | 66% | | | | | | 1 | | 1 | 1 | | | 3 | 3 | | |
| 8 | SPENCE Drew | 5 | 1 | 20% | | | | | | 3 | 1 | 1 | | 3 | | 2 | 5 | | |
| 10 | BROWN Jody | 3 | 2 | 66% | | | | | 1 | | | 2 | | | 1 | 2 | 2 | | 1 |
| 11 | SHAW Khadija | 3 | 1 | 33% | | | | | | 2 | | | 1 | | 1 | 2 | 3 | | |
| 14 | BLACKWOOD Deneisha | 19 | 10 | 52% | | | 1 | | 4 | 4 | 2 | 8 | | 2 | 2 | 15 | 16 | 2 | 1 |
| 17 | SWABY Allyson | 6 | 2 | 33% | | | | | 2 | 1 | 1 | 2 | | | 2 | 4 | 6 | | |
| 19 | WILTSHIRE Tiernny | 12 | 2 | 16% | | | 1 | | 1 | 1 | | 9 | | | 1 | 11 | 12 | | |
| 20 | PRIMUS Atlanta | 4 | 3 | 75% | | | | | | 2 | 1 | 1 | | 3 | | 1 | 4 | | |
| 21 | MATTHEWS Cheyna | 1 | 1 | 100% | | | | | | | | 1 | | | | 1 | 1 | | |
| 2 | WASHINGTON Solai | 1 | 1 | 100% | | | | | | | | 1 | | | 1 | | 1 | | |
| 6 | SOLAUN Havana | 1 | | | | | | | | 1 | | | | | | 1 | 1 | | |

Passing Networks



| # | Passes From ↓ to → | PEYRAUD- MAGNIN Pauline | LAKRAR Maelle | RENARD Wendie | TOLETTI Sandie | KARCHAOUI Sakina | GEYORO Grace | LE SOMMER Eugenie | MAJRI Amel | DIANI Kadidiatou | MATEO Clara | CASCARINO Estelle | DALI Kenza | BECHO Vicki |
|----|------------------------|-------------------------------|------------------|------------------|-------------------|---------------------|-----------------|-------------------------|---------------|---------------------|----------------|----------------------|---------------|----------------|
| 16 | PEYRAUD-MAGNIN Pauline | | 1 | 5 | 0 | 4 | 1 | 0 | 0 | 1 | 1 | 9 | 0 | 0 |
| 2 | LAKRAR Maelle | 1 | | 5 | 1 | 1 | 3 | | 2 | 1 | 8 | | 1 | 7 |
| 3 | RENARD Wendie | 2 | 10 | | 9 | 1 | 7 | 1 | | 1 | 1 | 15 | | |
| 6 | TOLETTI Sandie | 1 | 3 | 2 | | 9 | 8 | 3 | 5 | 4 | | 7 | 2 | 3 |
| 7 | KARCHAOUI Sakina | 4 | 1 | 5 | 8 | | 2 | 10 | 2 | 1 | 2 | 10 | 3 | |
| 8 | GEYORO Grace | | 9 | 3 | 4 | 2 | | 1 | 1 | 1 | 1 | 5 | 2 | 3 |
| 9 | LE SOMMER Eugenie | | 4 | | 2 | 8 | 1 | | 3 | 0 | 2 | 2 | 2 | 1 |
| 10 | MAJRI Amel | | 4 | | 1 | 5 | | 1 | | 2 | 2 | | | |
| 11 | DIANI Kadidiatou | | 3 | 1 | | 3 | | 1 | 1 | | 1 | 0 | 1 | |
| 12 | MATEO Clara | | 4 | 1 | 1 | 1 | 1 | 3 | 1 | 2 | | 0 | | |
| 20 | CASCARINO Estelle | | 3 | 17 | 10 | 18 | 4 | 1 | 2 | 1 | 1 | | 1 | |
| 15 | DALI Kenza | | 1 | 1 | 1 | 5 | 1 | 1 | | | | 2 | | 0 |
| 23 | BECHO Vicki | 1 | 1 | | 1 | | 1 | 1 | | 1 | | | | |

| Top 5 P | layer to Player Pas | ssers |
|----------------------|----------------------|---------------------------|
| Player | Passed To | % of Total Team Passes |
| CASCARINO Estelle | KARCHAOUI Sakina | 4.9% |
| CASCARINO Estelle | RENARD Wendie | 4.6% |
| RENARD Wendie | CASCARINO Estelle | 4.1% |
| RENARD Wendie | LAKRAR Maelle | 2.7% |
| KARCHAOUI Sakina | LE SOMMER Eugenie | 2.7% |

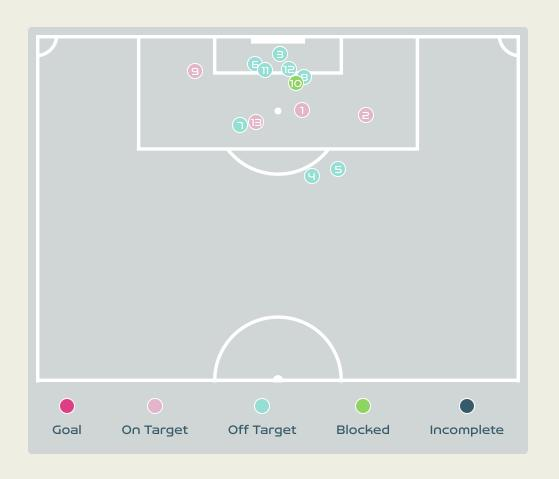
Passing Networks

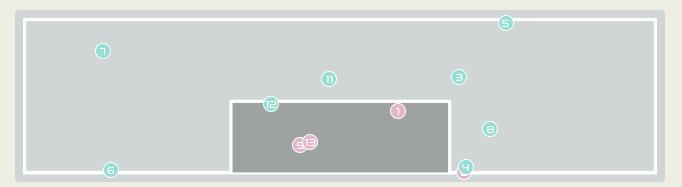


| # | Passes From ↓ to → | SPENCER Rebecca | SAMPSON Vyan | SWABY Chantelle | SPENCE Drew | BROWN Jody | SHAW Khadija | BLACKWOOD Deneisha | SWABY Allyson | WILTSHIRE Tiernny | PRIMUS Atlanta | MATTHEWS Cheyna | WASHINGTON Solai | SOLAUN Havana |
|----|--------------------|--------------------|-----------------|--------------------|----------------|---------------|-----------------|-----------------------|------------------|----------------------|-------------------|--------------------|---------------------|------------------|
| 13 | SPENCER Rebecca | | 1 | 5 | | | 1 | | 1 | | | | | |
| 3 | SAMPSON Vyan | 1 | | 2 | 2 | | | 1 | | 1 | 1 | | | 1 |
| 4 | SWABY Chantelle | 4 | 0 | | | | | 2 | | | | 1 | | |
| 8 | SPENCE Drew | | | 1 | | 1 | | | | 2 | 1 | 2 | | |
| 10 | BROWN Jody | | | | 2 | | 4 | 2 | | | | | 1 | |
| 11 | SHAW Khadija | | | | | 2 | | 0 | | | | | 1 | |
| 14 | BLACKWOOD Deneisha | 1 | 1 | 1 | 2 | 4 | | | 0 | 0 | | | | 1 |
| 17 | SWABY Allyson | 2 | | | | | | 0 | | 1 | | 1 | 1 | |
| 19 | WILTSHIRE Tiernny | 1 | 1 | 1 | 1 | | 1 | | | | | 2 | 1 | |
| 20 | PRIMUS Atlanta | | 1 | | 2 | 1 | 2 | | 1 | 1 | | 0 | | |
| 21 | MATTHEWS Cheyna | 1 | 1 | | | 1 | | 1 | | 1 | | | | |
| 2 | WASHINGTON Solai | 1 | | | | | 1 | | | 1 | | 0 | | |
| 6 | SOLAUN Havana | | | | | | | | | | | 0 | 0 | |

| Top 5 Pla | yer to Player Pa | ssers |
|-----------------------|--------------------|---------------------------|
| Player | Passed To | % of Total Team Passes |
| SPENCER Rebecca | SWABY Chantelle | 6.1% |
| SWABY Chantelle | SPENCER Rebecca | 4.9% |
| BROWN Jody | SHAW Khadija | 4.9% |
| BLACKWOOD Deneisha | BROWN Jody | 4.9% |
| SAMPSON Vyan | SPENCE Drew | 2.4% |







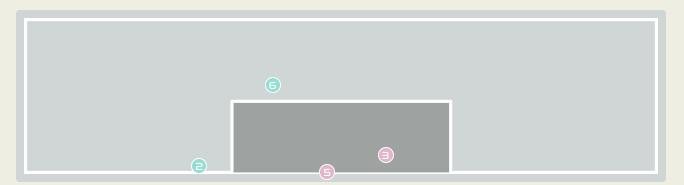
| Key | Outcome | Shots |
|-----|------------|-------|
| | Goals | 0 |
| | On Target | 4 |
| | Off Target | 8 |
| • | Blocked | 1 |
| • | Incomplete | 0 |



| Time | Player | Outcome | Body Part | Delivery Type |
|------|---------------------|--|------------|---------------|
| 27 | 9 LE SOMMER Eugenie | On Target - Saved | Head | Freekick |
| 35 | 11 DIANI Kadidiatou | On Target - Saved | Right Foot | Pass |
| 35 | 3 RENARD Wendie | Off Target | Head | Corner |
| 49 | 11 DIANI Kadidiatou | Deflected Off Target - Defensive Event | Right Foot | Pass |
| 50 | 12 MATEO Clara | Off Target | Right Foot | Loose Ball |
| 53 | 11 DIANI Kadidiatou | Off Target | Head | Cross |
| 57 | 6 TOLETTI Sandie | Off Target | Left Foot | Loose Ball |
| 66 | 11 DIANI Kadidiatou | Off Target | Head | Cross |
| 75 | 9 LE SOMMER Eugenie | On Target - Saved | Left Foot | Pass |
| 81 | 3 RENARD Wendie | Incomplete - Blocked | Head | Cross |
| 87 | 2 LAKRAR Maelle | Off Target | Upper Body | Corner |
| 89 | 11 DIANI Kadidiatou | Off Target | Head | Cross |
| 93 | 15 DALI Kenza | On Target - Saved | Right Foot | Loose Ball |







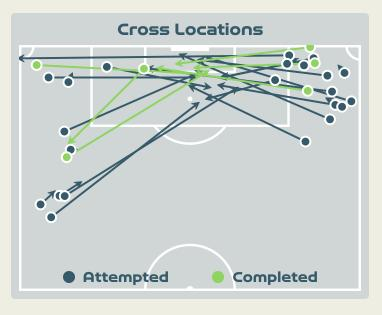
| Key | Outcome | Shots |
|-----|------------|-------|
| • | Goals | 0 |
| | On Target | 2 |
| | Off Target | 2 |
| | Blocked | 2 |
| • | Incomplete | 0 |

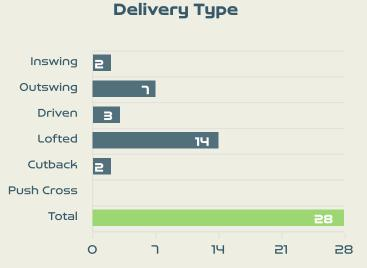


| Time | Player | Outcome | Body Part | Delivery Type |
|------|-----------------------|----------------------|------------|---------------|
| 19 | 20 PRIMUS Atlanta | Incomplete - Blocked | Right Foot | Pass |
| 40 | 11 SHAW Khadija | Off Target | Right Foot | Freekick |
| 64 | 21 MATTHEWS Cheyna | On Target - Saved | Head | Cross |
| 70 | 11 SHAW Khadija | Incomplete - Blocked | Right Foot | Loose Ball |
| 74 | 14 BLACKWOOD Deneisha | On Target - Saved | Left Foot | Pass |
| 85 | 11 SHAW Khadija | Off Target | Left Foot | Loose Ball |

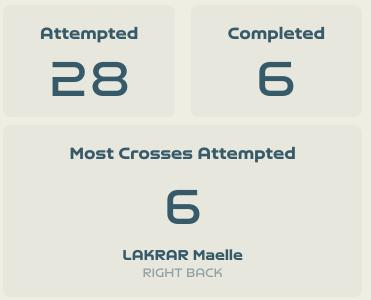
Crosses (Open Play)





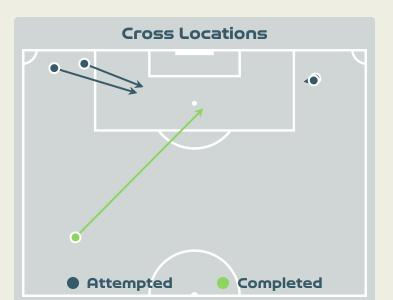


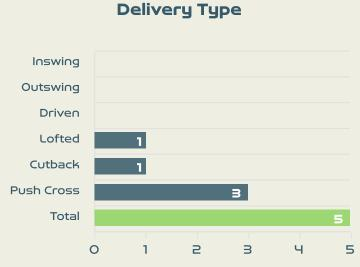




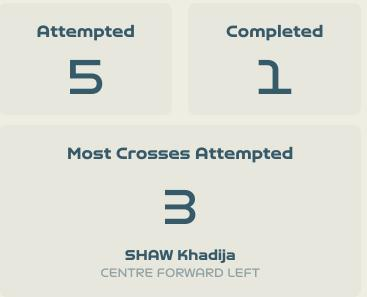
| # | Player | Inswing | Outswing | Driven | Lofted | Cutback | Push Cross | Total Attempted |
|----|------------------------|---------|----------|--------|--------|---------|---------------|--------------------|
| 16 | PEYRAUD-MAGNIN Pauline | | | | | | | 0 |
| 2 | LAKRAR Maelle | | | 2 | 3 | 1 | | 6 |
| 3 | RENARD Wendie | | | | | | | 0 |
| 6 | TOLETTI Sandie | 1 | | | | | | 1 |
| 7 | KARCHAOUI Sakina | | 1 | | 5 | | | 6 |
| 8 | GEYORO Grace | | 2 | | | | | 2 |
| 9 | LE SOMMER Eugenie | | | | 1 | | | 1 |
| 10 | MAJRI Amel | | | | 1 | | | 1 |
| 11 | DIANI Kadidiatou | 1 | | | 1 | | | 2 |
| 12 | MATEO Clara | | | | | 1 | | 1 |
| 20 | CASCARINO Estelle | | | | | | | 0 |
| 15 | DALI Kenza | | 1 | 1 | 2 | | | 4 |
| 23 | BECHO Vicki | | 3 | | 1 | | | 4 |

Crosses (Open Play)











| # | Player | Inswing | Outswing | Driven | Lofted | Cutback | Push Cross | Total Attempted |
|----|--------------------|---------|----------|--------|--------|---------|---------------|--------------------|
| 13 | SPENCER Rebecca | 0 | 0 | 0 | 0 | 0 | 0 | 0 |
| 3 | SAMPSON Vyan | | | | | | | |
| 4 | SWABY Chantelle | | | | | | | |
| 8 | SPENCE Drew | | | | | | | |
| 10 | BROWN Jody | | | | | | | |
| 11 | SHAW Khadija | | | | | 1 | 2 | 3 |
| 14 | BLACKWOOD Deneisha | | | | 1 | | | 1 |
| 17 | SWABY Allyson | | | | | | | |
| 19 | WILTSHIRE Tiernny | | | | | | | |
| 20 | PRIMUS Atlanta | | | | | | | |
| 21 | MATTHEWS Cheyna | | | | | | | |
| 2 | WASHINGTON Solai | | | | | | 1 | 1 |
| 6 | SOLAUN Havana | | | | | | | |

Offering to Receive

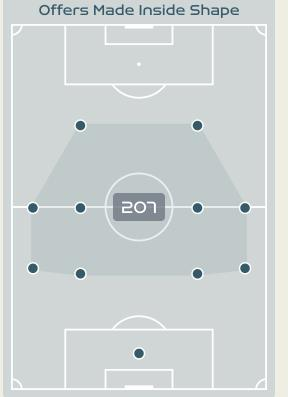


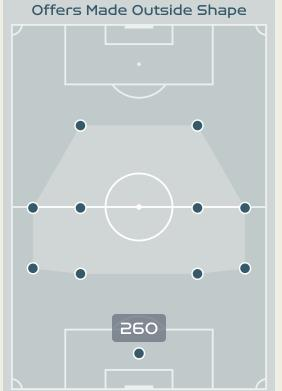












| # | Player | Offers Made | Offers Received | % Made & Received |
|----|---------------------------|----------------|--------------------|----------------------|
| 16 | PEYRAUD-MAGNIN Pauline | 8 | 3 | 37.5% |
| 2 | LAKRAR Maelle | 43 | 19 | 44.2% |
| 3 | RENARD Wendie | 14 | 8 | 57.1% |
| 6 | TOLETTI Sandie | 35 | 16 | 45.7% |
| 7 | KARCHAOUI Sakina | 73 | 38 | 52.1% |
| 8 | GEYORO Grace | 54 | 15 | 27.8% |
| 9 | LE SOMMER Eugenie | 76 | 27 | 35.5% |
| 10 | MAJRI Amel | 45 | 14 | 31.1% |
| 11 | DIANI Kadidiatou | 36 | 8 | 22.2% |
| 12 | MATEO Clara | 21 | 6 | 28.6% |
| 20 | CASCARINO Estelle | 18 | 9 | 50% |
| 15 | DALI Kenza | 34 | 9 | 26.5% |
| 23 | BECHO Vicki | 10 | 6 | 60% |



190

Offers Made in Middle Third

Offering to Receive



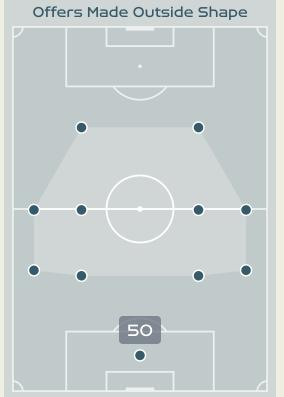












| # | Player | Offers Made | Offers Received | % Made & Received |
|----|--------------------|----------------|--------------------|----------------------|
| 13 | SPENCER Rebecca | 4 | 4 | 100% |
| 3 | SAMPSON Vyan | 6 | 1 | 16.7% |
| 4 | SWABY Chantelle | 3 | 0 | 0% |
| 8 | SPENCE Drew | 10 | 2 | 20% |
| 10 | BROWN Jody | 13 | 3 | 23.1% |
| 11 | SHAW Khadija | 13 | 3 | 23.1% |
| 14 | BLACKWOOD Deneisha | 3 | 1 | 33.3% |
| 17 | SWABY Allyson | 11 | 1 | 9.1% |
| 19 | WILTSHIRE Tiernny | 16 | 6 | 37.5% |
| 20 | PRIMUS Atlanta | 12 | 2 | 16.7% |
| 21 | MATTHEWS Cheyna | 9 | 1 | 11.1% |
| 2 | WASHINGTON Solai | 3 | 2 | 66.7% |
| 6 | SOLAUN Havana | 3 | 0 | 0% |

| 23 |
|--------------------------------|
| Offers Made in Defensive Third |

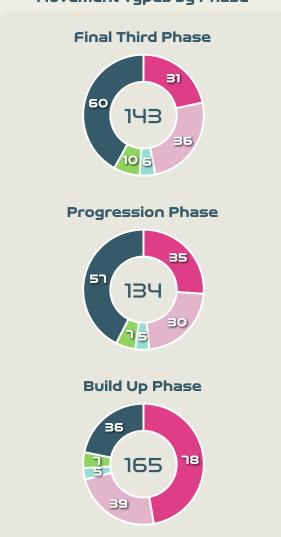
Offers Made in Middle Third

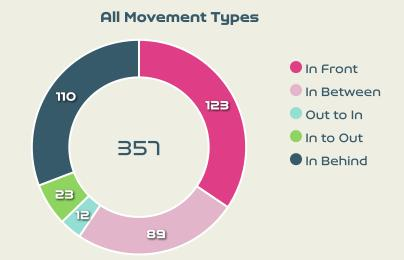


Movement to Receive



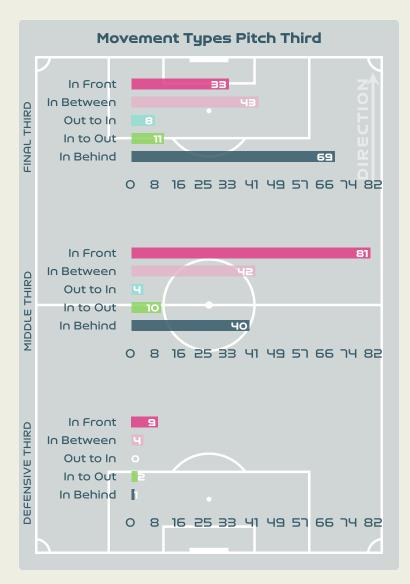
Movement Types by Phase





Top Ranked Players

| Туре | Player | Movements |
|------------|---------------------|-----------|
| In Front | 7 KARCHAOUI Sakina | 28 |
| In Between | 9 LE SOMMER Eugenie | 19 |
| Out to In | 10 MAJRI Amel | 4 |
| In to Out | 9 LE SOMMER Eugenie | 9 |
| In Behind | 9 LE SOMMER Eugenie | 28 |



Movement to Receive



Movement Types by Phase

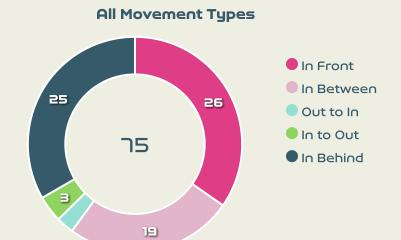


Progression Phase



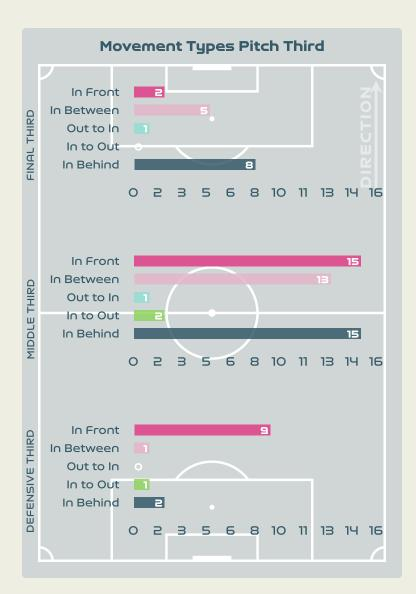
Build Up Phase





Top Ranked Players

| Туре | Player | Movements |
|------------|----------------------|-----------|
| In Front | 19 WILTSHIRE Tiernny | 8 |
| In Between | 11 SHAW Khadija | 5 |
| Out to In | 11 SHAW Khadija | 1 |
| In to Out | 20 PRIMUS Atlanta | 2 |
| In Behind | 10 BROWN Jody | 9 |





OUT OF POSSESSION



. 🐞 🔸

Defensive Actions
















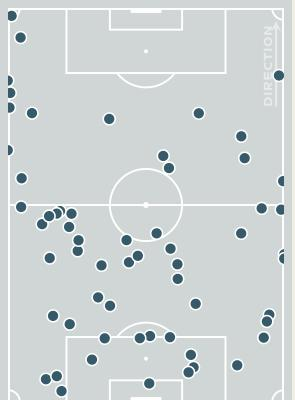


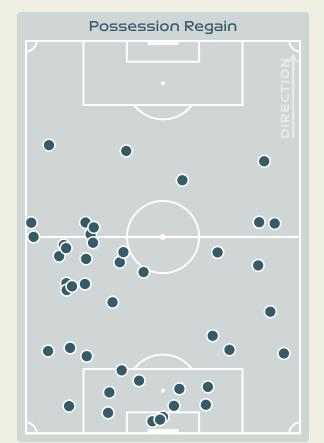




BECHO Vicki







Possession Contests



Most Possession Regains



KARCHAOUI Sakina

LEFT BACK

Defensive Actions







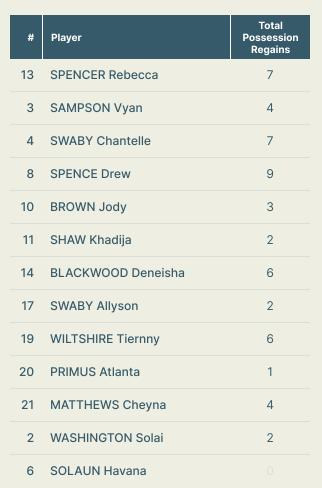





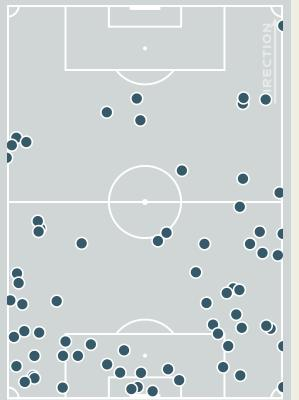


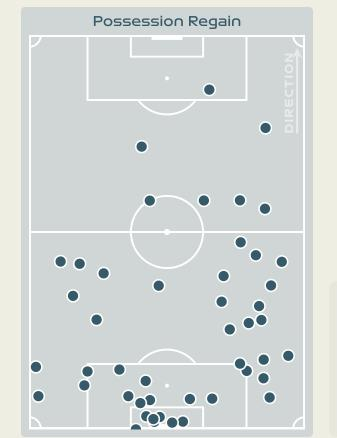












Possession Contests



Most Possession Regains

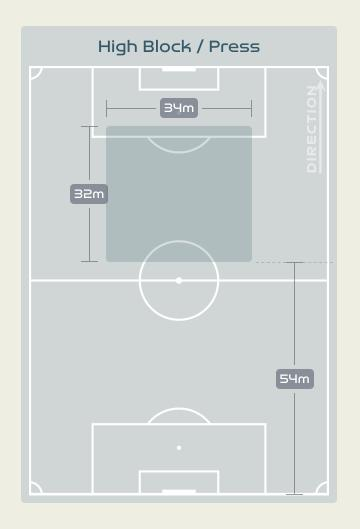


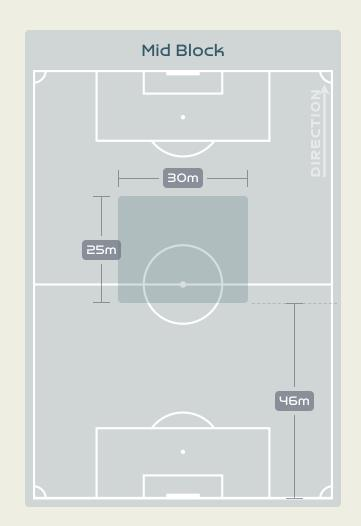
SPENCE Drew

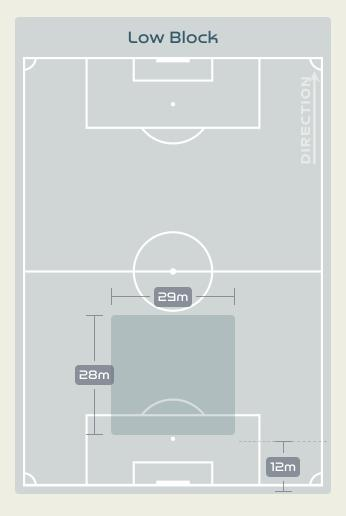
RIGHT CENTRE MIDFIELD

Defensive Line Height & Team Length



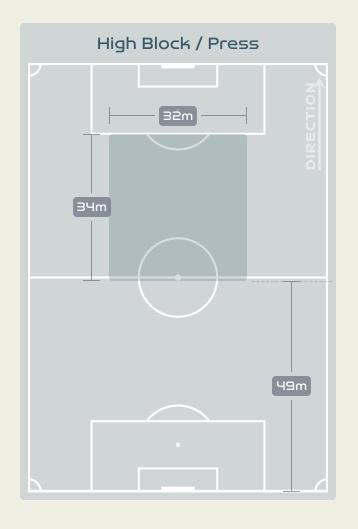


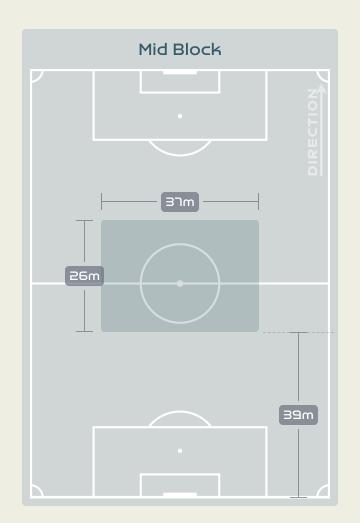


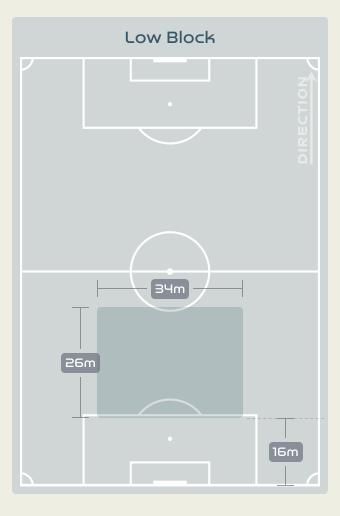


Defensive Line Height & Team Length





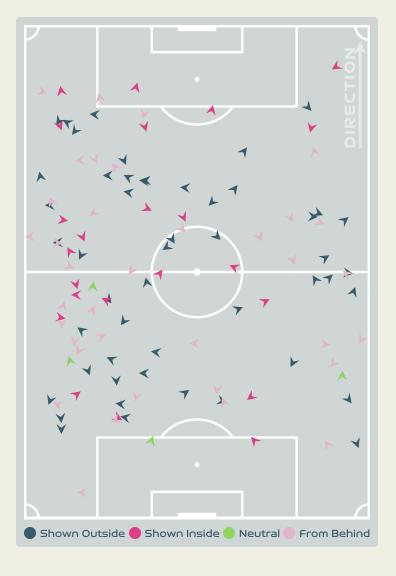




Defensive Pressure







| 113 | Total Pressures | 264 |
|----------------|----------------------------|-------|
| 44 | Direct Pressures | 65 |
| 1.58s (| Avg Pressure Duration | 1.54s |
| 60 | Forced Turnovers | ור |
| 6.58s | Ball Recovery Time | 10.6s |
| 36 | Pushing on into Pressing | 101 |
| 73 | Pushing on | 204 |
| 23 | Pressing Direction Inside | 25 |
| 50 | Pressing Direction Outside | 155 |

Most Direct
Pressures

11

CASCARINO Estelle
LEFT CENTRE BACK

Most Direct
Pressures

BROWN Jody
LEFT MIDFIELD





GOALKEEPING

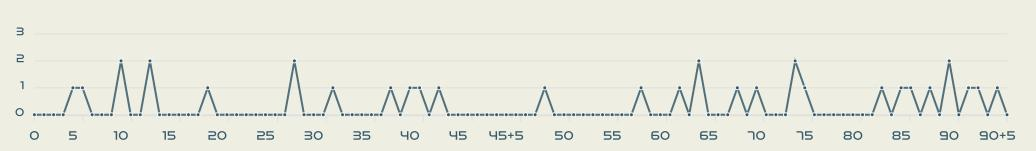


• • • • • • • • • • • • • • •

Goalkeeping Involvement



France GK Involvement Timeline







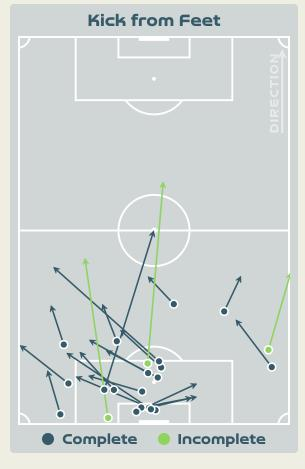
Jamaica GK Involvement Timeline



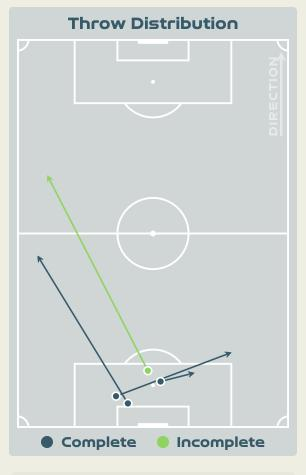


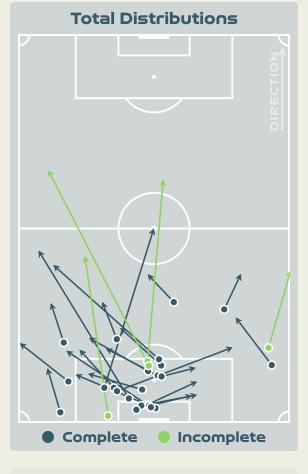
Goalkeeping Distribution













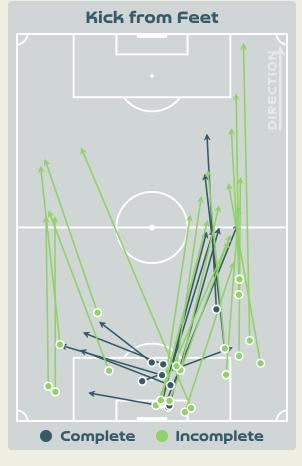


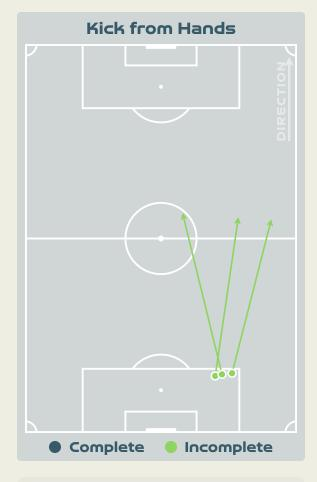


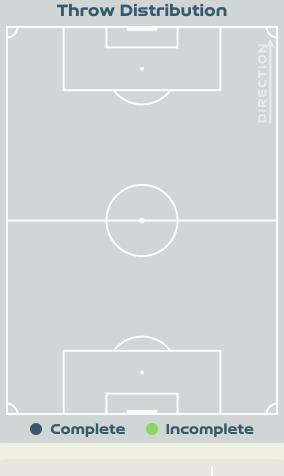


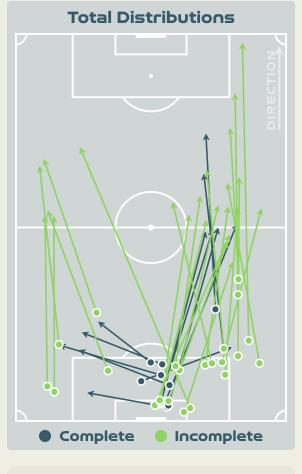
Goalkeeping Distribution

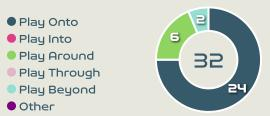













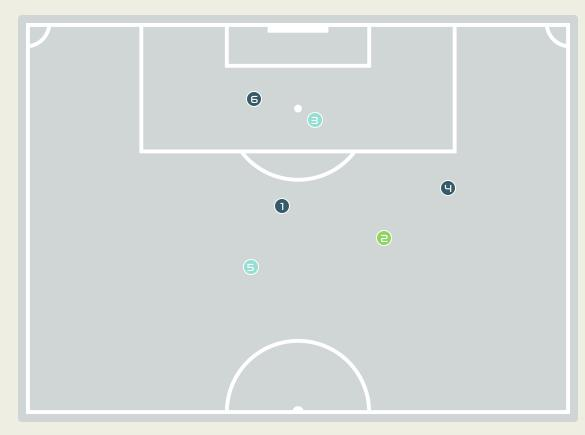


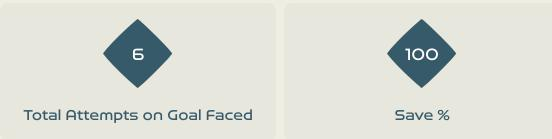


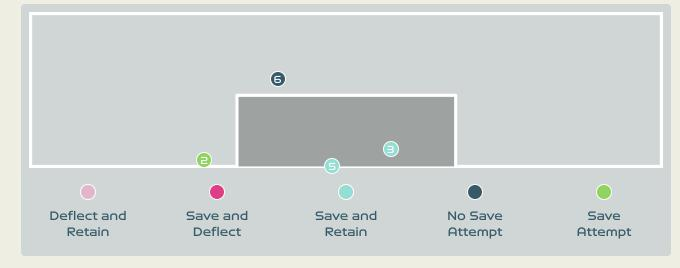


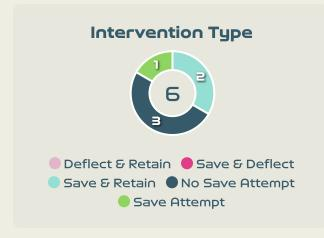
Goal Prevention









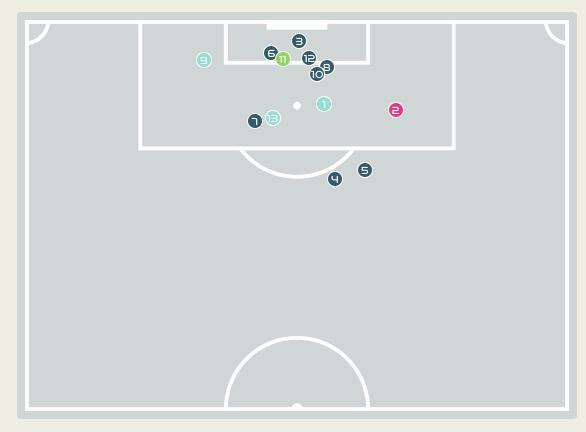




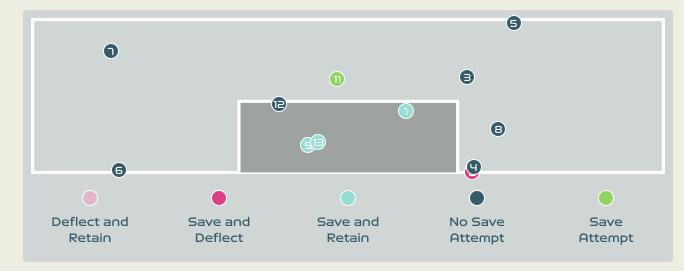
| Total Attempts on Goal | Total Goal | Save & | Deflect & | Save & | Save | No Save |
|------------------------|---------------|--------|-----------|---------|---------|---------|
| Faced | Interventions | Retain | Retain | Deflect | Attempt | Attempt |
| 6 | 2 | 2 | 0 | 0 | 1 | 3 |

Goal Prevention

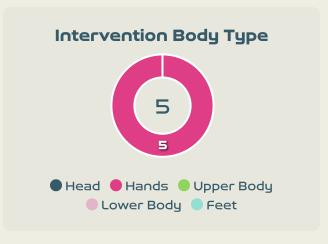











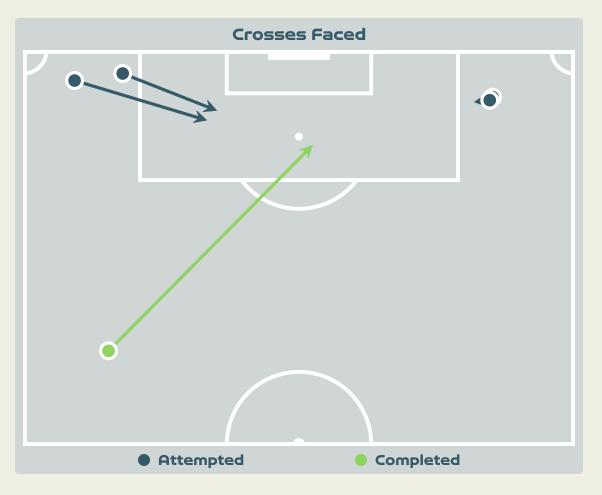


| Total Attempts on Goal | Total Goal | Save & | Deflect & | Save & | Save | No Save |
|------------------------|---------------|--------|-----------|---------|---------|---------|
| Faced | Interventions | Retain | Retain | Deflect | Attempt | Attempt |
| 13 | 4 | 3 | 0 | 1 | 1 | 8 |

Aerial Control








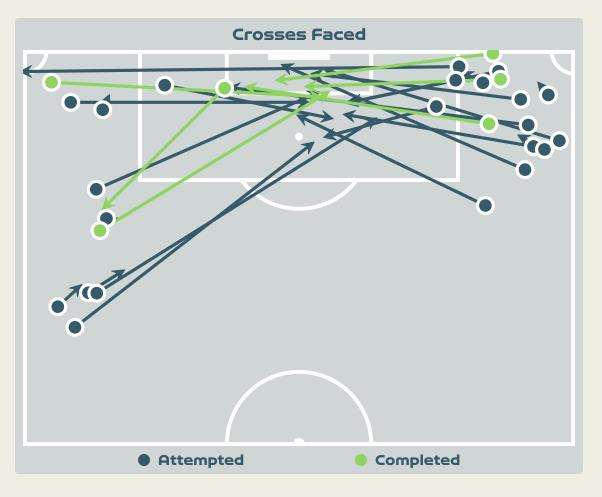
Delivery Types Faced

| Total | In Swing | Out Swing | Driven | Lofted | Cutback | Push |
|-------|----------|-----------|--------|--------|---------|------|
| 8 | 1 | | | 3 | 1 | 3 |

Aerial Control







Delivery Types Faced

| Total | In Swing | Out Swing | Driven | Lofted | Cutback | Push |
|-------|----------|-----------|--------|--------|---------|------|
| 42 | 3 | 9 | 7 | 21 | 2 | |



SET PLAYS



Set Plays - Corners













| Corners – First Contact |
|-------------------------|
| COR CO |
| |
| France |

| Delivery Type | From Left Side | From Right Side | Total | |
|----------------------|-------------------|--------------------|-------|--|
| Direct to Area | 4 | 7 | 11 | |
| Short | 1 | | 1 | |
| Edge of Penalty Area | | | | |

| Delivery Style | Total |
|----------------|-------|
| Inswing | |
| Outswing | 2 |
| Driven | 3 |

| Free Kicks | | | | | |
|---------------------|-------|--|--|--|--|
| Туре | Total | | | | |
| Direct | 10 | | | | |
| Direct (on target) | | | | | |
| Direct (off target) | | | | | |
| Indirect | | | | | |

First Contacts on France Crosses





| Top 5 Player First Contacts | | | | | | | |
|-----------------------------|---------|-------|--|--|--|--|--|
| Player | Team | Total | | | | | |
| RENARD Wendie | France | 3 | | | | | |
| SHAW Khadija | Jamaica | 3 | | | | | |
| SWABY Chantelle | Jamaica | 2 | | | | | |
| LAKRAR Maelle | France | 1 | | | | | |
| SPENCE Drew | Jamaica | 1 | | | | | |

Set Plays - Corners



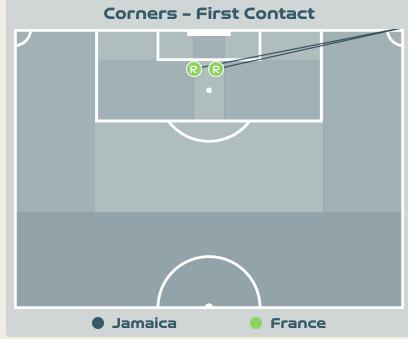












| Delivery Type | From Left Side | From Right Side | Total |
|----------------------|-------------------|--------------------|-------|
| Direct to Area | | 2 | 2 |
| Short | | | |
| Edge of Penalty Area | | | |

| Delivery Style | Total |
|----------------|-------|
| Inswing | 1 |
| Outswing | |
| Driven | |

| Free Kicks | | | | | |
|---------------------|-------|--|--|--|--|
| Туре | Total | | | | |
| Direct | 14 | | | | |
| Direct (on target) | | | | | |
| Direct (off target) | 1 | | | | |
| Indirect | 4 | | | | |

First Contacts on Jamaica Crosses





| Top 5 Player First Contacts | | | | | | |
|-----------------------------|--------|-------|--|--|--|--|
| Player | Team | Total | | | | |
| RENARD Wendie | France | 1 | | | | |
| DIANI Kadidiatou | France | 1 | | | | |



INDIVIDUAL DATA IN POSSESSION



In Possession - Distributions



| # | Player | Passes Attempted | Passes Completed | Pass Completion % | Switches of Play | Crosses Attempted | Crosses Completed | Line Breaks Attempted | Line Breaks Completed | Line Break Completion % | Ball Progressions | Take Ons | Step Ins | Attempts at Goal | Goals |
|----|------------------------|---------------------|---------------------|-------------------------|---------------------|----------------------|----------------------|--------------------------|--------------------------|-------------------------------|----------------------|----------|----------|---------------------|-------|
| 16 | PEYRAUD-MAGNIN Pauline | 26 | 22 | 85% | 0 | 0 | 0 | 4 | 1 | 25% | 0 | 0 | 0 | 0 | 0 |
| 2 | LAKRAR Maelle | 61 | 48 | 79% | | 6 | 1 | 23 | 14 | 60% | 3 | 2 | 1 | 1 | |
| 3 | RENARD Wendie | 54 | 48 | 89% | 2 | | | 9 | 6 | 66% | 2 | 1 | 1 | 2 | |
| 6 | TOLETTI Sandie | 51 | 48 | 94% | 1 | 1 | | 20 | 18 | 90% | 1 | | 1 | 1 | |
| 7 | KARCHAOUI Sakina | 66 | 56 | 85% | | 6 | 1 | 14 | 9 | 64% | 2 | 1 | 1 | | |
| 8 | GEYORO Grace | 37 | 33 | 89% | | 2 | | 7 | 6 | 85% | 1 | | 1 | | |
| 9 | LE SOMMER Eugenie | 38 | 25 | 66% | | 1 | 1 | 11 | 5 | 45% | 2 | | 2 | 2 | |
| 10 | MAJRI Amel | 19 | 15 | 79% | | 8 | 2 | 12 | 8 | 66% | 1 | 1 | | | |
| 11 | DIANI Kadidiatou | 14 | 12 | 86% | 1 | 2 | 1 | 4 | 3 | 75% | 2 | 2 | | 5 | |
| 12 | MATEO Clara | 20 | 14 | 70% | | 5 | 1 | 6 | 4 | 66% | | | | 1 | |
| 20 | CASCARINO Estelle | 67 | 58 | 87% | 1 | | | 17 | 12 | 70% | 1 | | 1 | | |
| 15 | DALI Kenza | 19 | 14 | 74% | | 7 | 2 | 4 | 2 | 50% | | | | 1 | |
| 23 | BECHO Vicki | 8 | 6 | 75% | | 4 | 1 | 5 | 4 | 80% | 1 | | 1 | | |

In Possession - Offers & Receptions



| | | Offer movement types | | | | | | |
|---------------------------|--------------|----------------------|------------|-----------|-----------|-----------|-------------|-----------------|
| # Player | Total Offers | In Front | In Between | Out to In | In to Out | In Behind | No Movement | Offers Received |
| 16 PEYRAUD-MAGNIN Pauline | 8 | | | | | | 8 | 3 |
| 2 LAKRAR Maelle | 43 | 8 | | 2 | 1 | 20 | 12 | 19 |
| 3 RENARD Wendie | 14 | 2 | 1 | | | | 11 | 8 |
| 6 TOLETTI Sandie | 35 | 22 | 7 | | 1 | 3 | 2 | 16 |
| 7 KARCHAOUI Sakina | 73 | 28 | 3 | | | 9 | 33 | 38 |
| 8 GEYORO Grace | 54 | 26 | 13 | 1 | 3 | 6 | 5 | 15 |
| 9 LE SOMMER Eugenie | 76 | 12 | 19 | 2 | 9 | 28 | 6 | 27 |
| 10 MAJRI Amel | 45 | 3 | 19 | 4 | 5 | 8 | 6 | 14 |
| 11 DIANI Kadidiatou | 36 | 2 | 15 | 1 | 2 | 14 | 2 | 8 |
| 12 MATEO Clara | 21 | 5 | 1 | 1 | 1 | 8 | 5 | 6 |
| 20 CASCARINO Estelle | 18 | 4 | | | | | 14 | 9 |
| 15 DALI Kenza | 34 | 9 | 11 | 1 | 1 | 7 | 5 | 9 |
| 23 BECHO Vicki | 10 | 2 | | | | 7 | 1 | 6 |

In Possession – Distributions



| # | Player | Passes Attempted | Passes Completed | Pass Completion % | Switches of Play | Crosses Attempted | Crosses Completed | Line Breaks Attempted | Line Breaks Completed | Line Break Completion % | Ball Progressions | Take Ons | Step Ins | Attempts at Goal | Goals |
|----|--------------------|---------------------|---------------------|-------------------------|---------------------|----------------------|----------------------|--------------------------|--------------------------|-------------------------------|----------------------|----------|----------|---------------------|-------|
| 13 | SPENCER Rebecca | 35 | 12 | 34% | | | | 20 | 3 | 15% | | | | | |
| 3 | SAMPSON Vyan | 12 | 10 | 83% | | | | 1 | | | | | | | |
| 4 | SWABY Chantelle | 13 | 9 | 69% | | | | 3 | 2 | 66% | | | | | |
| 8 | SPENCE Drew | 15 | 7 | 47% | | | | 5 | 1 | 20% | | | | | |
| 10 | BROWN Jody | 13 | 9 | 69% | | | | 3 | 2 | 66% | 4 | 3 | 1 | | |
| 11 | SHAW Khadija | 7 | 3 | 43% | 1 | 3 | | 3 | 1 | 33% | 6 | 5 | 1 | 3 | |
| 14 | BLACKWOOD Deneisha | 26 | 15 | 58% | | 4 | 1 | 19 | 10 | 52% | 2 | 1 | 1 | 1 | |
| 17 | SWABY Allyson | 10 | 5 | 50% | | | | 6 | 2 | 33% | | | | | |
| 19 | WILTSHIRE Tiernny | 32 | 12 | 38% | | | | 12 | 2 | 16% | | | | | |
| 20 | PRIMUS Atlanta | 10 | 8 | 80% | | | | 4 | 3 | 75% | | | | 1 | |
| 21 | MATTHEWS Cheyna | 9 | 5 | 56% | | | | 1 | 1 | 100% | 3 | 1 | 2 | 1 | |
| 2 | WASHINGTON Solai | 4 | 3 | 75% | | 1 | | 1 | 1 | 100% | 1 | 1 | | | |
| 6 | SOLAUN Havana | 3 | | | | | | 1 | | | | | | | |

In Possession - Offers & Receptions



| | | | Offer movement types | | | | | | | |
|----------|-----------------|--------------|----------------------|------------|-----------|-----------|-----------|-------------|-----------------|--|
| # Player | er | Total Offers | In Front | In Between | Out to In | In to Out | In Behind | No Movement | Offers Received | |
| 13 SPEN | NCER Rebecca | 4 | | | | | | 4 | 4 | |
| 3 SAMI | IPSON Vyan | 6 | 4 | 2 | | | | | 1 | |
| 4 SWA | BY Chantelle | 3 | | | | | | 3 | | |
| 8 SPEN | NCE Drew | 10 | 5 | 3 | | | 2 | | 2 | |
| 10 BROV | WN Jody | 13 | | 2 | | | 9 | 2 | 3 | |
| 11 SHAV | W Khadija | 13 | 2 | 5 | 1 | | 5 | | 3 | |
| 14 BLAC | CKWOOD Deneisha | 3 | 1 | | | | | 2 | 1 | |
| 17 SWA | BY Allyson | 11 | | | | | 1 | 10 | 1 | |
| 19 WILT | SHIRE Tiernny | 16 | 8 | 1 | | | | 7 | 6 | |
| 20 PRIM | /IUS Atlanta | 12 | 3 | 5 | 1 | 2 | 1 | | 2 | |
| 21 MAT | THEWS Cheyna | 9 | 1 | | | 1 | 5 | 2 | 1 | |
| 2 WASI | SHINGTON Solai | 3 | 1 | | | | 1 | 1 | 2 | |
| 6 SOLA | AUN Havana | 3 | 1 | 1 | | | 1 | | | |



INDIVIDUAL DATA OUT OF POSSESSION



Out of Possession



| # | Player | Tackles Made / Won | Blocks | Interceptions | Pressing Direct | Pressing Indirect | Duels Won - Aerial | Duels Won - Physical | Possession Contests won | Clearances | Loose Ball Receptions | Pushing On | Pushing On into Pressing | Possession Regains | Possession Interrupted |
|----|------------------------|-----------------------|--------|---------------|--------------------|----------------------|-----------------------|-------------------------|-------------------------------|------------|--------------------------|------------|--------------------------|-----------------------|---------------------------|
| 16 | PEYRAUD-MAGNIN Pauline | 0 / 0 | 0 | 0 | 0 | 0 | 0 | 0 | 0 | 0 | 6 | 0 | 0 | 4 | 0 |
| 2 | LAKRAR Maelle | 3 / 1 | 2 | | 6 | 5 | 2 | | 2 | 2 | 5 | 5 | 1 | 2 | 1 |
| 3 | RENARD Wendie | | 1 | 2 | 1 | | 6 | | 6 | 11 | 8 | 1 | | 6 | 9 |
| 6 | TOLETTI Sandie | 9 / 5 | 1 | | 7 | 5 | 8 | | 8 | 1 | 8 | 2 | 1 | 7 | 4 |
| 7 | KARCHAOUI Sakina | 6 / 2 | 3 | 1 | 4 | 6 | 3 | | 4 | 4 | 13 | 10 | 4 | 9 | 1 |
| 8 | GEYORO Grace | 4 / 1 | 1 | 1 | 6 | 7 | | | 1 | | 8 | 7 | 4 | 5 | 3 |
| 9 | LE SOMMER Eugenie | | 4 | 1 | 1 | 17 | 2 | | 3 | 2 | 6 | 15 | 9 | 1 | 3 |
| 10 | MAJRI Amel | | 1 | | 1 | 8 | | | 1 | 2 | 5 | 12 | 5 | 1 | 2 |
| 11 | DIANI Kadidiatou | 1/0 | 3 | | 3 | 12 | 4 | | 5 | | 2 | 7 | 4 | 3 | 1 |
| 12 | MATEO Clara | 2 / 0 | 2 | | 2 | 4 | 3 | | 4 | 5 | 4 | 4 | 2 | 3 | 6 |
| 20 | CASCARINO Estelle | 3 / 1 | 2 | | 11 | 2 | | | | 10 | 15 | 9 | 6 | 6 | 6 |
| 15 | DALI Kenza | 1/0 | | 1 | | 3 | | | 1 | | 5 | 1 | | 1 | |
| 23 | BECHO Vicki | 2 / 1 | | | 2 | | | | | 1 | 1 | | | 1 | 2 |

Out of Possession



| # | Player | Tackles Made / Won | Blocks | Interceptions | Pressing Direct | Pressing Indirect | Duels Won - Aerial | Duels Won - Physical | Possession Contests won | Clearances | Loose Ball Receptions | Pushing On | Pushing On into Pressing | Possession Regains | Possession Interrupted |
|----|--------------------|-----------------------|--------|---------------|--------------------|----------------------|-----------------------|-------------------------|-------------------------------|------------|--------------------------|------------|--------------------------|-----------------------|---------------------------|
| 13 | SPENCER Rebecca | 0 / 0 | 0 | 0 | 0 | 0 | 0 | 0 | 0 | 0 | 1 | 0 | 0 | 7 | 0 |
| 3 | SAMPSON Vyan | 1 / 1 | 3 | | 7 | 24 | 1 | | 1 | 5 | 4 | 18 | 11 | 4 | 4 |
| 4 | SWABY Chantelle | 1 / 1 | 5 | 1 | | 4 | | | | 13 | 1 | 6 | | 7 | 10 |
| 8 | SPENCE Drew | 9 / 2 | 5 | | 8 | 34 | 3 | | 3 | 8 | 5 | 39 | 21 | 9 | 10 |
| 10 | BROWN Jody | 6 / 1 | 4 | 1 | 9 | 21 | 1 | | 2 | 3 | 5 | 32 | 19 | 3 | 3 |
| 11 | SHAW Khadija | 4 / 1 | 4 | | 6 | 25 | 3 | | 4 | 3 | 9 | 26 | 14 | 2 | 5 |
| 14 | BLACKWOOD Deneisha | 4 / 1 | 2 | 2 | 8 | 4 | 3 | 1 | 4 | 13 | 6 | 11 | 3 | 6 | 9 |
| 17 | SWABY Allyson | | 1 | 1 | 4 | 3 | 1 | | 1 | 5 | 5 | 9 | 5 | 2 | 2 |
| 19 | WILTSHIRE Tiernny | 3 / 1 | 3 | 4 | 8 | 16 | 1 | | 1 | 5 | 4 | 31 | 10 | 6 | 5 |
| 20 | PRIMUS Atlanta | | 1 | | 5 | 22 | 2 | | 4 | 4 | 9 | 10 | 6 | 1 | 3 |
| 21 | MATTHEWS Cheyna | 2 / 1 | 3 | | 6 | 19 | 2 | | 4 | 1 | 6 | 8 | 2 | 4 | 3 |
| 2 | WASHINGTON Solai | 3 / 1 | 1 | | 4 | 19 | | 1 | 1 | | 2 | 10 | 8 | 2 | |
| 6 | SOLAUN Havana | | 2 | | | 8 | | | | 1 | 2 | 4 | 2 | | 3 |



INDIVIDUAL DATA PHYSICAL



Physical Data



| # | Player | Total Distance (m) | Zone 1: 0-7 km/h (m) | Zone 2: 7-13km/h (m) | Zone 3: 13-19km/h (m) | Zone 4: 19-23km/h (m) | Zone 5: 23+ km/h (m) | High Speed Runs (Zone 4) | Sprints (Zone 5) | Top Speed (km/h) |
|----|------------------------|-----------------------|-------------------------|-------------------------|--------------------------|--------------------------|-------------------------|-----------------------------|---------------------|---------------------|
| 16 | PEYRAUD-MAGNIN Pauline | 5004.7 | 3801.1 | 833.8 | 340.8 | 29.0 | | 34.0 | 3.0 | 22.6 |
| 2 | LAKRAR Maelle | 10308.2 | 3190.4 | 3846.0 | 2572.9 | 568.0 | 130.9 | 218.0 | 40.0 | 29.4 |
| 3 | RENARD Wendie | 8680.1 | 3413.9 | 3037.2 | 1897.5 | 286.4 | 46.9 | 149.0 | 29.0 | 28.5 |
| 6 | TOLETTI Sandie | 9660.9 | 3388.1 | 3363.0 | 2451.9 | 372.9 | 85.0 | 174.0 | 29.0 | 27.2 |
| 7 | KARCHAOUI Sakina | 9114.6 | 3645.8 | 2962.2 | 1780.1 | 443.9 | 282.6 | 156.0 | 45.0 | 28.4 |
| 8 | GEYORO Grace | 9603.4 | 3390.0 | 3374.6 | 2316.3 | 320.8 | 201.7 | 179.0 | 35.0 | 27.6 |
| 9 | LE SOMMER Eugenie | 10343.5 | 3445.4 | 3840.5 | 2448.3 | 474.8 | 134.5 | 190.0 | 41.0 | 27.6 |
| 10 | MAJRI Amel | 6960.6 | 2674.3 | 2138.3 | 1502.8 | 431.6 | 214.4 | 116.0 | 34.0 | 29.6 |
| 11 | DIANI Kadidiatou | 8826.2 | 3484.6 | 3237.5 | 1497.8 | 363.6 | 242.7 | 143.0 | 37.0 | 29.6 |
| 12 | MATEO Clara | 7054.3 | 2308.9 | 2638.3 | 1520.2 | 393.6 | 193.3 | 117.0 | 33.0 | 28.9 |
| 20 | CASCARINO Estelle | 9151.1 | 3209.3 | 3442.6 | 2070.9 | 323.9 | 105.2 | 184.0 | 32.0 | 27.7 |
| 15 | DALI Kenza | 3634.8 | 1039.2 | 1498.6 | 893.4 | 169.0 | 34.5 | 61.0 | 14.0 | 26.0 |
| 23 | BECHO Vicki | 3424.1 | 894.7 | 1346.3 | 976.2 | 122.6 | 83.9 | 70.0 | 15.0 | 29.1 |

Physical Data



| # | Player | Total Distance (m) | Zone 1: 0-7 km/h (m) | Zone 2: 7-13km/h (m) | Zone 3: 13-19km/h (m) | Zone 4: 19-23km/h (m) | Zone 5: 23+ km/h (m) | High Speed Runs (Zone 4) | Sprints (Zone 5) | Top Speed (km/h) |
|----|--------------------|-----------------------|-------------------------|-------------------------|--------------------------|--------------------------|-------------------------|-----------------------------|---------------------|---------------------|
| 13 | SPENCER Rebecca | 4393.5 | 3137.9 | 990.3 | 259.7 | 5.3 | 0 | 37.0 | 1.0 | 19.5 |
| 3 | SAMPSON Vyan | 9644.4 | 3441.1 | 3520.2 | 2180.6 | 319.2 | 183.2 | 169.0 | 29.0 | 28.8 |
| 4 | SWABY Chantelle | 8677.3 | 3151.6 | 3666.1 | 1521.1 | 295.0 | 44.3 | 119.0 | 22.0 | 28.6 |
| 8 | SPENCE Drew | 10043.3 | 3579.4 | 2655.4 | 2898.5 | 716.1 | 192.8 | 211.0 | 54.0 | 26.8 |
| 10 | BROWN Jody | 9384.6 | 3909.6 | 3100.7 | 1795.3 | 458.0 | 120.1 | 152.0 | 46.0 | 27.5 |
| 11 | SHAW Khadija | 8877.5 | 3605.1 | 2443.1 | 2089.8 | 388.8 | 350.7 | 148.0 | 46.0 | 28.3 |
| 14 | BLACKWOOD Deneisha | 9589.0 | 3101.1 | 3589.2 | 2272.6 | 366.3 | 259.9 | 193.0 | 43.0 | 30.7 |
| 17 | SWABY Allyson | 9236.8 | 3472.1 | 3410.2 | 1734.7 | 385.2 | 235.5 | 151.0 | 36.0 | 28.4 |
| 19 | WILTSHIRE Tiernny | 9374.2 | 3292.2 | 3720.6 | 1795.2 | 435.0 | 130.3 | 162.0 | 39.0 | 27.3 |
| 20 | PRIMUS Atlanta | 7477.1 | 2713.5 | 2503.3 | 1745.9 | 438.2 | 75.5 | 139.0 | 37.0 | 31.9 |
| 21 | MATTHEWS Cheyna | 7147.8 | 3088.6 | 2081.4 | 1263.7 | 371.7 | 342.4 | 112.0 | 34.0 | 31.1 |
| 2 | WASHINGTON Solai | 2781.3 | 772.6 | 1185.9 | 592.4 | 160.2 | 70.4 | 48.0 | 14.0 | 28.9 |
| 6 | SOLAUN Havana | 3233.9 | 690.8 | 1113.4 | 1096.0 | 283.0 | 50.8 | 74.0 | 22.0 | 26.1 |



•



. 👛