

Nigeria O – O Canada

Group B – Match 4 21 July 2023 12:30 Kick Off AAMI Park

POST MATCH SUMMARY REPORT

Match Summary – Teams

Nigeria

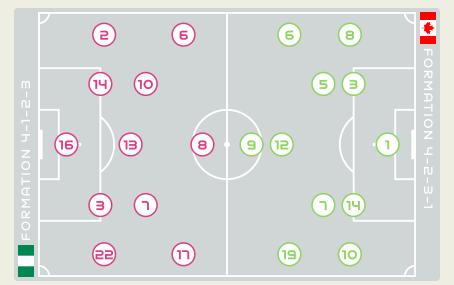
STARTING

\bigcirc	16	GK	NNADOZIE Chiamaka (C)
\bigcirc	5	DF	PLUMPTRE Ashleigh
$(\underline{2})$	З	DF	OHALE Osinachi
\bigcirc	6	FW	ONUMONU Ifeoma 🛛 🖊 85'
\bigcirc	٦	MF	PAYNE Toni
\bigcirc	8	FW	OSHOALA Asisat 🛛 🖊 90+1'
\bigcirc	10	MF	UCHEIBE Christy
\bigcirc	13	MF	ABIODUN Deborah 🛛 📕 96'
\bigcirc	14	DF	DEMEHIN Blessing 53'
\bigcirc	רו	FW	ORDEGA Francisca 🛛 🕂 13'
\bigcirc	55	DF	ALOZIE Michelle

SUBSTITUTES

- 🙁 1 GK OLUEHI Tochukwu
- 23 GK BALOGUN Zainab
- S 4 DF OGBONNA Glory
- S DF EBI Onome
- S FW OPARANOZIE Desire
- II FW MONDAY Gift
- 🙁 12 FW KANU Uchenna 🛧 13'
- 8 19 MF ECHEGINI Jennifer 190+1
- 20 DF IMURAN Rofiat
- 🙁 21 FW OKORONKWO Esther 🕇 85'





Distribution in the Final Third





STARTING GK SHERIDAN Kailen \bigotimes **BUCHANAN Kadeisha** DF \bigcirc З QUINN MF \bigcirc 5 **+ Чб'** ROSE Deanne FW 6 \bigcirc \bigcirc GROSSO Julia MF **↓** 82' Г RIVIERE Jayde \bigcirc דר 🕂 🕂 DF 8 HUITEMA Jordyn \bigcirc FW 9 רי 🖌 LAWRENCE Ashley DF 10 \otimes (C) SINCLAIR Christine FW 12 (\mathfrak{A}) GILLES Vanessa DF 14 \bigcirc ↓ 64' LEON Adriana FW 19

SUBSTITUTES

	C	ANGELO Sabrina	GK	18	8
	F	PROULX Lysianne	GK	55	8
1	ור ז'	HAPMAN Allysha	DF	5	0
	ZF	ADORSKY Shelina	DF	Ч	0
99'	† 64'	VIENS Evelyne	FW	11	0
	ור 🕈	SCHMIDT Sophie	MF	13	8
	† 82'	PRINCE Nichelle	FW	15	8
		CARLE Gabrielle	DF	16	8
		FLEMING Jessie	MF	רו	0
	1 46'	LACASSE Cloe	FW	50	0
		AWUJO Simi	MF	21	8
		SMITH Olivia	FW	23	8

Match Summary – Key Statistics

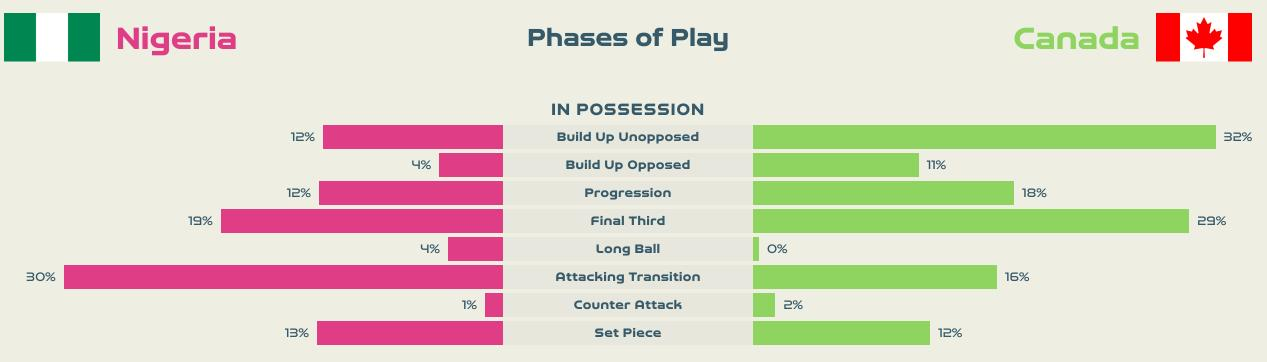
Nigeria



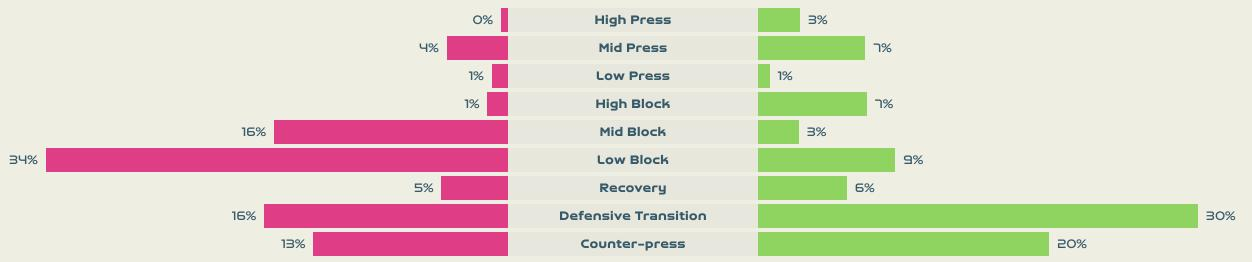


Possession													
Total		30.7%	14.2%	55.1%		Total							
0			Goa	als		0							
10 (1)				14 (2)									
221 (125)				459 (384)									
57 %				84%									
42				84									
Ч				Г									
55			Receptions in t	he Final Third		153							
11			Cros	ses		26							
16			Ball Progr	ressions		24							
212 (55)		D	efensive Pressures Ap	plied (Direct Pressures)		141 (46)							
84			Forced Tu	Jrnovers		פר							
75			Second	d Balls		89							
97 km			Total Distanc	ce Covered		99.9 km							
4.2 km			Zone 4 – Low Speed S	Sprinting: 19-23km/h		4.8 km							

21 July 2023 - AAMI Park - 12:30









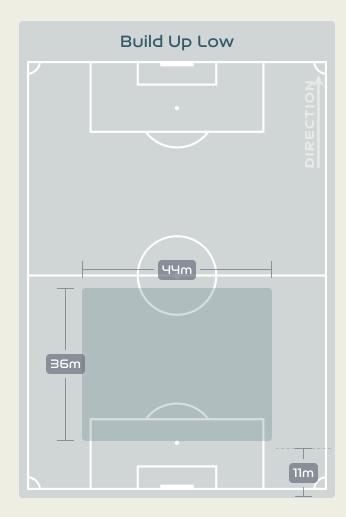
•

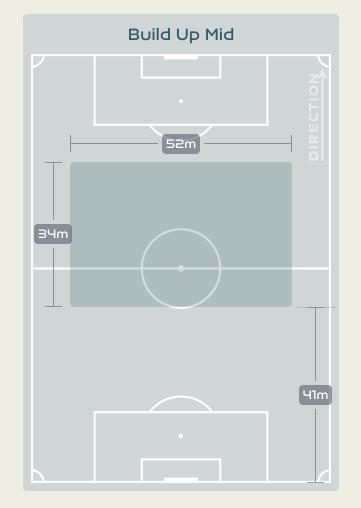
IN POSSESSION

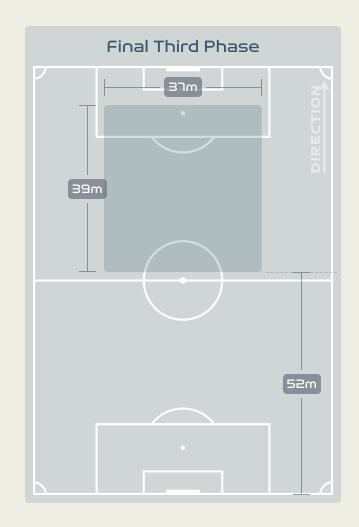
· · · · · · · · 📥 · · · · · · ·

In Possession Line Height & Team Length



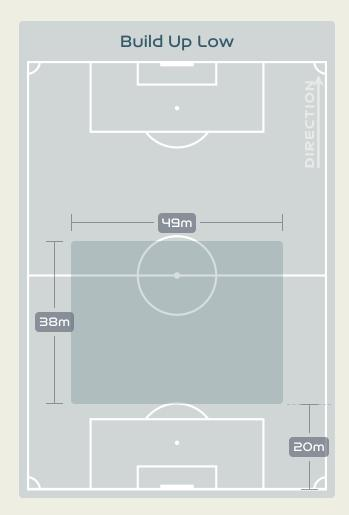


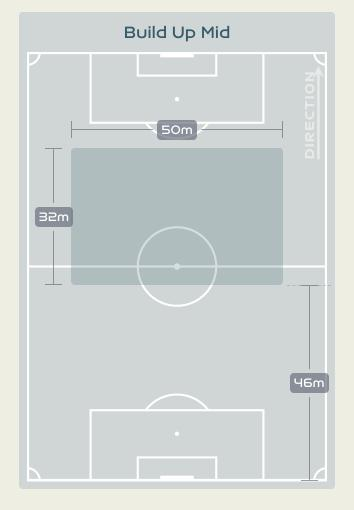


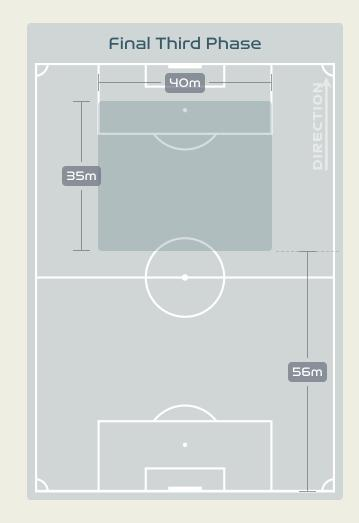


In Possession Line Height & Team Length







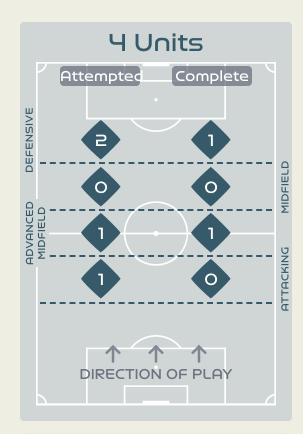


Attempted Line Breaks

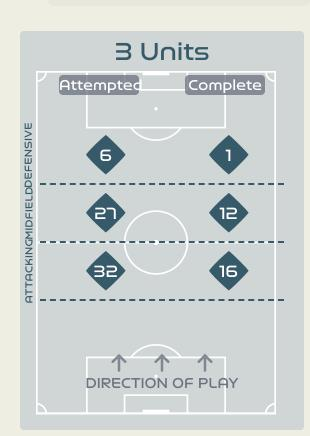
qy

Line Breaks

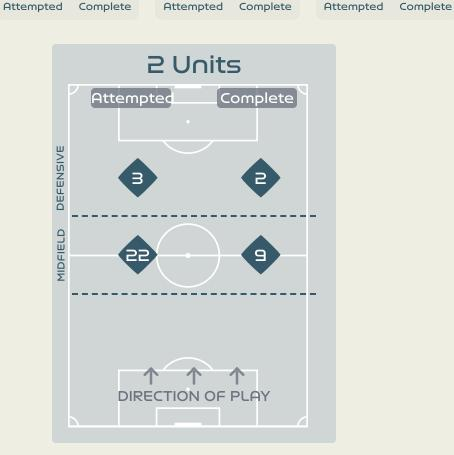
Nigeria



Attempted Line Breaks	Н
Inside Shape	2
Outside Shape	2



Attempted Line Breaks	65
Inside Shape	หา
Outside Shape	24



19

u

14

15

Λ

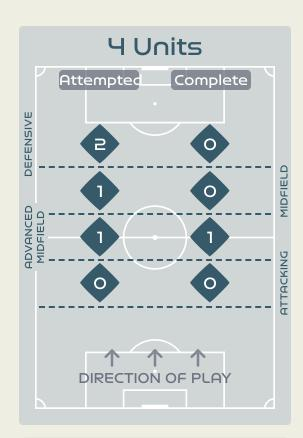
23

61

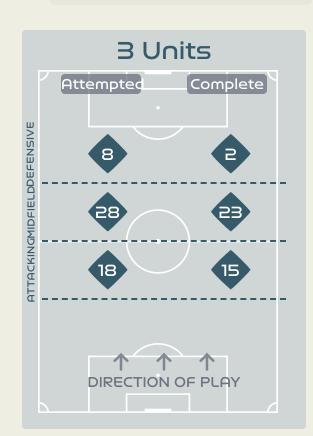
Attempted Line Breaks	525
Inside Shape	50
Outside Shape	5

Line Breaks

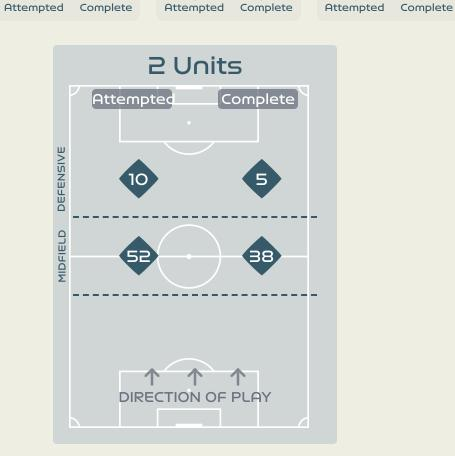




Attempted Line Breaks	Ч
Inside Shape	Ч
Outside Shape	0



Attempted Line Breaks	54
Inside Shape	34
Outside Shape	50



38

30

26

33

Λ

28

49

Attempted Line Brea	aks 62
Inside Shape	39
Outside Shape	23

Attempted Line Breaks

12C

Line Breaks



						4 U	nits		3 Units			21	Inits	Direction			Distribution Type		
#	Player	Line Breaks Attempted	Line Breaks Completed	Line Break Completion %	Attacking Line	Attacking Midfield Line	Midfield Line	Defensive Line	Attacking Line	Midfield Line	Defensive Line	Midfield Line	Defensive Line	Through	Around	Over	Pass	Cross	Ball Progression
16	NNADOZIE Chiamaka	26	8	30%		1			13	4		8		1	1	24	26		
2	PLUMPTRE Ashleigh	22	14	63%				1	9	5	2	4	1	3	9	10	20		2
3	OHALE Osinachi	3							2	1						3	3		
6	ONUMONU Ifeoma	6	2	33%	1				3	2				2	2	2	6		
7	PAYNE Toni	5	2	40%						2	1	2		2	2	1	4		1
8	OSHOALA Asisat	1	1	100%						1						1	1		
10	UCHEIBE Christy	5	1	20%				1		1	1	2			1	4	5		
13	ABIODUN Deborah	9	2	22%					1	5		3		3	2	4	9		
14	DEMEHIN Blessing	3	1	33%						1	1	1				3	3		
17	ORDEGA Francisca	1	1	100%									1			1		1	
22	ALOZIE Michelle	11	8	72%					4	3	1	2	1	2	1	8	11		
12	KANU Uchenna																		
19	ECHEGINI Jennifer	2	2	100%						2				1	1		2		
21	OKORONKWO Esther																		

Line Breaks



					4 Units				3 Units			2 Units		Direction			Distribution Type		
#	Player	Line Breaks Attempted	Line Breaks Completed	Line Break Completion %	Attacking Line	Attacking Midfield Line	Midfield Line	Defensive Line	Attacking Line	Midfield Line	Defensive Line	Midfield Line	Defensive Line	Through	Around	Over	Pass	Cross	Ball Progression
1	SHERIDAN Kailen	4	2	50%					1			3				4	4		
3	BUCHANAN Kadeisha	12	8	66%					3	1	1	7		5	2	5	12		
5	QUINN	15	11	73%					3	3	2	6	1	4	4	7	14	1	
6	ROSE Deanne	2	1	50%		1							1	1	1		1		1
7	GROSSO Julia	10	8	80%					3	3		4		4	6		10		
8	RIVIERE Jayde	11	8	72%					1	3	1	6		3	2	6	10	1	
9	HUITEMA Jordyn	8	4	50%			1	1		2	1	1	2	2	4	2	7		1
10	LAWRENCE Ashley	13	11	84%						2		10	1	1	4	8	12		1
12	SINCLAIR Christine	6	3	50%					1	2	1	2		2	2	2	5		1
14	GILLES Vanessa	17	14	82%					6	3		6	2	5	8	4	17		
19	LEON Adriana	7	2	28%				1		2	1	2	1	2	2	3	3	4	
2	CHAPMAN Allysha	5	4	80%						1		4		1		4	4	1	
11	VIENS Evelyne	1	1	100%						1				1			1		
13	SCHMIDT Sophie	6	5	83%						3		1	2	2	2	2	5	1	
15	PRINCE Nichelle																		
20	LACASSE Cloe	3	2	66%						2	1				1	2	2	1	

Passing Networks



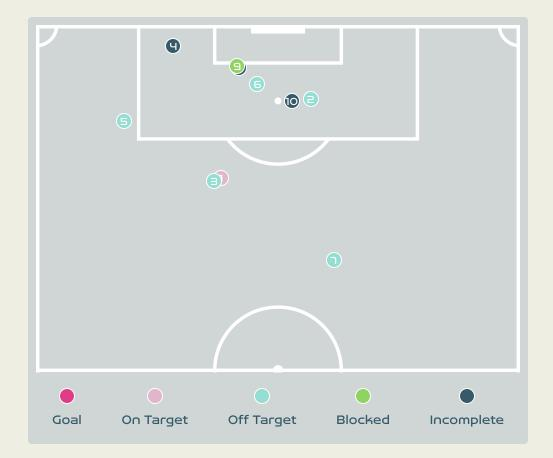
#	Passes From \downarrow to $ ightarrow$		PLUMPTRE		ONUMONU	PAYNE	OSHOALA	UCHEIBE	ABIODUN		ORDEGA	ALOZIE	KANU		OKORONKWO	Top 5 F	ssers	
		Chiamaka		Osinachi	lfeoma	Toni	Asisat	Christy	Deborah 1	Blessing	Francisca	Michelle	Uchenna	Jennifer	Esther	Player	Passed To	% of Total Team Passes
16	NNADOZIE Chiamaka		4				I		I		I					PLUMPTRE	ONUMONU	6.9%
2	PLUMPTRE Ashleigh	1		0	7	1			2		1		3			Ashleigh	lfeoma	0.070
3	OHALE Osinachi	1	0		1	1	1			1		2				NNADOZIE Chiamaka	PLUMPTRE Ashleigh	3.9%
6	ONUMONU Ifeoma		3				3	2	4			2				ONUMONU	ABIODUN	
7	PAYNE Toni		2		4		0	1			1	2	1			lfeoma	Deborah	3.9%
8	OSHOALA Asisat		1			1		1	2			1				PAYNE Toni	ONUMONU Ifeoma	3.9%
10	UCHEIBE Christy	1		1	1		0		1	1		1	1			PLUMPTRE	KANU Uchenna	2.9%
13	ABIODUN Deborah		3	2	3	3	0	1		1	0			1		Ashleigh		
14	DEMEHIN Blessing	1	2								0							
17	ORDEGA Francisca			1		1			1			1	0					
22	ALOZIE Michelle	1		1		1			1		1		0	0				
12	KANU Uchenna		1					1		1				0				
19	ECHEGINI Jennifer		1										2		0			
21	OKORONKWO Esther		1	1										1				

Passing Networks



#	Passes From \downarrow to \rightarrow	SHERIDAN	BUCHANAN	QUINN	ROSE	GROSSO	RIVIERE	HUITEMA	LAWRENCE	SINCLAIR	GILLES	LEON	CHAPMAN	VIENS	SCHMIDT	PRINCE	LACASSE	Top 5 F	Player to Player Passers	s
		Kailen	Kadeisha		Deanne	Julia	Jayde	Jordyn	Ashley	Christine	Vanessa	Adriana	Allysha	Evelyne	Sophie	Nichelle	Cloe	Player	Passed To	% of Total Team Passes
1	SHERIDAN Kailen		9	1				1	1		3							GILLES	BUCHANAN	6.8%
3	BUCHANAN Kadeisha	2		13	4	1	9	1	4	4	23						2	Vanessa	Kadeisha	0.070
5	QUINN		11		0	6	6	4	2	2	8	1	2		4	1	1	BUCHANAN Kadeisha	GILLES Vanessa	6.5%
6	ROSE Deanne					0				3								BUCHANAN Kadeisha	QUINN	3.7%
7	GROSSO Julia		6	4	0		0	1	6	2	6	3		2	1					
8	RIVIERE Jayde	1	7	5	1	1		1		2	1						3	GILLES Vanessa	LAWRENCE Ashley	3.4%
9	HUITEMA Jordyn		1		1	1			3	3			1				2	QUINN	BUCHANAN Kadeisha	3.1%
10	LAWRENCE Ashley		2	6		6		2		1	9	3					2			
12	SINCLAIR Christine		1	2	3		4	2	2		1	1								
14	GILLES Vanessa	2	24	8		8	1	3	12	2		4	1	1	2					
19	LEON Adriana					2	1		2	1	4		0							
2	CHAPMAN Allysha							1	1		2	0		1	0	1				
11	VIENS Evelyne					1			1		1		0		1		1			
13	SCHMIDT Sophie		1			1		1	1		1		3	0			2			
15	PRINCE Nichelle			1										1	0		0			
20	LACASSE Cloe			2		1	2	2	2	1						0				



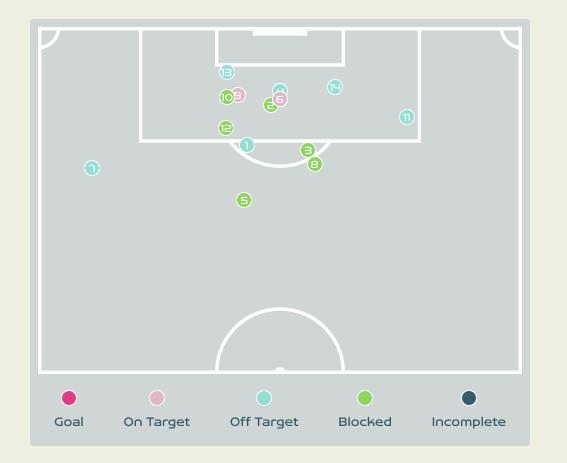






Time	Player	Outcome	Body Part	Delivery Type
22	6 ONUMONU Ifeoma	On Target - Saved	Right Foot	Pass
32	6 ONUMONU Ifeoma	Deflected Off Target - Defensive Event	Head	Cross
33	13 ABIODUN Deborah	Off Target	Right Foot	Loose Ball
34	8 OSHOALA Asisat	Incomplete - Player On Ball Error	Right Foot	Pass
39	7 PAYNE Toni	Deflected Off Target - Defensive Event	Right Foot	Pass
40	8 OSHOALA Asisat	Off Target	Head	Corner
66	10 UCHEIBE Christy	Off Target	Right Foot	Loose Ball
74	22 ALOZIE Michelle	Incomplete	Left Foot	Other
74	22 ALOZIE Michelle	Incomplete - Blocked	Right Foot	Loose Ball
75	6 ONUMONU Ifeoma	Incomplete - Player On Ball Error	Right Foot	Pass



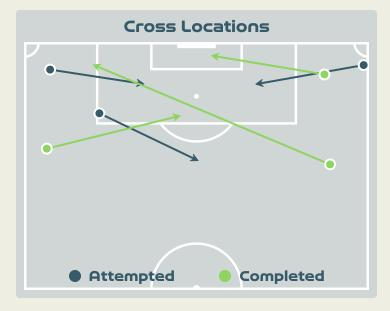






Time	Player	Outcome	Body Part	Delivery Type
8	12 SINCLAIR Christine	Off Target	Right Foot	Pass
14	3 BUCHANAN Kadeisha	Incomplete - Blocked	Right Foot	Loose Ball
14	5 QUINN	Incomplete - Blocked	Right Foot	Loose Ball
28	9 HUITEMA Jordyn	Off Target	Head	Cross
31	7 GROSSO Julia	Incomplete - Blocked	Left Foot	Pass
49	12 SINCLAIR Christine	On Target - Saved	Right Foot	Penalty
56	19 LEON Adriana	Off Target	Right Foot	Freekick
65	20 LACASSE Cloe	Incomplete - Blocked	Left Foot	Pass
65	11 VIENS Evelyne	On Target - Saved	Right Foot	Other
71	9 HUITEMA Jordyn	Incomplete - Blocked	Left Foot	Cross
76	7 GROSSO Julia	Deflected Off Target - Defensive Event	Left Foot	Pass
83	11 VIENS Evelyne	Incomplete - Blocked	Right Foot	Pass
86	9 HUITEMA Jordyn	Off Target - Saved	Head	Corner
89	9 HUITEMA Jordyn	Off Target	Head	Cross

Crosses (Open Play)





Inswing Outswing Driven Lofted Cutback Push Cross Total O 2 4 6 Attempted Completed

Delivery Type

6 B

Most Crosses Attempted

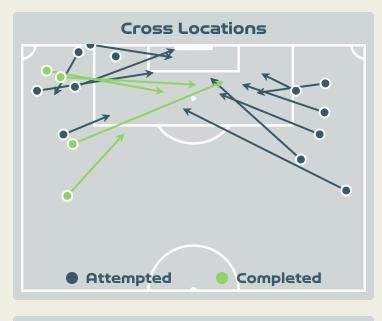
2

UCHEIBE Christy

#	Player	Inswing	Outswing	Driven	Lofted	Cutback	Push Cross	Total Attempted
16	NNADOZIE Chiamaka							
2	PLUMPTRE Ashleigh			1				1
3	OHALE Osinachi							
6	ONUMONU Ifeoma							
7	PAYNE Toni							
8	OSHOALA Asisat							
10	UCHEIBE Christy		2					2
13	ABIODUN Deborah							
14	DEMEHIN Blessing							
17	ORDEGA Francisca				1		1	2
22	ALOZIE Michelle		1					1
12	KANU Uchenna							
19	ECHEGINI Jennifer							
21	OKORONKWO Esther							



Crosses (Open Play)





Delivery Type



Attempted Completed

Most Crosses Attempted

B HUITEMA Jordyn

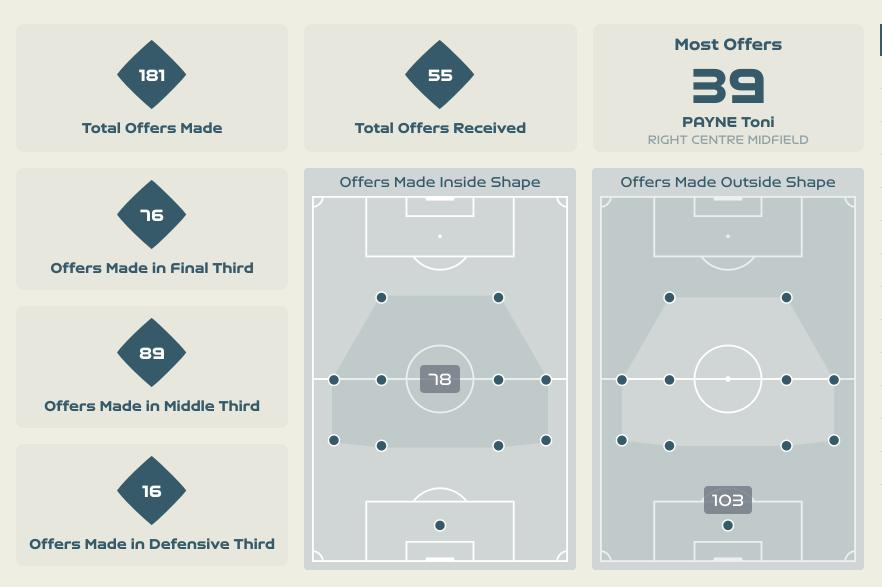
CENTRE FORWARD

#	Player	Inswing	Outswing	Driven	Lofted	Cutback	Push Cross	Total Attempted
1	SHERIDAN Kailen							
3	BUCHANAN Kadeisha							
5	QUINN				1			1
6	ROSE Deanne		1					1
7	GROSSO Julia							
8	RIVIERE Jayde				1			1
9	HUITEMA Jordyn		1				2	3
10	LAWRENCE Ashley				2			2
12	SINCLAIR Christine		1					1
14	GILLES Vanessa							
19	LEON Adriana				1		2	3
2	CHAPMAN Allysha		1				1	2
11	VIENS Evelyne							
13	SCHMIDT Sophie				1			1
15	PRINCE Nichelle							
20	LACASSE Cloe				1			1



Offering to Receive

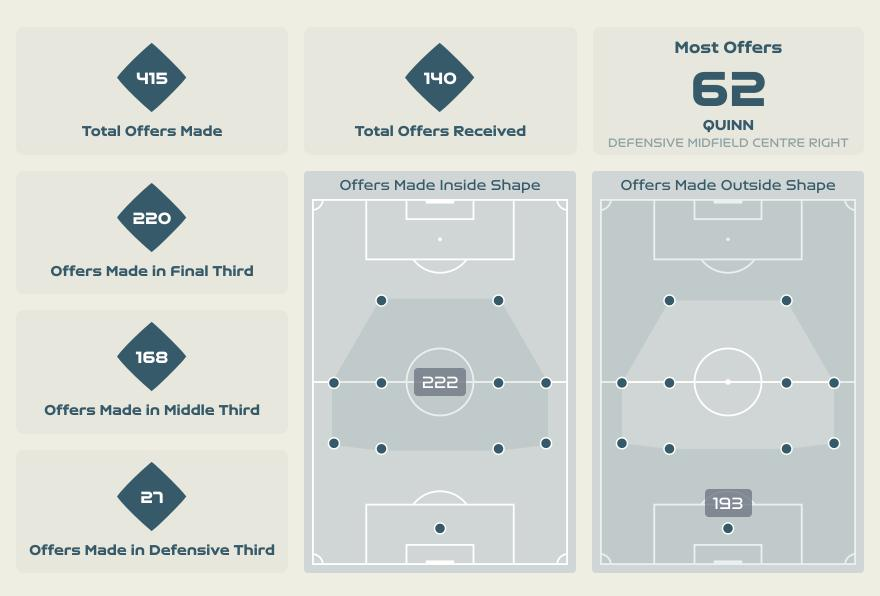




#	Player	Offers Made	Offers Received	% Made & Received
16	NNADOZIE Chiamaka	0	0	0%
2	PLUMPTRE Ashleigh	27	13	48.1%
3	OHALE Osinachi	0	0	0%
6	ONUMONU Ifeoma	17	8	47.1%
7	PAYNE Toni	39	7	17.9%
8	OSHOALA Asisat	25	3	12%
10	UCHEIBE Christy	12	5	41.7%
13	ABIODUN Deborah	14	9	64.3%
14	DEMEHIN Blessing	0	0	0%
17	ORDEGA Francisca	19	3	15.8%
22	ALOZIE Michelle	13	4	30.8%
12	KANU Uchenna	9	3	33.3%
19	ECHEGINI Jennifer	2	0	0%
21	OKORONKWO Esther	4	0	0%

Offering to Receive





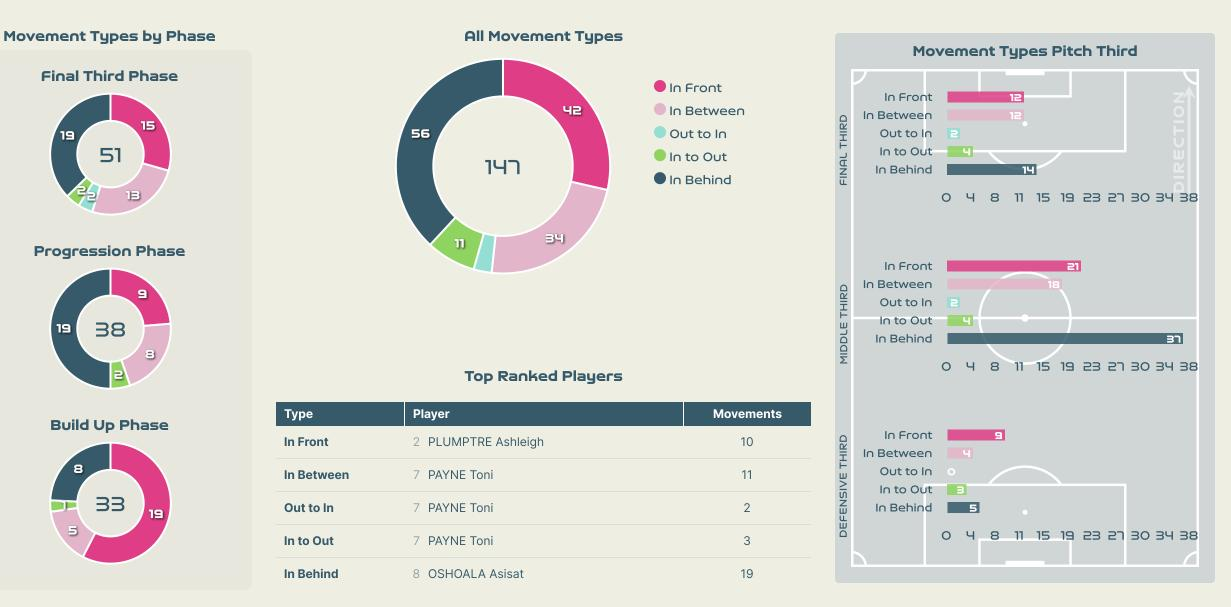
#	Player	Offers Made	Offers Received	% Made & Received
1	SHERIDAN Kailen	5	2	40%
3	BUCHANAN Kadeisha	28	15	53.6%
5	QUINN	62	28	45.2%
6	ROSE Deanne	27	5	18.5%
7	GROSSO Julia	47	18	38.3%
8	RIVIERE Jayde	16	4	25%
9	HUITEMA Jordyn	43	15	34.9%
10	LAWRENCE Ashley	41	13	31.7%
12	SINCLAIR Christine	28	9	32.1%
14	GILLES Vanessa	8	3	37.5%
19	LEON Adriana	32	8	25%
2	CHAPMAN Allysha	5	2	40%
11	VIENS Evelyne	14	4	28.6%
13	SCHMIDT Sophie	15	4	26.7%
15	PRINCE Nichelle	11	2	18.2%
20	LACASSE Cloe	33	8	24.2%

Movement to Receive

8

5





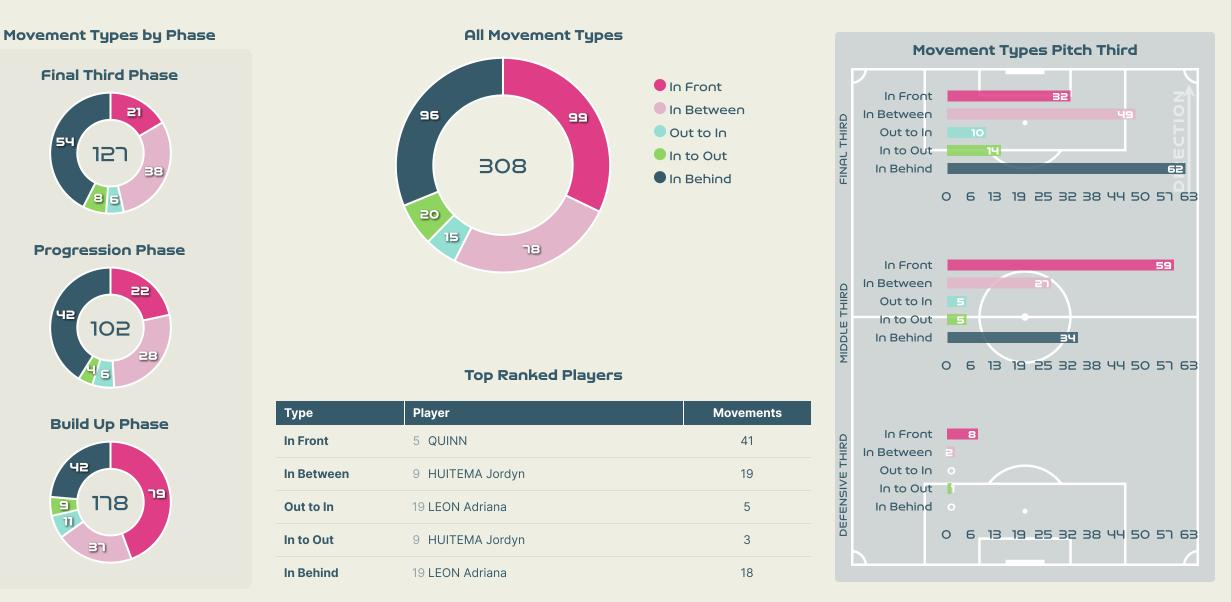
Movement to Receive

54

42

9



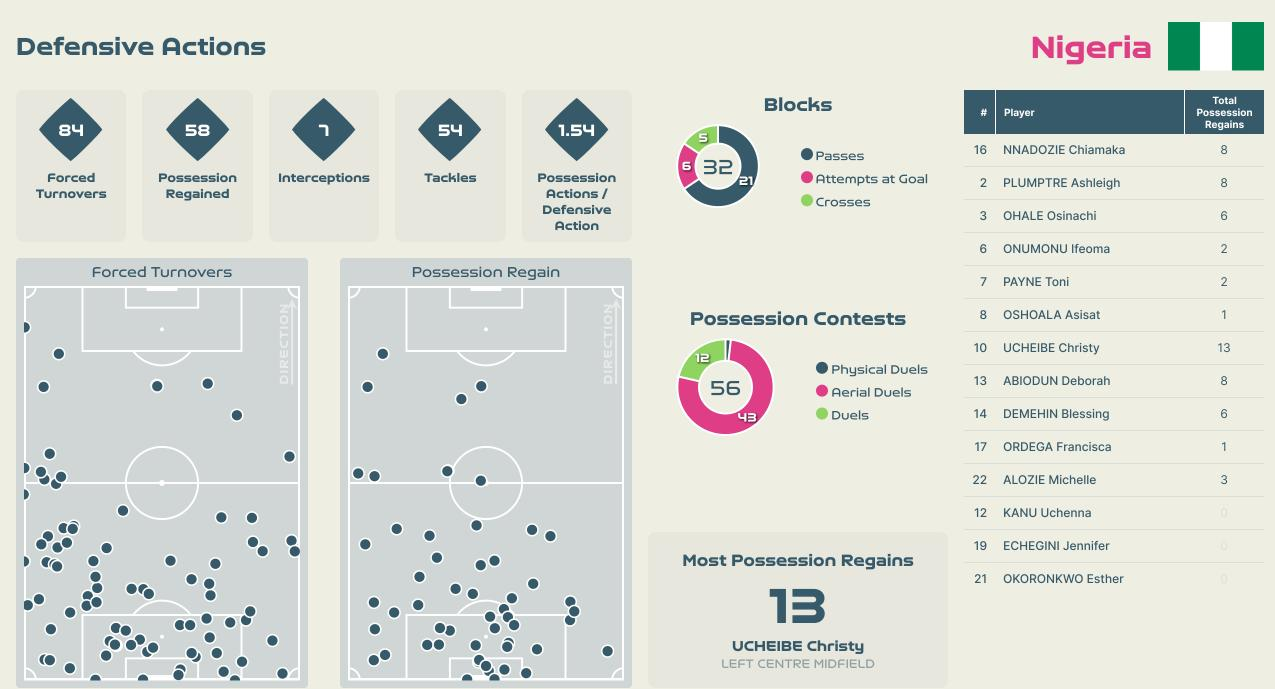


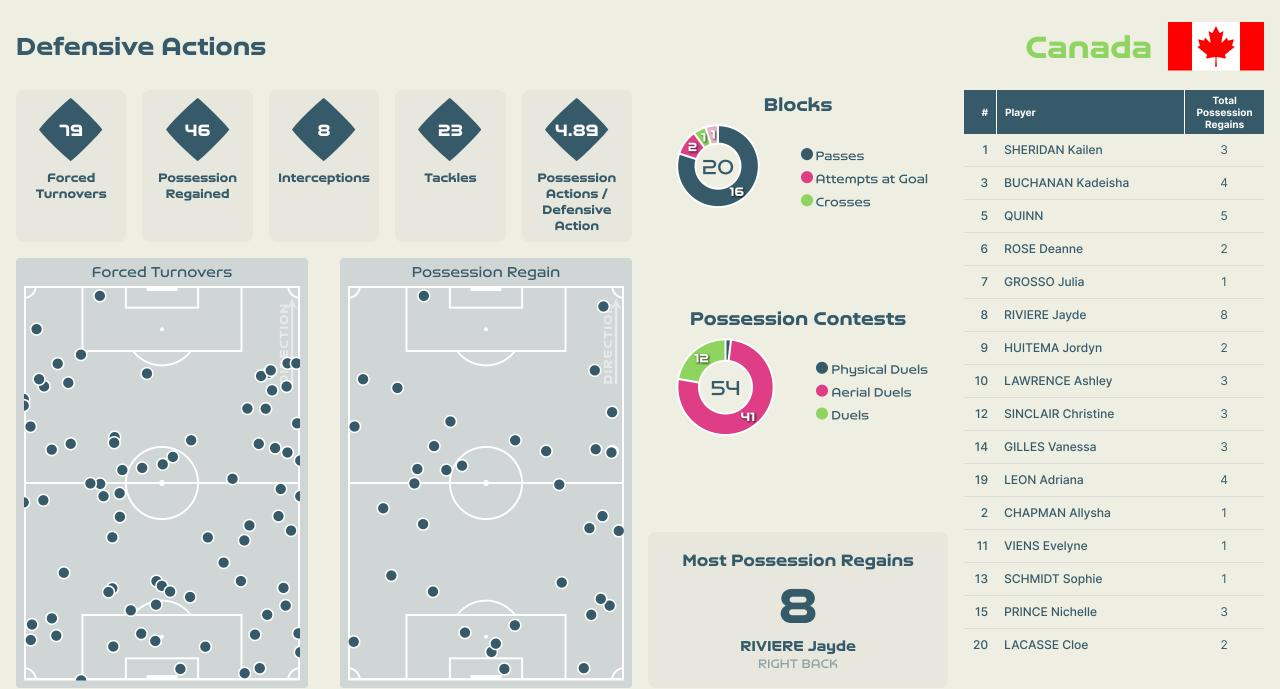


•

OUT OF POSSESSION

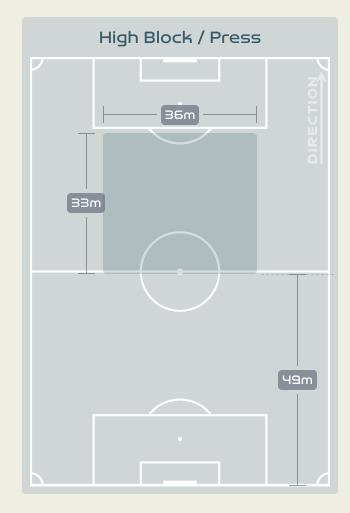
· · · · · · · · 📥 · · · · · ·

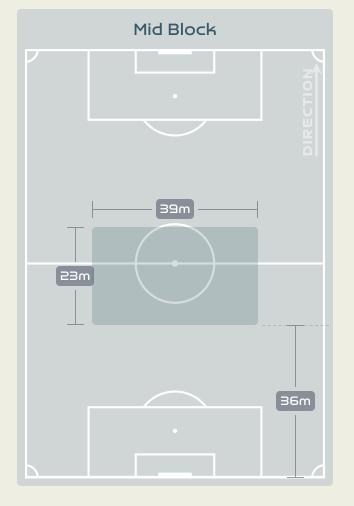


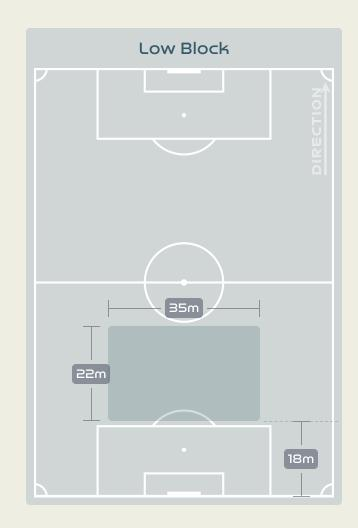


Defensive Line Height & Team Length



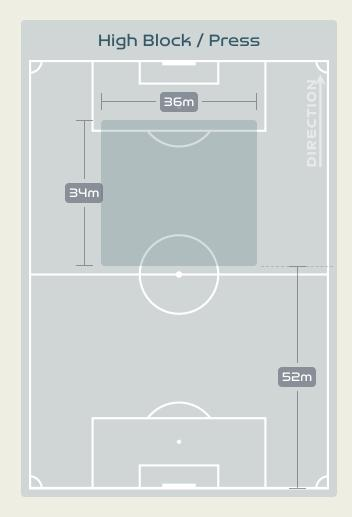


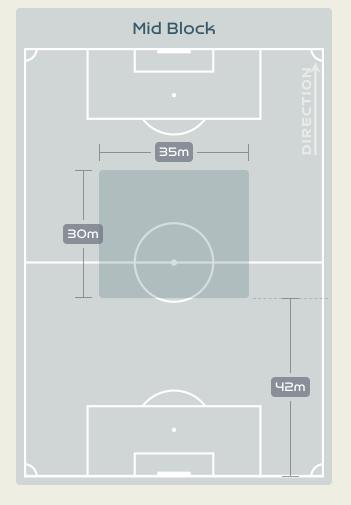


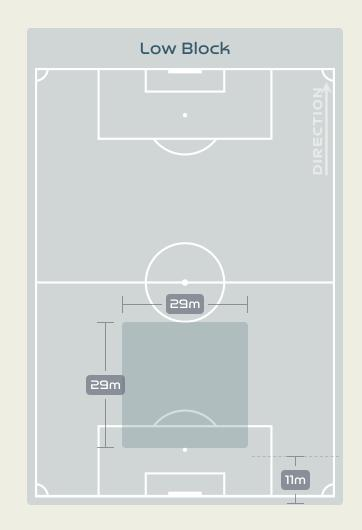


Defensive Line Height & Team Length









Defensive Pressure

Nigeria







Canada 🖊 🌞



•

GOALKEEPING

· · · · · · · · 📥 · · · · · · ·

Goalkeeping Involvement

Nigeria



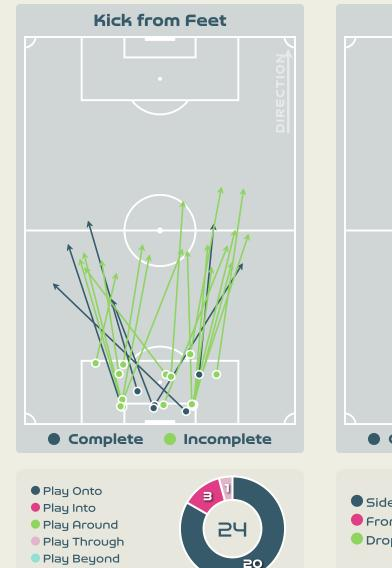




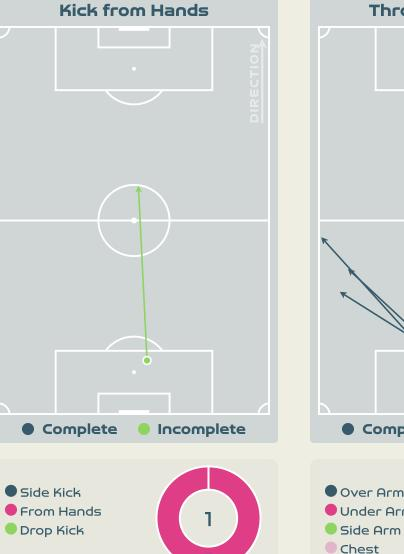


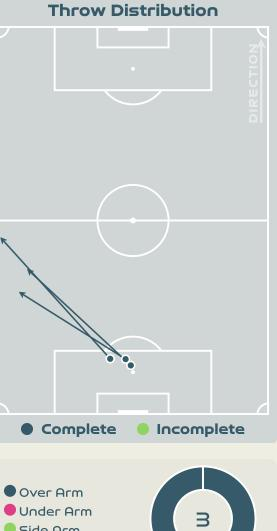
Goalkeeping Distribution



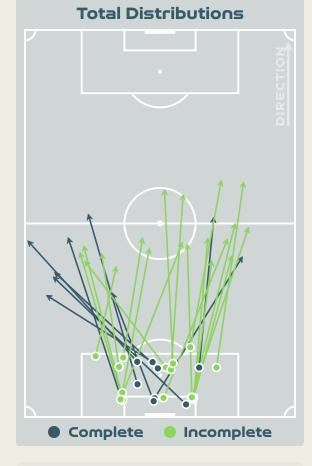


• Other





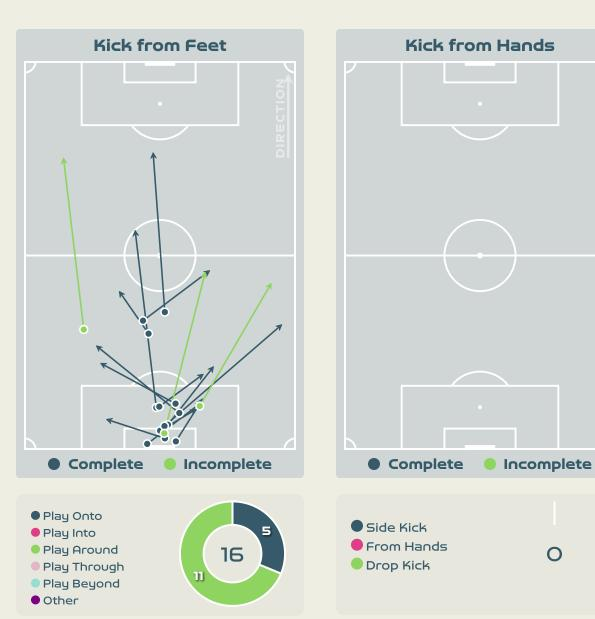
3

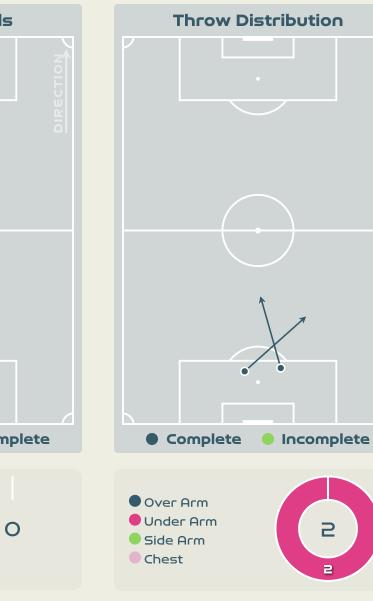


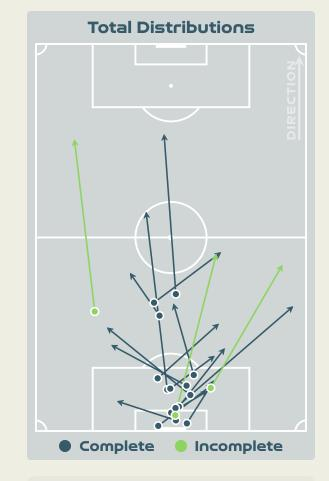


Goalkeeping Distribution





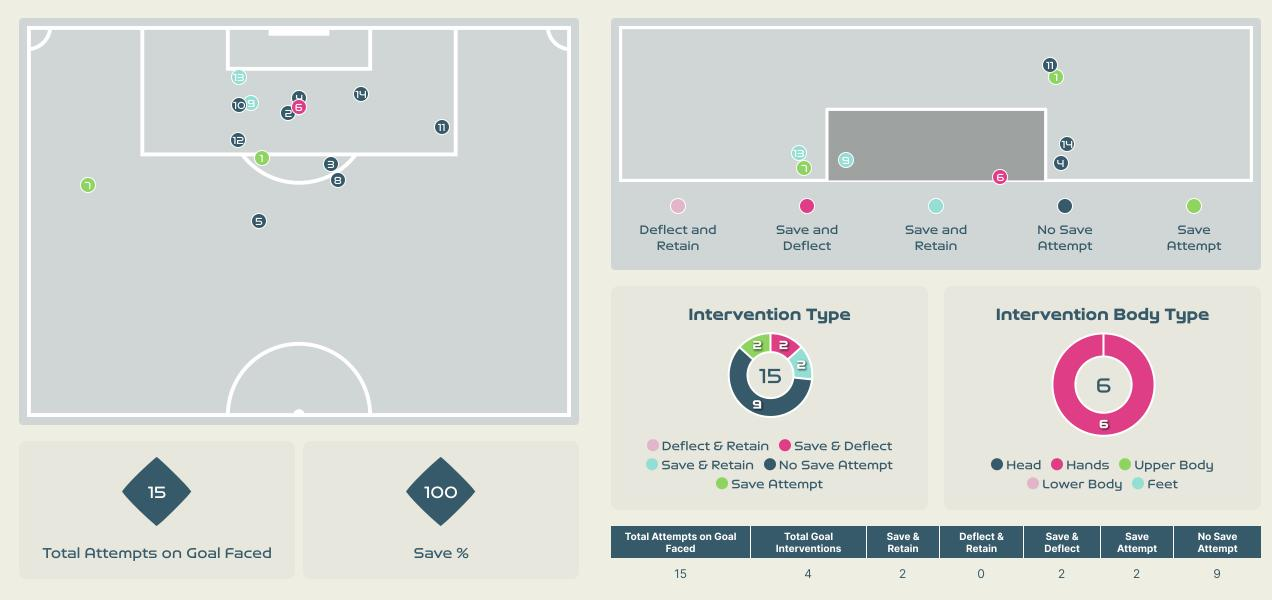






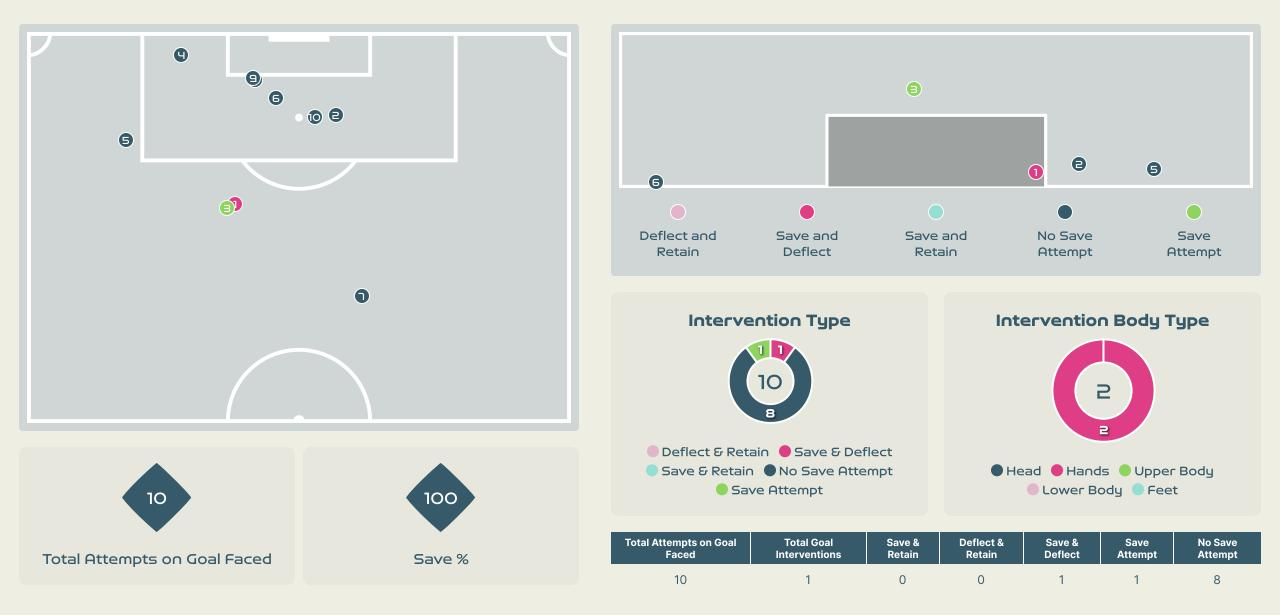
Goal Prevention





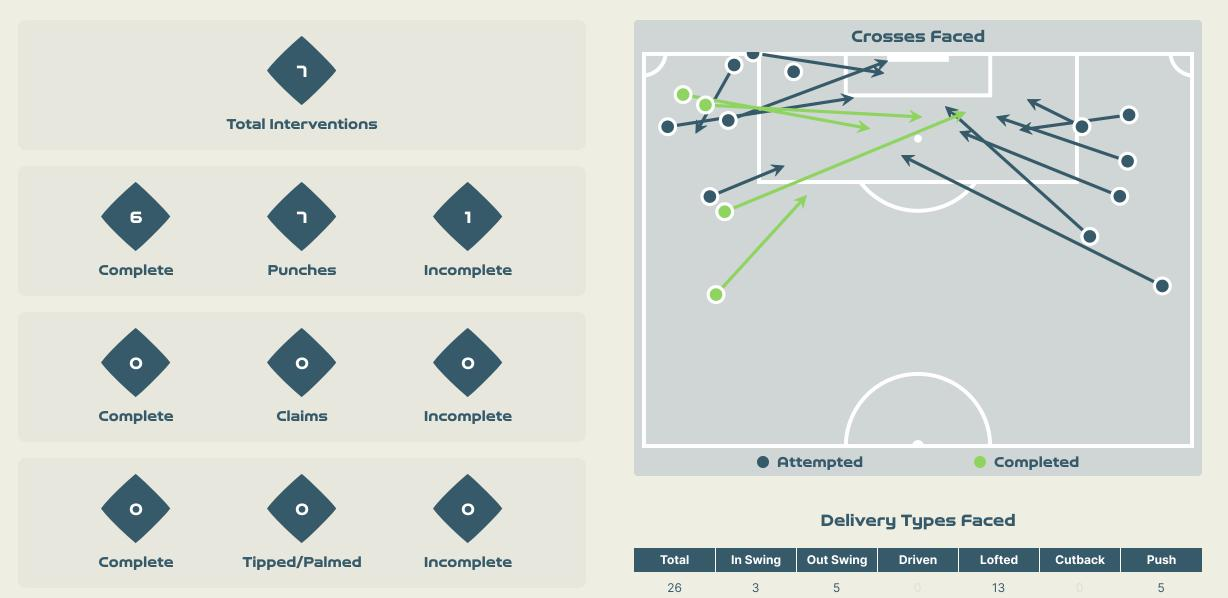
Goal Prevention





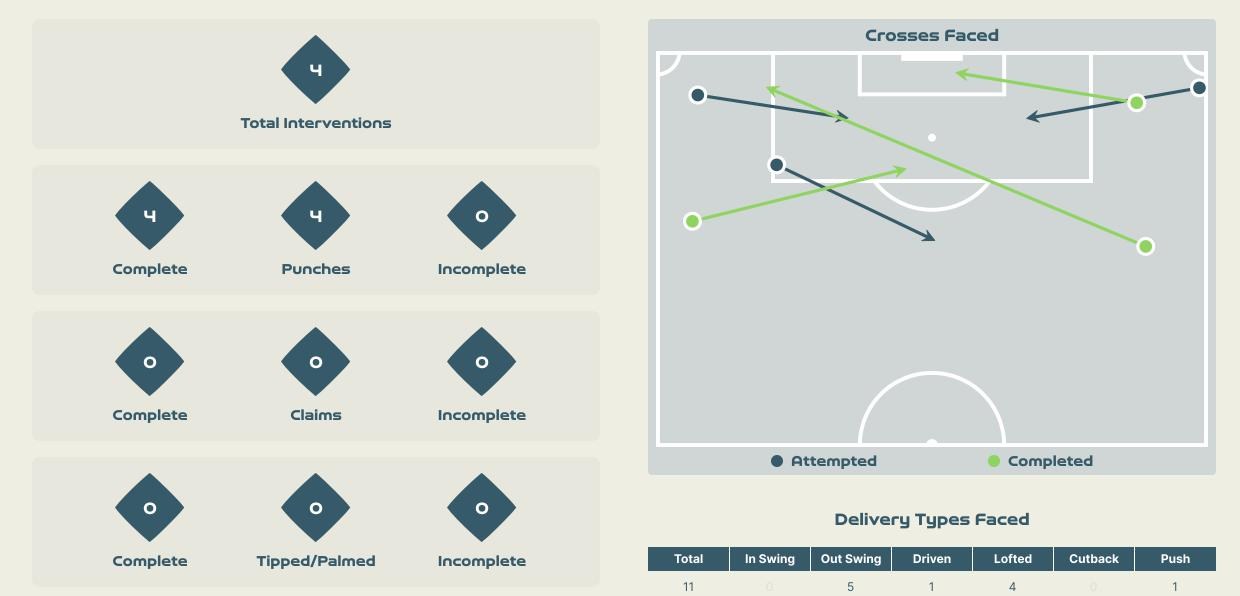
Aerial Control





Aerial Control







· · · • • • • • • • • • • • • • • •

SET PLAYS

· · · · · · · · 📥 · · · · · · ·

Set Plays - Corners



		Corners - First Contact	Delivery Type	From Left Side	From Right Side	Total
Ч	2		Direct to Area	2	3	5
Total Se	et Plays	R	Short		1	1
	•		Edge of Penalty Area			
Total Free Kicks	Total Penalties		Delivery Style			Total
			Inswing			0
6	29		Outswing			2
В	29	Nigeria	Driven			
Total Corners	Total Throw Ins					
Free I	Kicks – tot					

Free Kicks	
Туре	Total
Direct	6
Direct (on target)	
Direct (off target)	
Indirect	1







By Canada

Player	Team	Total
SHERIDAN Kailen	Canada	3
OSHOALA Asisat	Nigeria	1
GILLES Vanessa	Canada	1

Top 5 Player First Contacts

Set Plays - Corners



From Right

Total

7

Total

2

1

Total

2

1

1

1

1

		Corners - Fi	rst Contact	Delivery Type	From Left Side	From Righ Side
5	8		R	Direct to Area	2	5
Total Se	et Plays		8	Short		
				Edge of Penalty Area		
16				Delivery Style		
Total Free Kicks	Total Penalties			Inswing		
				Outswing		
				Driven		
	ЗЧ	• Canada	🖲 Nigeria			
Total Corners	Total Throw Ins					
				То	p 5 Player Firs	t Contacts
Free I	Kicks			Player		Team
Туре	Total	First Contacts on	Canada Crosses	NNADOZIE Chiamaka		Nigeria
Direct	14			BUCHANAN Kadeisha		Canada
Direct (on target)		2	ч	VIENS Evelyne		Canada
Direct (off target)	1			OHALE Osinachi		Nigeria
Indirect	2	By Canada	By Nigeria	ALOZIE Michelle		Nigeria



· · · • • • • 🔹 🔹 • • • • • • •

INDIVIDUAL DATA IN POSSESSION

. 🌰

In Possession - Distributions



#	Player	Passes Attempted	Passes Completed	Pass Completion %	Switches of Play	Crosses Attempted	Crosses Completed	Line Breaks Attempted	Line Breaks Completed	Line Break Completion %	Ball Progressions	Take Ons	Step Ins	Attempts at Goal	Goals
16	NNADOZIE Chiamaka	28	9	32%	0	0	0	26	8	30%	0	0	0	0	0
2	PLUMPTRE Ashleigh	38	25	66%		1		22	14	63%	4	3	1		
3	OHALE Osinachi	12	7	58%				3							
6	ONUMONU Ifeoma	22	15	68%				6	2	33%				3	
7	PAYNE Toni	17	11	65%		4		5	2	40%	4		4	1	
8	OSHOALA Asisat	10	6	60%				1	1	100%	2	1	1	2	
10	UCHEIBE Christy	13	7	54%		3	2	5	1	20%	1	1		1	
13	ABIODUN Deborah	26	14	54%				9	2	22%	1	1		1	
14	DEMEHIN Blessing	8	4	50%				3	1	33%					
17	ORDEGA Francisca	8	4	50%		2	1	1	1	100%					
22	ALOZIE Michelle	26	14	54%		1	1	11	8	72%	2		2	2	
12	KANU Uchenna	5	3	60%							2	2			
19	ECHEGINI Jennifer	3	3	100%				2	2	100%					
21	OKORONKWO Esther	5	3	60%											

In Possession - Offers & Receptions



			Offer movement types								
#	Player	Total Offers	In Front	In Between	Out to In	In to Out	In Behind	No Movement	Offers Received		
16	NNADOZIE Chiamaka										
2	PLUMPTRE Ashleigh	27	10	2	1		3	11	13		
3	OHALE Osinachi										
6	ONUMONU Ifeoma	17	1	2		1	8	5	8		
7	PAYNE Toni	39	9	11	2	3	12	2	7		
8	OSHOALA Asisat	25		4		1	19	1	3		
10	UCHEIBE Christy	12	9	3					5		
13	ABIODUN Deborah	14	7	4		3			9		
14	DEMEHIN Blessing										
17	ORDEGA Francisca	19		2			11	6	3		
22	ALOZIE Michelle	13	6				2	5	4		
12	KANU Uchenna	9		4		2	1	2	3		
19	ECHEGINI Jennifer	2		1		1					
21	OKORONKWO Esther	4		1	1			2			

In Possession - Distributions



#	Player	Passes Attempted	Passes Completed	Pass Completion %	Switches of Play	Crosses Attempted	Crosses Completed	Line Breaks Attempted	Line Breaks Completed	Line Break Completion %	Ball Progressions	Take Ons	Step Ins	Attempts at Goal	Goals
1	SHERIDAN Kailen	18	15	83%	0	0	0	4	2	50%	0	0	0	0	0
3	BUCHANAN Kadeisha	71	64	90%	2			12	8	66%	2		2	1	
5	QUINN	57	49	86%		1	1	15	11	73%	1	1		1	
6	ROSE Deanne	4	3	75%		1		2	1	50%	3	2	1		
7	GROSSO Julia	36	32	89%				10	8	80%	1		1	2	
8	RIVIERE Jayde	33	26	79%		1		11	8	72%	3	1	2		
9	HUITEMA Jordyn	25	13	52%		3		8	4	50%	4	3	1	4	
10	LAWRENCE Ashley	56	48	86%		2	1	13	11	84%	6	3	3		
12	SINCLAIR Christine	27	18	67%		1		6	3	50%	2	1	1	2	
14	GILLES Vanessa	73	68	93%				17	14	82%	1		1		
19	LEON Adriana	12	10	83%		9		7	2	28%	1	1		1	
2	CHAPMAN Allysha	9	8	89%		2	2	5	4	80%					
11	VIENS Evelyne	6	5	83%				1	1	100%				2	
13	SCHMIDT Sophie	13	11	85%	1	5	2	6	5	83%					
15	PRINCE Nichelle	2	2	100%											
20	LACASSE Cloe	17	12	71%		1		3	2	66%				1	

In Possession - Offers & Receptions



			Offer movement types							
#	Player	Total Offers	In Front	In Between	Out to In	In to Out	In Behind	No Movement	Offers Received	
1	SHERIDAN Kailen	5	0	0	0	0	0	5	2	
3	BUCHANAN Kadeisha	28		1		1		26	15	
5	QUINN	62	41	7				14	28	
6	ROSE Deanne	27	2	5	2	2	7	9	5	
7	GROSSO Julia	47	23	18	1	2		3	18	
8	RIVIERE Jayde	16	5	1			5	5	4	
9	HUITEMA Jordyn	43	1	19	1	3	17	2	15	
10	LAWRENCE Ashley	41	9	3		2	12	15	13	
12	SINCLAIR Christine	28	8	7	1	3	6	3	9	
14	GILLES Vanessa	8						8	3	
19	LEON Adriana	32	1	2	5	2	18	4	8	
2	CHAPMAN Allysha	5					4	1	2	
11	VIENS Evelyne	14		4			7	3	4	
13	SCHMIDT Sophie	15	5	5	1	1	2	1	4	
15	PRINCE Nichelle	11		1		1	6	3	2	
20	LACASSE Cloe	33	4	5	4	3	12	5	8	



· · · • • • • 🔹 🔹 • • • • • • •

INDIVIDUAL DATA OUT OF POSSESSION

. 🌰

Out of Possession



#	Player	Tackles Made / Won	Blocks	Interceptions	Pressing Direct	Pressing Indirect	Duels Won - Aerial	Duels Won - Physical	Possession Contests won	Clearances	Loose Ball Receptions	Pushing On	Pushing On into Pressing	Possession Regains	Possession Interrupted
16	NNADOZIE Chiamaka	0 / 0	0	0	0	0	0	0	0	0	3	0	0	8	0
2	PLUMPTRE Ashleigh	2 / 1	4		2	11	2		3	6	6	25	9	8	4
3	OHALE Osinachi	2 / 1	2	1	6	4	1		1	5	3	7	3	6	4
6	ONUMONU Ifeoma	1/0	2	2	3	16	2		2	1	3	21	13	2	2
7	PAYNE Toni	1/0	4		1	34	1		2		4	24	8	2	2
8	OSHOALA Asisat	4 / 1	2		4	18	3		4		4	21	4	1	4
10	UCHEIBE Christy	10 / 3	8	2	6	13	1		1	7	12	14	6	13	6
13	ABIODUN Deborah	9/2	6		9	21	1		2	5	6	27	6	8	5
14	DEMEHIN Blessing	5/3	3	1	7	5				3	3	1	1	6	2
17	ORDEGA Francisca	9 / 1			3	13	1		1	1	6	12	9	1	2
22	ALOZIE Michelle	9 / 1		1	11	10				9	7	13	7	3	7
12	KANU Uchenna	1/0	1		2	5					2	5	2		
19	ECHEGINI Jennifer		1			5					2	6	3		1
21	OKORONKWO Esther	1/0			1	2					3	2	1		

Out of Possession



#	Player	Tackles Made / Won	Blocks	Interceptions	Pressing Direct	Pressing Indirect	Duels Won - Aerial	Duels Won - Physical	Possession Contests won	Clearances	Loose Ball Receptions	Pushing On	Pushing On into Pressing	Possession Regains	Possession Interrupted
1	SHERIDAN Kailen	0 / 0	0	0	0	0	0	0	0	0	3	0	0	3	0
3	BUCHANAN Kadeisha	2 / 1	1	2	2	2				6	7	5	1	4	5
5	QUINN	2 / 1	3		10	11	4		4	3	14	11	4	5	3
6	ROSE Deanne			1	4	6		1	1	1	2	7	4	2	1
7	GROSSO Julia	1/0		1	2	11	2		4		7	6	2	1	1
8	RIVIERE Jayde	4 / 2	5	2	5	10			1	6	4	13	6	8	4
9	HUITEMA Jordyn	5 / 0	1		4	14	4		4	1	6	15	9	2	2
10	LAWRENCE Ashley	1 / 1	3		5	6				4	7	13	3	3	3
12	SINCLAIR Christine	1 / 1			1	6	1		2		3	4	3	3	
14	GILLES Vanessa		3			2	5		5	6	9	2		3	3
19	LEON Adriana	1/0	2	2	3	8	1		1		3	8	3	4	1
2	CHAPMAN Allysha	1/0			2	1	3		4	2	3	4	1	1	1
11	VIENS Evelyne		1		1	4					2	7	2	1	
13	SCHMIDT Sophie				2	3	3		3	2	5	5	3	1	1
15	PRINCE Nichelle	3 / 1	2		3	1						2	1	3	2
20	LACASSE Cloe	2 / 0	1		2	10			1		4	10	7	2	1



· · · • • • • 🐳 • • • • • • • •

INDIVIDUAL DATA PHYSICAL Nigeria v Canada

• • • • • • • • • • • • • • • •

Physical Data



#	Player	Total Distance (m)	Zone 1: 0-7 km/h (m)	Zone 2: 7-13km/h (m)	Zone 3: 13-19km/h (m)	Zone 4: 19-23km/h (m)	Zone 5: 23+ km/h (m)	High Speed Runs (Zone 4)	Sprints (Zone 5)	Top Speed (km/h)
16	NNADOZIE Chiamaka	3353.7	2751.7	538.3	63.7					19.1
2	PLUMPTRE Ashleigh	9471.1	3465.5	3364.1	1922.6	538.9	180.0	182.0	44.0	29.3
3	OHALE Osinachi	8073.6	3034.1	3357.8	1391.9	212.3	78.3	129.0	23.0	31.2
6	ONUMONU Ifeoma	8068.6	3310.5	2560.2	1627.4	374.4	196.9	140.0	40.0	28.1
7	PAYNE Toni	9627.9	3184.0	3932.0	1987.2	239.7	285.9	160.0	32.0	27.5
8	OSHOALA Asisat	8051.6	3568.5	2173.1	1635.3	399.4	275.4	143.0	38.0	31.8
10	UCHEIBE Christy	10728.4	3816.1	3787.1	2382.8	469.9	271.4	193.0	46.0	30.9
13	ABIODUN Deborah	9314.6	3708.2	2727.3	2297.9	434.1	147.2	190.0	39.0	28.8
14	DEMEHIN Blessing	7993.3	3134.2	3214.9	1321.3	254.2	69.5	122.0	21.0	28.1
17	ORDEGA Francisca	6711.4	2739.6	2129.5	1279.2	385.9	176.5	115.0	36.0	29.0
22	ALOZIE Michelle	9902.0	3453.8	3768.7	1873.4	422.8	384.2	158.0	46.0	30.7
12	KANU Uchenna	2964.9	864.3	974.3	751.6	245.8	129.0	63.0	23.0	28.9
19	ECHEGINI Jennifer	1012.6	313.8	242.4	269.1	146.1	41.1	25.0	11.0	28.0
21	OKORONKWO Esther	1732.0	518.7	663.5	459.7	90.1		39.0	9.0	23.1

Physical Data



#	Player	Total Distance (m)	Zone 1: 0-7 km/h (m)	Zone 2: 7-13km/h (m)	Zone 3: 13-19km/h (m)	Zone 4: 19-23km/h (m)	Zone 5: 23+ km/h (m)	High Speed Runs (Zone 4)	Sprints (Zone 5)	Top Speed (km/h)
1	SHERIDAN Kailen	4997.9	3928.9	800.7	236.9	31.0		25.0	4.0	23.3
3	BUCHANAN Kadeisha	7787.0	3397.5	2670.2	1272.4	278.0	168.2	118.0	27.0	29.1
5	QUINN	10045.6	3479.8	3659.6	2356.7	409.9	139.6	195.0	29.0	30.2
6	ROSE Deanne	4568.6	1910.1	1537.8	789.5	208.3	122.9	81.0	23.0	32.2
7	GROSSO Julia	8072.5	3127.3	2784.2	1842.1	251.1	67.8	139.0	21.0	26.6
8	RIVIERE Jayde	6038.2	2542.1	2089.8	987.8	279.6	138.3	94.0	31.0	29.2
9	HUITEMA Jordyn	9828.8	3541.3	2829.7	2392.3	670.3	394.1	211.0	61.0	31.5
10	LAWRENCE Ashley	9517.9	3606.3	2968.6	2239.6	574.9	128.5	175.0	45.0	28.5
12	SINCLAIR Christine	6954.4	2765.0	2519.6	1386.0	223.9	59.1	106.0	18.0	26.5
14	GILLES Vanessa	8621.8	3393.6	3260.8	1543.3	309.5	114.7	142.0	31.0	29.1
19	LEON Adriana	6945.0	2289.1	2321.7	1743.2	496.6	93.8	137.0	35.0	30.7
2	CHAPMAN Allysha	2643.5	1090.2	902.7	549.8	44.7	56.0	50.0	6.0	27.0
11	VIENS Evelyne	3350.7	1357.7	1130.2	490.9	205.1	166.9	51.0	22.0	30.2
13	SCHMIDT Sophie	3157.9	907.3	1043.1	874.1	228.6	104.8	73.0	22.0	31.7
15	PRINCE Nichelle	1845.7	617.6	561.5	433.9	186.1	46.9	37.0	18.0	31.5
20	LACASSE Cloe	5523.4	1722.2	1542.1	1554.3	450.7	254.1	128.0	48.0	28.7



· · · • • • • • 🔹 • • • • • • •