

Australia 1 – O Republic of Ireland

Group B – Match 2 20 July 2023 20:00 Kick Off Stadium Australia

POST MATCH SUMMARY REPORT

Match Summary – Teams



STARTING

\bigcirc	18	GK	ARNOLD Mackenzie
\bigcirc	5	FW	VINE Cortnee 🛛 🕂 75'
\bigcirc	Г	DF	CATLEY Steph (C) 🛛 😣 5
\bigcirc	9	FW	FOORD Caitlin
\bigcirc	11	FW	FOWLER Mary 🔰 85'
\bigcirc	14	DF	KENNEDY Alanna
8	15	DF	HUNT Clare
\bigcirc	16	FW	RASO Hayley
$(\underline{\mathbb{S}})$	19	MF	GORRY Katrina
\bigcirc	21	DF	CARPENTER Ellie

23 MF COONEY-CROSS Kyra

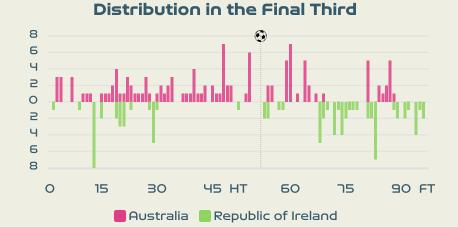
SUBSTITUTES

 \bigcirc

- 3 1 GK WILLIAMS Lydia
- 🚫 12 GK MICAH Teagan
- 2 DF NEVIN Courtney
- 3 DF LUIK Aivi
- S 4 DF POLKINGHORNE Clare 185'
- 🙁 6 MF WHEELER Clare
- 8 MF CHIDIAC Alex
- 🙁 10 MF VAN EGMOND Emily 🕇 75'
- (2) 13 MF YALLOP Tameka
- 🙁 17 FW SIMON Kyah
- 🙁 20 FW KERR Sam
- 🙁 22 DF GRANT Charlotte







Republic of Ireland

1 8



	ST	ARTI	NG
BROSNAN Courtney	GK	1	8
QUINN Louise	DF	Ч	8
FAHEY Niamh	DF	5	8
CONNOLLY Megan	MF	6	8
LITTLEJOHN Ruesha	MF	8	8
41' OSULLIVAN Denise	MF	10	8
(C) McCABE Katie	MF	11	8
PAYNE Heather	FW	14	8
FARRELLY Sinead	MF	רו	8
🖊 87' CARUSA Kyra	FW	18	8
🖡 63' SHEVA Marissa	MF	50	8

SUBSTITUTES

	MOLONEY Grace	GK	16	8
	WALSH Megan	GK	53	8
	ORIORDAN Claire	DF	5	8
	MUSTAKI Chloe	MF	З	8
	CALDWELL Diane	DF	٦	8
	BARRETT Amber	FW	9	8
	AGG Lily	MF	12	0
	OGORMAN Aine	DF	13	8
1	63' QUINN Lucy	MF	15	8
† 6	3' LARKIN Abbie	FW	19	8
	GRANT Ciara	MF	21	8
ר'	ATKINSON Isibeal	MF	22	8

Match Summary – Key Statistics

* Australia

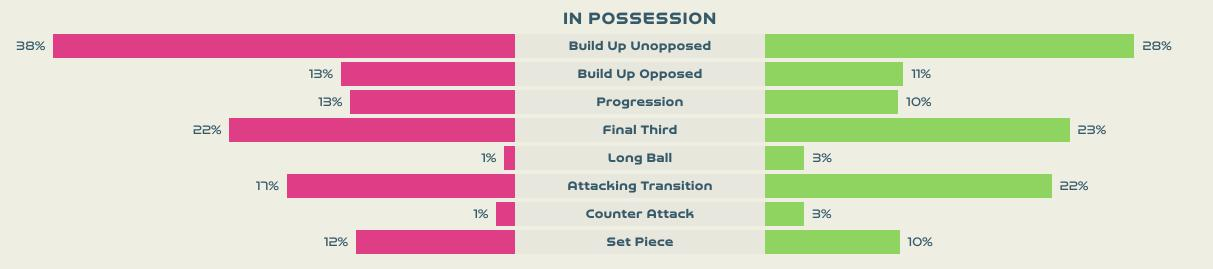




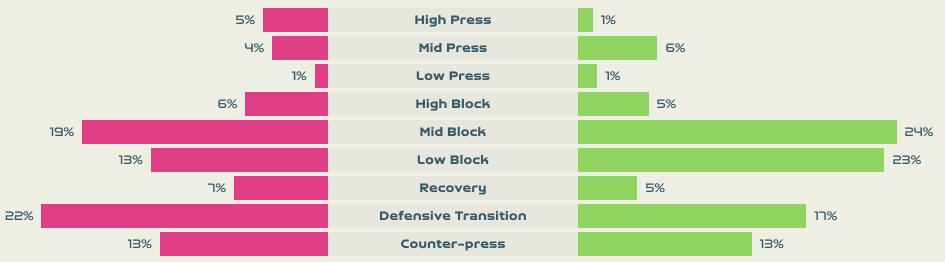


Phases of Play

Republic of Ireland



OUT OF POSSESSION





•

· · · • • • • 🔹 🔹 • • • • • • •

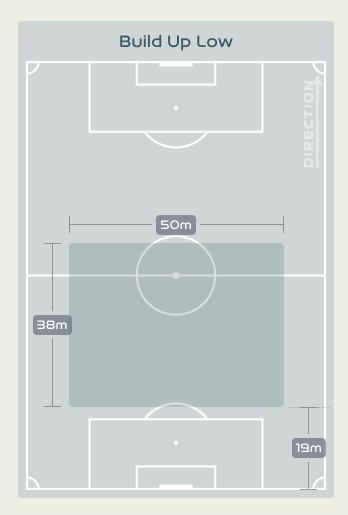
IN POSSESSION

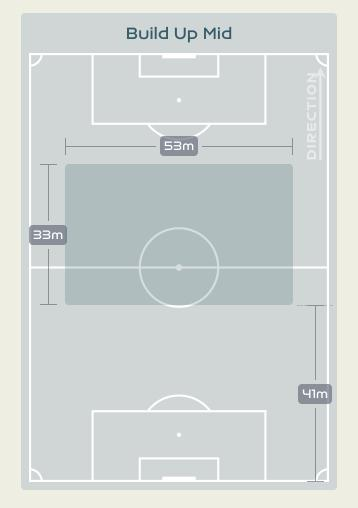
Australia v Republic of Ireland

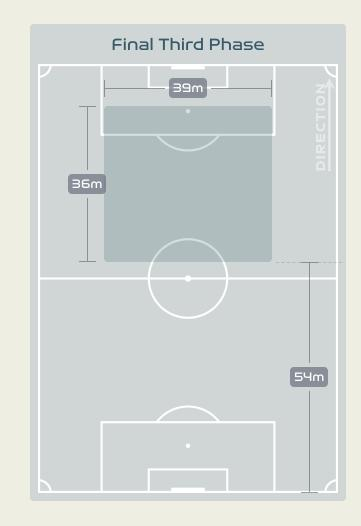
•••••• 📥 📥 ••••••

In Possession Line Height & Team Length

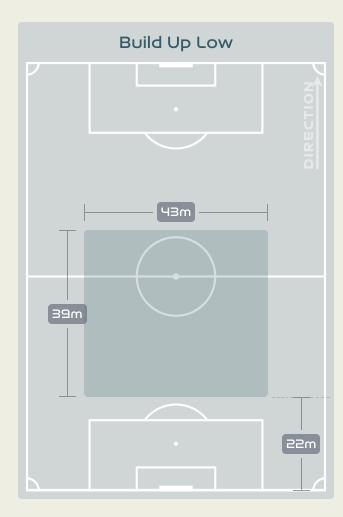


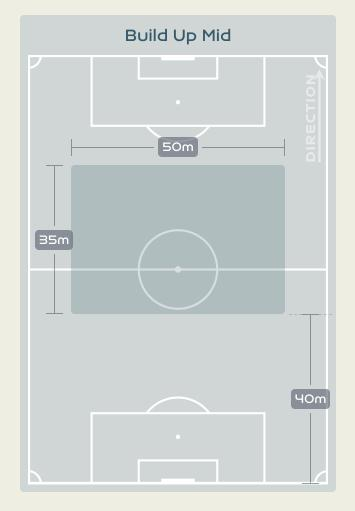


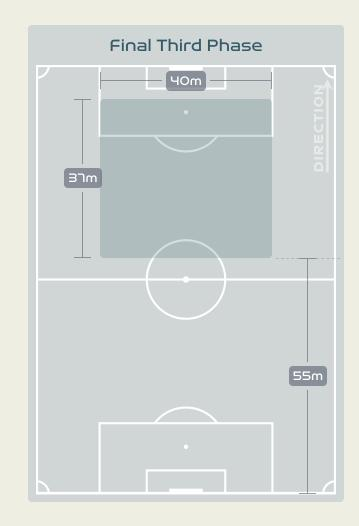




In Possession Line Height & Team Length



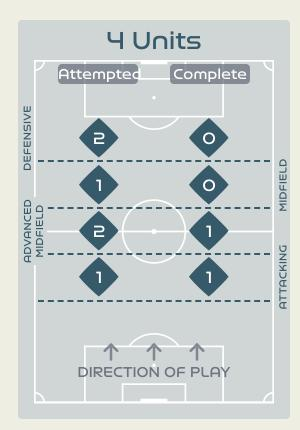




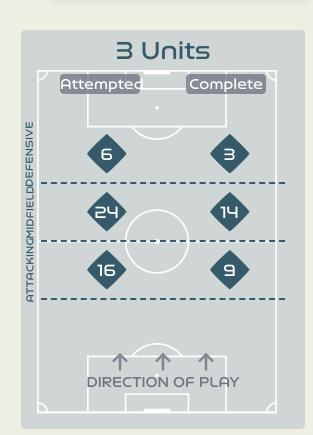
102

Line Breaks

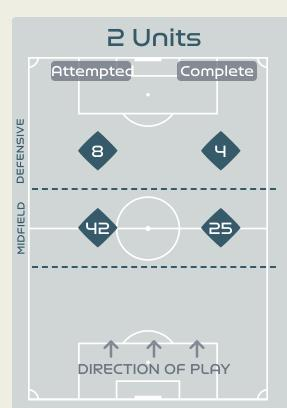




5
5
า



Attempted Line Break	s 46
Inside Shape	29
Outside Shape	רב



Attempted Line Breaks	50
Inside Shape	29
Outside Shape	อา



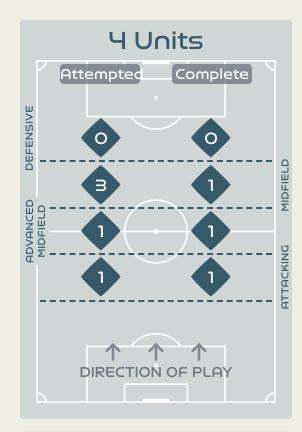
50

Attempted Complete

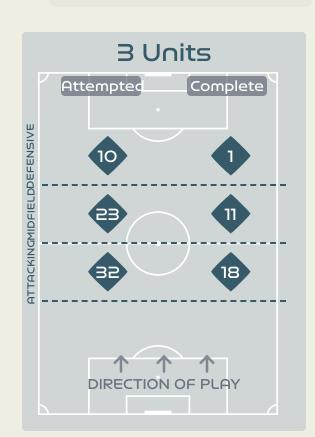
Attempted Complete Attempted Complete

Line Breaks

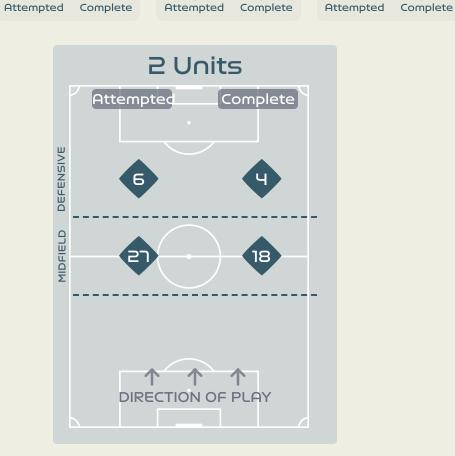
Republic of Ireland



5
5
)



Attempted Line Breaks 6	5
Inside Shape	16
Outside Shape	.9
Corside Shape	



20

14

רו

55

Λ

24

61

Attempted Line Breaks	33
Inside Shape	อา
Outside Shape	าร

Attempted Line Breaks

N

Line Breaks



					4 Units				3 Units			2 Units		Direction			Distribution Type		
#	Player	Line Breaks Attempted	Line Breaks Completed	Line Break Completion %	Attacking Line	Attacking Midfield Line	Midfield Line	Defensive Line	Attacking Line	Midfield Line	Defensive Line	Midfield Line	Defensive Line	Through	Around	Over	Pass	Cross	Ball Progression
18	ARNOLD Mackenzie	6	2	33%	0	0	0	0	4	1	0	1	0	0	0	6	6	0	0
5	VINE Cortnee	2	1	50%						1		1		1		1	1		1
7	CATLEY Steph	12	6	50%					1	4		6	1		5	7	9	2	1
9	FOORD Caitlin	4	2	50%							1	2	1	4			3		1
11	FOWLER Mary	7	6	85%						3	2	2		4	3		7		
14	KENNEDY Alanna	13	10	76%			1		2	3		7		3	3	7	13		
15	HUNT Clare	8	4	50%	1				1	1		3	2	1	2	5	8		
16	RASO Hayley	4	2	50%						1		2	1	2	1	1	4		
19	GORRY Katrina	15	6	40%		1		1	3	2	1	7		5	5	5	14	1	
21	CARPENTER Ellie	14	8	57%					5	5		3	1		7	7	13		1
23	COONEY-CROSS Kyra	13	8	61%				1		2	1	8	1	3	1	9	13		
4	POLKINGHORNE Clare																		
10	VAN EGMOND Emily	4	2	50%		1				1	1		1	2		2	4		

Line Breaks

						4 Units				3 Units			2 Units		Direction			Distribution Type		
#	Player	Line Breaks Attempted	Line Breaks Completed	Line Break Completion %	Attacking Line	Attacking Midfield Line	Midfield Line	Defensive Line	Attacking Line	Midfield Line	Defensive Line	Midfield Line	Defensive Line	Through	Around	Over	Pass	Cross	Ball Progression	
1	BROSNAN Courtney	14	7	50%			1		11			2			1	13	14			
4	QUINN Louise	2							1		1				1	1	2			
5	FAHEY Niamh	11	7	63%					3	5	1	2		2	3	6	11			
6	CONNOLLY Megan	15	7	46%	1				6	3	1	4		5	1	9	13	2		
8	LITTLEJOHN Ruesha	4	4	100%		1			2			1		2	1	1	4			
10	OSULLIVAN Denise	5	4	80%						2	1	2		3	1	1	5			
11	McCABE Katie	21	12	57%			1		1	6	1	11	1	1	3	17	19	2		
14	PAYNE Heather	13	5	38%					5	3	1	2	2	1	4	8	9	2	2	
17	FARRELLY Sinead	3	2	66%					1		1	1		2	1		3			
18	CARUSA Kyra	2								1	1			2			2			
20	SHEVA Marissa	1	1	100%					1							1	1			
15	QUINN Lucy	4	3	75%						1	1		2	3	1		4			
19	LARKIN Abbie	5	2	40%			1			1	1	2		1	2	2	3	1	1	
22	ATKINSON Isibeal	3	1	33%					1	1			1		1	2	3			

Passing Networks

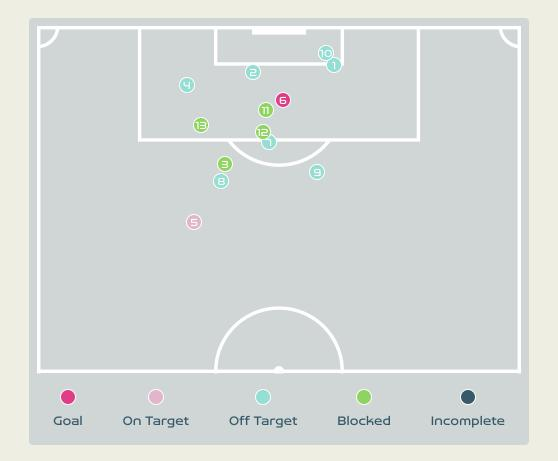


#	Passes From \downarrow to \rightarrow	ARNOLD	VINE	CATLEY	FOORD	FOWLER	KENNEDY Alanna	HUNT Clare	RASO Hayley	GORRY	CARPENTER	COONEY- CROSS	POLKINGHORNE	VAN EGMOND Emily	Тор	5 Player to Player P	yer to Player Passers	
"		Mackenzie	Cortnee	Steph	Caitlin	Mary				Katrina	Ellie	Kyra	Clare		Player	Passed To	% of Total Team Passes	
18	ARNOLD Mackenzie		0	1			9	7			3	1			HUNT	KENNEDY	7.7%	
5	VINE Cortnee	0		2	3	3				3		2			Clare	Alanna	7.770	
7	CATLEY Steph	0	3		3	2	9	2	1	3		5			KENNEDY Alanna	Y HUNT Clare	7.4%	
9	FOORD Caitlin		1	1		2	1		1	1		1			KENNEDY	COONEY-	5%	
11	FOWLER Mary		4	4	0		1	1	2	4	2	1			Alanna	CROSS Kyra	576	
14	KENNEDY Alanna	4	3	9	2	1		27	3	9	1	18		1	HUNT Clare	GORRY Katrina	3.3%	
15	HUNT Clare	5	1	1	1	2	28		2	12	11	3	1		GORRY	CARPENTER Ellie	3.3%	
16	RASO Hayley		1	1	1	1	0	4		1	2	3		1	Katrina			
19	GORRY Katrina		2	3	2	1	8	6	2		12	3		2				
21	CARPENTER Ellie		2	1		2	3	4	5	5		2						
23	COONEY-CROSS Kyra		4	4	2	3	11	3	2	6	4		0	1				
4	POLKINGHORNE Clare						1					0						
10	VAN EGMOND Emily			1	1		2	2			1	1	0					

Passing Networks

#	Passes From \downarrow to \rightarrow	BROSNAN	QUINN	FAHEY		LITTLEJOHN			PAYNE	FARRELLY	CARUSA	SHEVA	QUINN	LARKIN	ATKINSON	Top 5 Player to Player Passers		assers
		Courtney	Louise	Niamh	Megan	Ruesha	Denise	Katie	Heather	Sinead	Kyra	Marissa	Lucy	Abbie	Isibeal	Player	Passed To	% of Total Team Passes
	BROSNAN Courtney		0	4	6	1		1	1	1						FAHEY	BROSNAN	4.6%
4	QUINN Louise	0		4	2			1					1			Niamh	Courtney	4.0 %
5	FAHEY Niamh	7	2		1	2	3		4		2		1			BROSNAN Courtney	CONNOLLY Megan	3.9%
6	CONNOLLY Megan	1	2	2		2	2	5	1			1			1	FARRELLY Sinead	PAYNE Heather	
8	LITTLEJOHN Ruesha		1	2	2		1	3	2			1	1					3.9%
10	OSULLIVAN Denise		1	4	3	1		2	5	4	2		1	2		CONNOLLY Megan	McCABE Katie	3.3%
11	McCABE Katie				3	2	3		2		1	2		1		OSULLIVAN Denise		3.3%
14	PAYNE Heather						3	1		3	1							
17	FARRELLY Sinead			2			3	2	6		0	0						
18	CARUSA Kyra		1		1		1		1	1		1	0					
20	SHEVA Marissa					1	1	1					0	0				
15	QUINN Lucy					2	1							1	0			
19	LARKIN Abbie							2	1				1		0			
22	ATKINSON Isibeal				2													

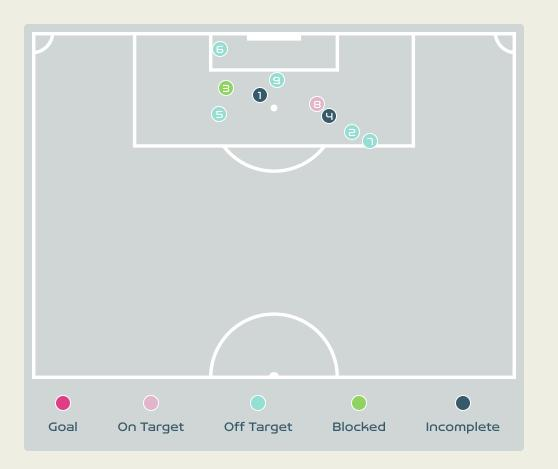








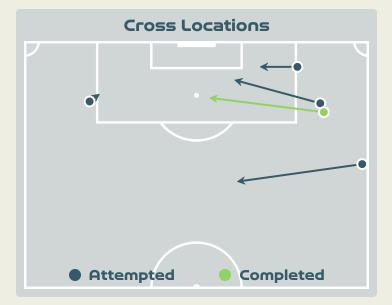
Time	Player	Outcome	Body Part	Delivery Type
16	15 HUNT Clare	Off Target	Head	Corner
27	16 RASO Hayley	Off Target	Head	Corner
34	9 FOORD Caitlin	Incomplete - Blocked	Right Foot	Ball Progression
35	9 FOORD Caitlin	Off Target	Left Foot	Pass
50	19 GORRY Katrina	On Target - Saved	Right Foot	Pass
51	7 CATLEY Steph	On Target - Goal	Left Foot	Penalty
52	11 FOWLER Mary	Off Target	Left Foot	Loose Ball
60	19 GORRY Katrina	Off Target	Right Foot	Loose Ball
67	19 GORRY Katrina	Deflected Off Target - Defensive Event	Right Foot	Ball Progression
67	9 FOORD Caitlin	Off Target	Head	Corner
81	19 GORRY Katrina	Incomplete - Blocked	Right Foot	Pass
81	9 FOORD Caitlin	Incomplete - Blocked	Left Foot	Cross
81	23 COONEY-CROSS Kyra	Incomplete - Blocked	Right Foot	Pass





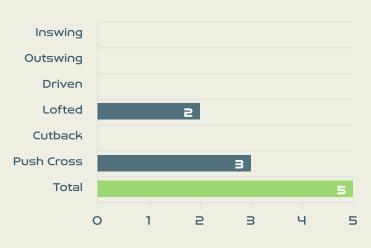
Time	Player	Outcome	Body Part	Delivery Type
30	18 CARUSA Kyra	Incomplete - Referee Event	Head	Cross
73	10 OSULLIVAN Denise	Off Target	Right Foot	Loose Ball
76	18 CARUSA Kyra	Incomplete - Blocked	Right Foot	Other
76	14 PAYNE Heather	Incomplete - Player On Ball Error	Left Foot	Loose Ball
90	6 CONNOLLY Megan	Deflected Off Target - Defensive Event	Right Foot	Freekick
91	8 LITTLEJOHN Ruesha	Off Target	Head	Corner
92	19 LARKIN Abbie	Off Target	Right Foot	Loose Ball
96	11 McCABE Katie	On Target - Saved	Right Foot	Pass
96	4 QUINN Louise	Off Target	Head	Other

Crosses (Open Play)





Delivery Type



Attempted Completed

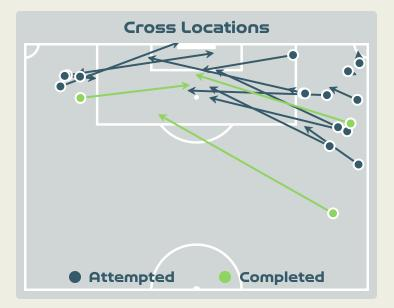
Most Crosses Attempted

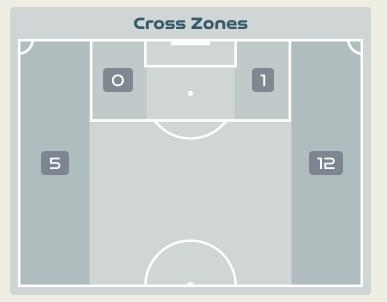




#	Player	Inswing	Outswing	Driven	Lofted	Cutback	Push Cross	Total Attempted
18	ARNOLD Mackenzie							
5	VINE Cortnee						1	1
7	CATLEY Steph							
9	FOORD Caitlin				1			1
11	FOWLER Mary							
14	KENNEDY Alanna							
15	HUNT Clare							
16	RASO Hayley							
19	GORRY Katrina							
21	CARPENTER Ellie				1		2	3
23	COONEY-CROSS Kyra							
4	POLKINGHORNE Clare							
10	VAN EGMOND Emily							

Crosses (Open Play)





Delivery Type Inswing З Outswing з Driven Lofted 9 Cutback Push Cross З Total 0 5 10 15 50

Attempted Completed

Most Crosses Attempted

B PAYNE Heather

RIGHT MIDFIELD



#	Player	Inswing	Outswing	Driven	Lofted	Cutback	Push Cross	Total Attempted
1	BROSNAN Courtney							
4	QUINN Louise							
5	FAHEY Niamh							
6	CONNOLLY Megan							
8	LITTLEJOHN Ruesha				1			1
10	OSULLIVAN Denise				2			2
11	McCABE Katie	2						2
14	PAYNE Heather		2		4			6
17	FARRELLY Sinead							
18	CARUSA Kyra							
20	SHEVA Marissa	1			1		1	3
15	QUINN Lucy						1	1
19	LARKIN Abbie		1		1		1	3
22	ATKINSON Isibeal							

Offering to Receive



% Made &

Received

43.8%

42.9%

43.5%

26.3%

35.3%

68.8%

59%

22.6%

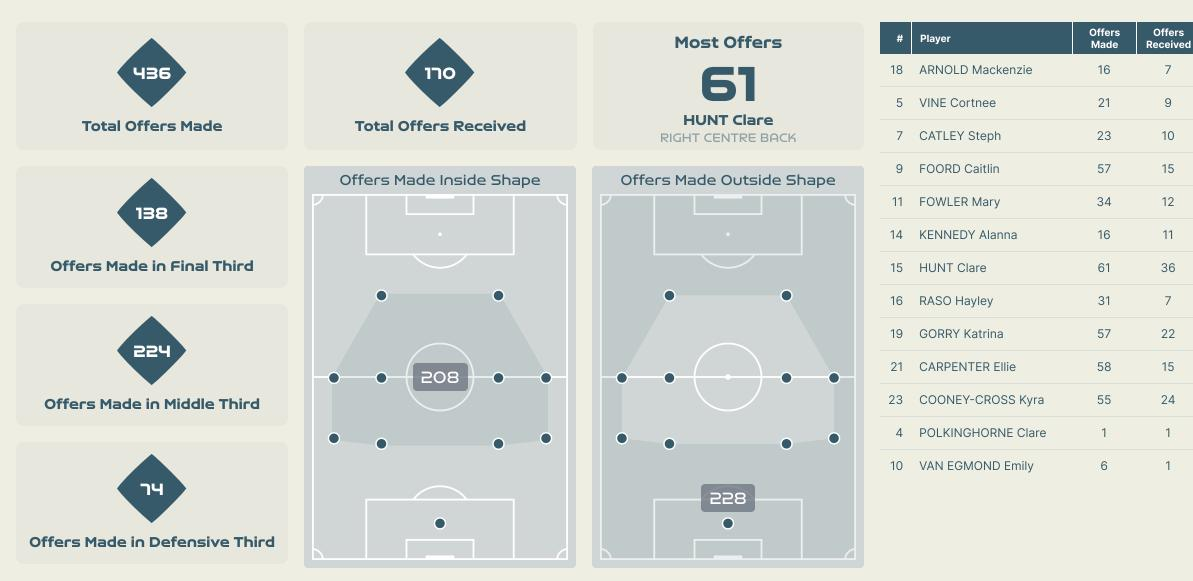
38.6%

25.9%

43.6%

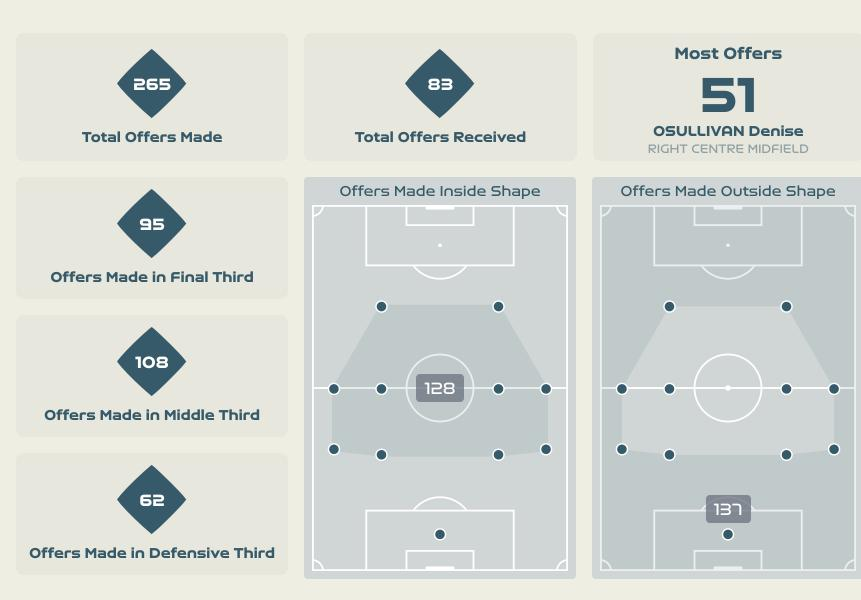
100%

16.7%



Offering to Receive





#	Player	Offers Made	Offers Received	% Made & Received
1	BROSNAN Courtney	8	4	50%
4	QUINN Louise	4	1	25%
5	FAHEY Niamh	9	4	44.4%
6	CONNOLLY Megan	13	5	38.5%
8	LITTLEJOHN Ruesha	31	9	29%
10	OSULLIVAN Denise	51	18	35.3%
11	McCABE Katie	28	11	39.3%
14	PAYNE Heather	24	11	45.8%
17	FARRELLY Sinead	24	5	20.8%
18	CARUSA Kyra	17	3	17.6%
20	SHEVA Marissa	28	4	14.3%
15	QUINN Lucy	12	4	33.3%
19	LARKIN Abbie	16	4	25%
22	ATKINSON Isibeal	0	0	0%

Movement to Receive



Movement Types by Phase All Movement Types **Movement Types Pitch Third Final Third Phase** In Front 14 68 In Between In Between FINAL THIRD Out to In Out to In 5 5 In to Out 3 פר 128 In to Out 285 In Behind 26 In Behind 0 10 20 30 40 51 61 11 81 91 101 75 **Progression Phase** In Front 100 In Between MIDDLE THIRD 51 Out to In 23 In to Out ד5 In Behind 41 0 10 20 30 40 51 61 11 81 91 101 27 **Top Ranked Players** Player Туре Movements **Build Up Phase** In Front 14 DEFENSIVE THIRD In Front 19 GORRY Katrina 41 In Between 55 Out to In O In Between 9 FOORD Caitlin 25 In to Out 162 Out to In 9 FOORD Caitlin 3 In Behind 39 96 0 10 20 30 40 51 61 11 81 91 101 In to Out 11 FOWLER Mary 3 In Behind 9 FOORD Caitlin 19

64

Out to In

In to Out

In Behind

20

23

4

3

9

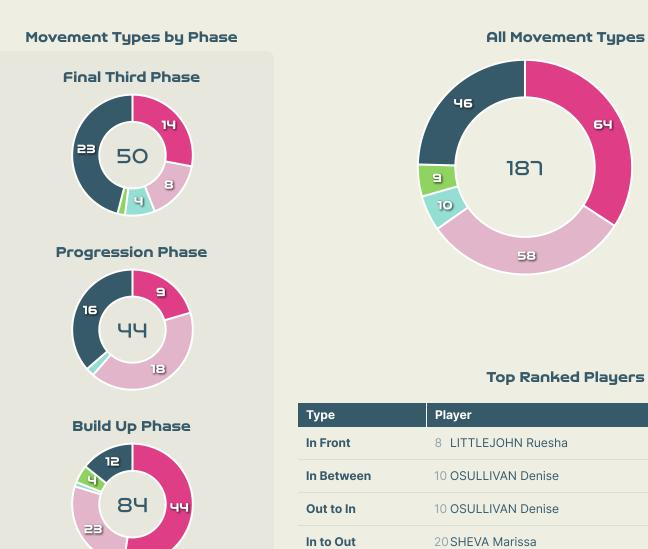
In Between

Movement to Receive

Republic of Ireland



Movement Types Pitch Third In Front 13 In Between FINAL THIRD Out to In 5 In to Out In Behind 18 ר 11 14 18 22 25 29 32 36 0 ч In Front 35 In Between MIDDLE THIRD Out to In In to Out In Behind 25 0 Ч 1 11 14 18 22 25 29 32 36 Movements In Front 16 DEFENSIVE THIRD In Between Out to In In to Out In Behind З ר 11 14 18 22 25 29 32 36 0 Ч



In Behind

18 CARUSA Kyra

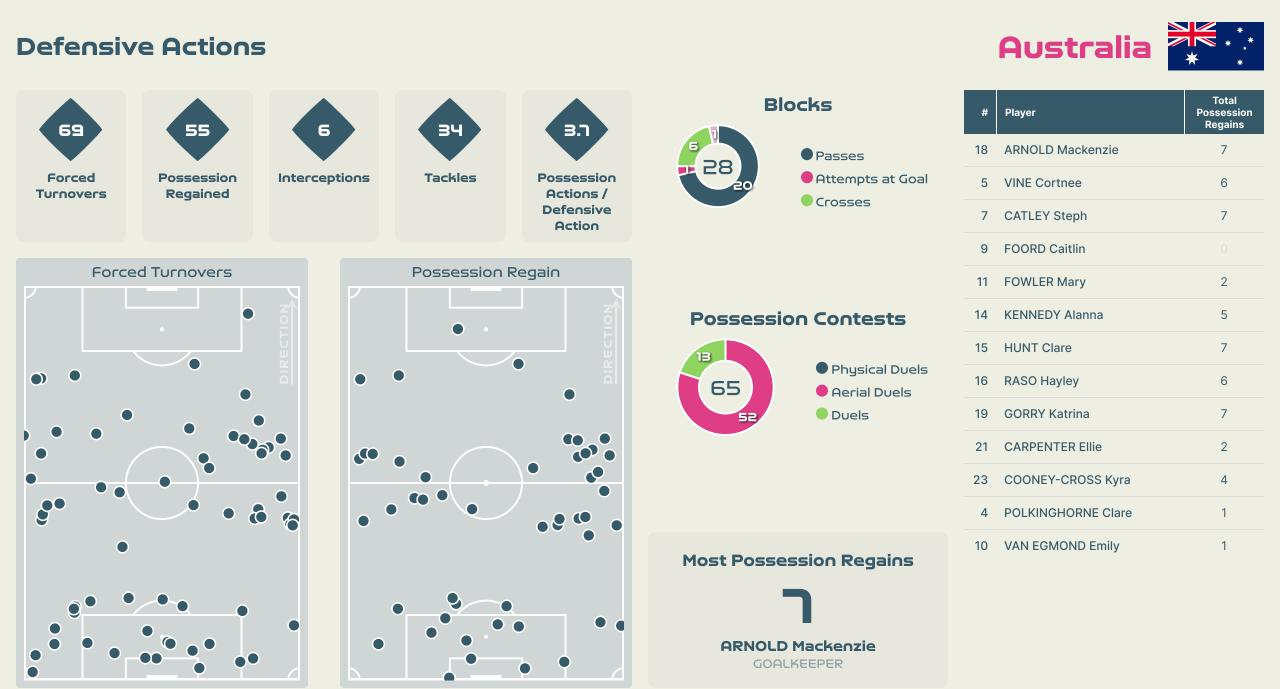


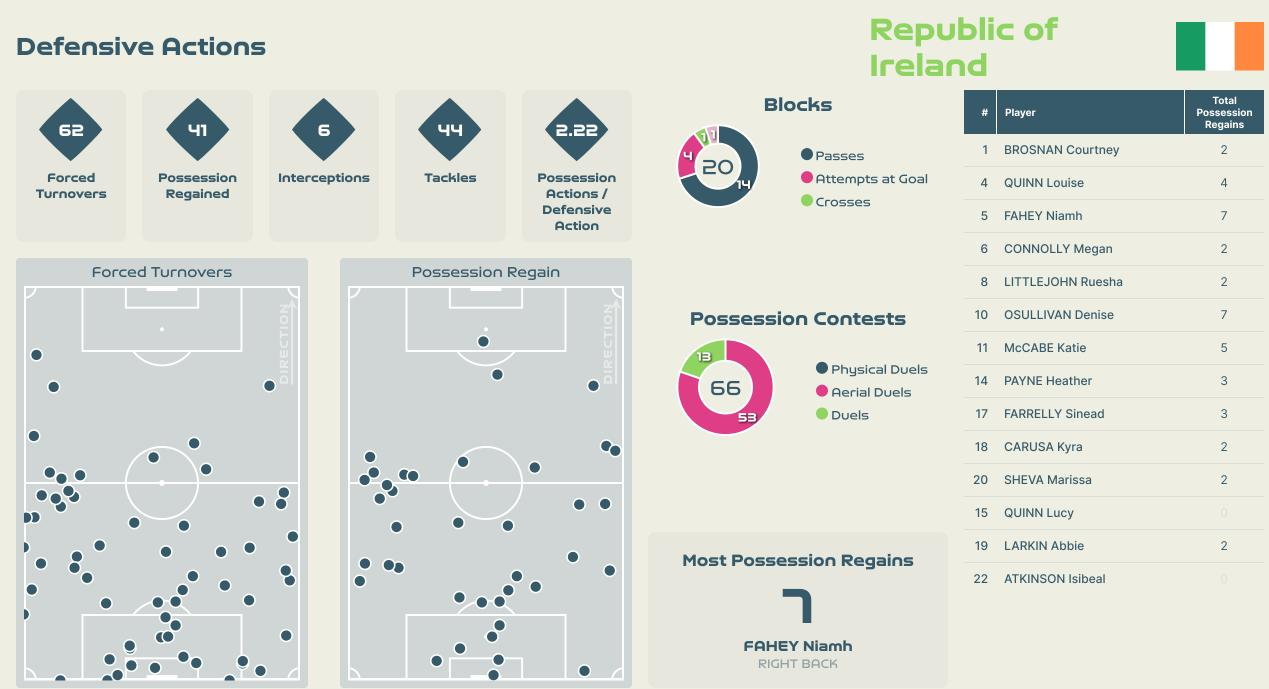
•

OUT OF POSSESSION

Australia v Republic of Ireland

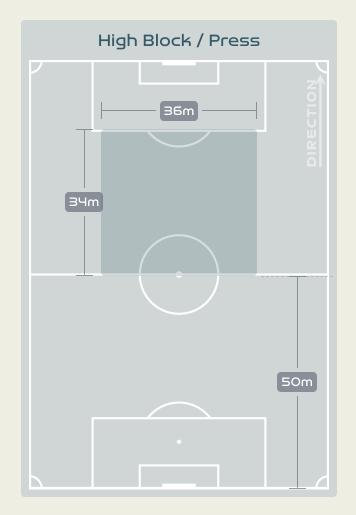
· · · • • • • 🛉 • • • • • • •

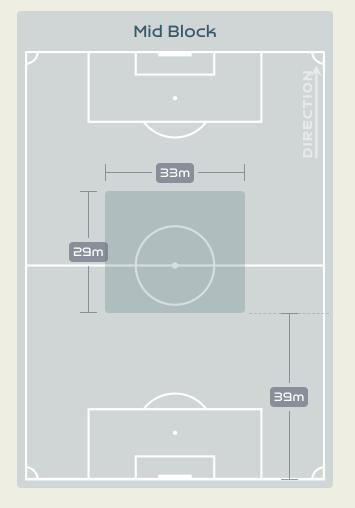


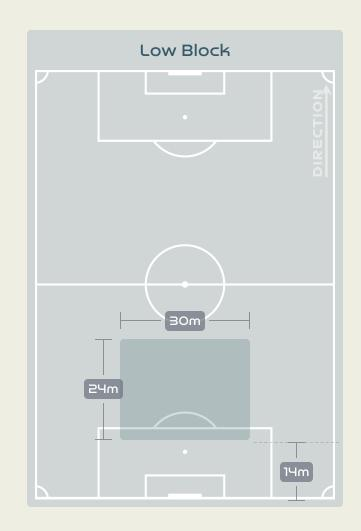


Defensive Line Height & Team Length

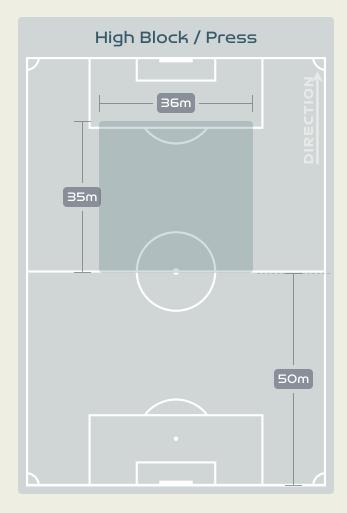


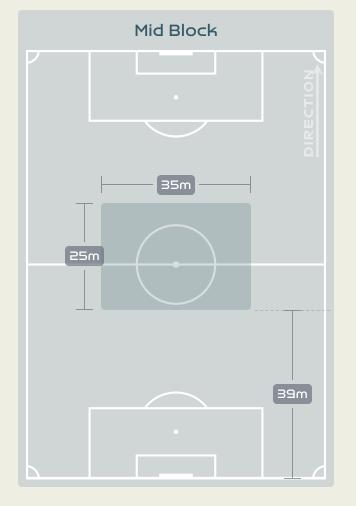


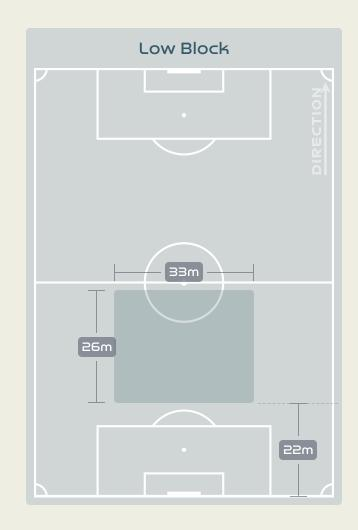




Defensive Line Height & Team Length

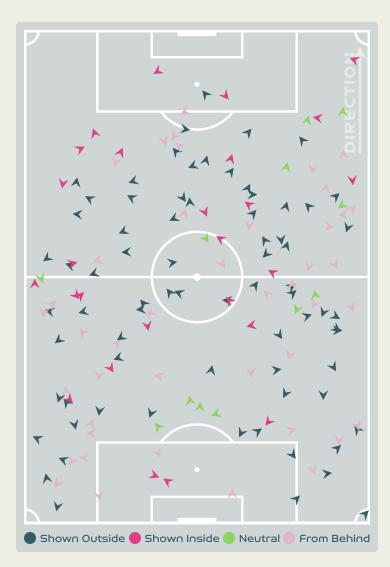






Defensive Pressure

Australia





Pressures

LITTLEJOHN Ruesha

LEFT CENTRE MIDFIELD

Pressures

GORRY Katrina

RIGHT CENTRE MIDFIELD







•

GOALKEEPING

Australia v Republic of Ireland

· · · · · · · · 📥 · · · · · · ·

Goalkeeping Involvement



Australia GK Involvement Timeline

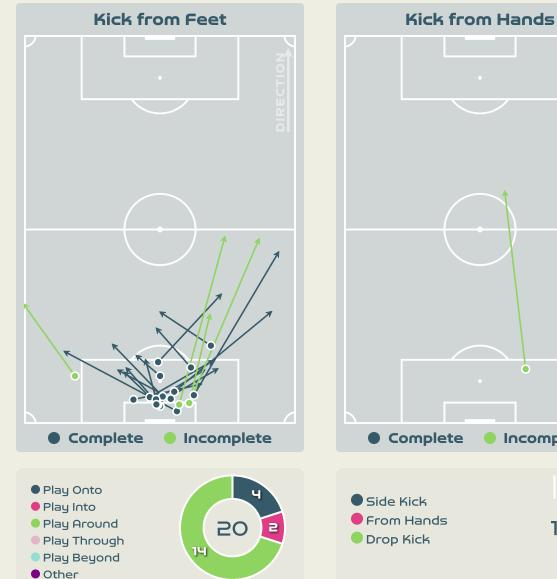


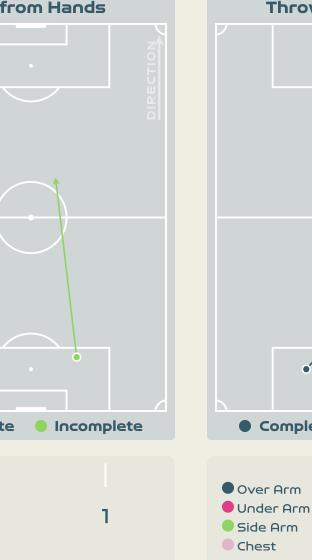
Republic of Ireland GK Involvement Timeline

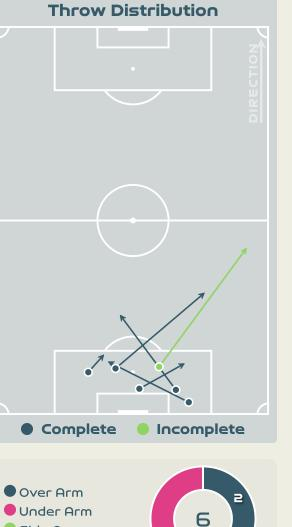


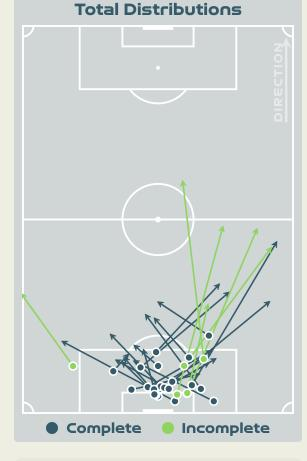
Goalkeeping Distribution







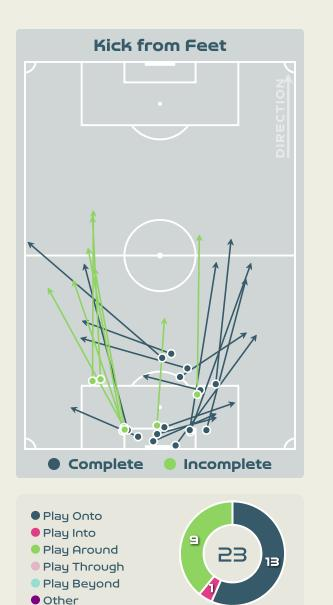




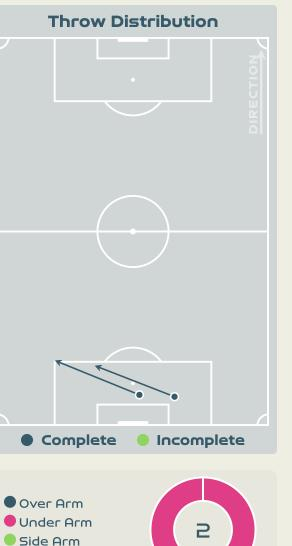


Goalkeeping Distribution

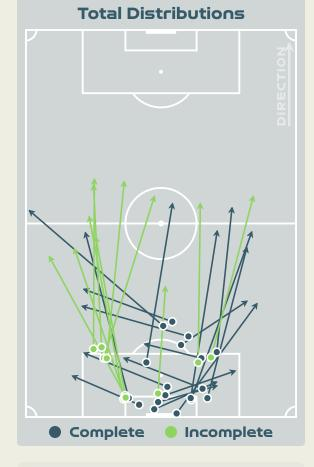
Republic of Ireland







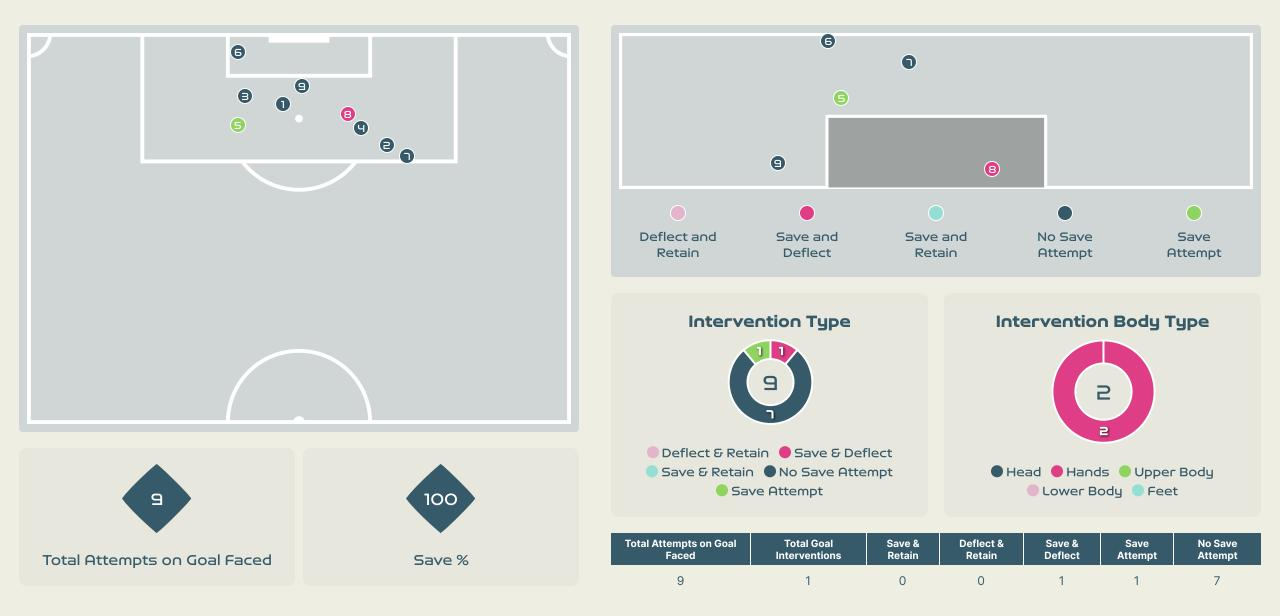
Chest



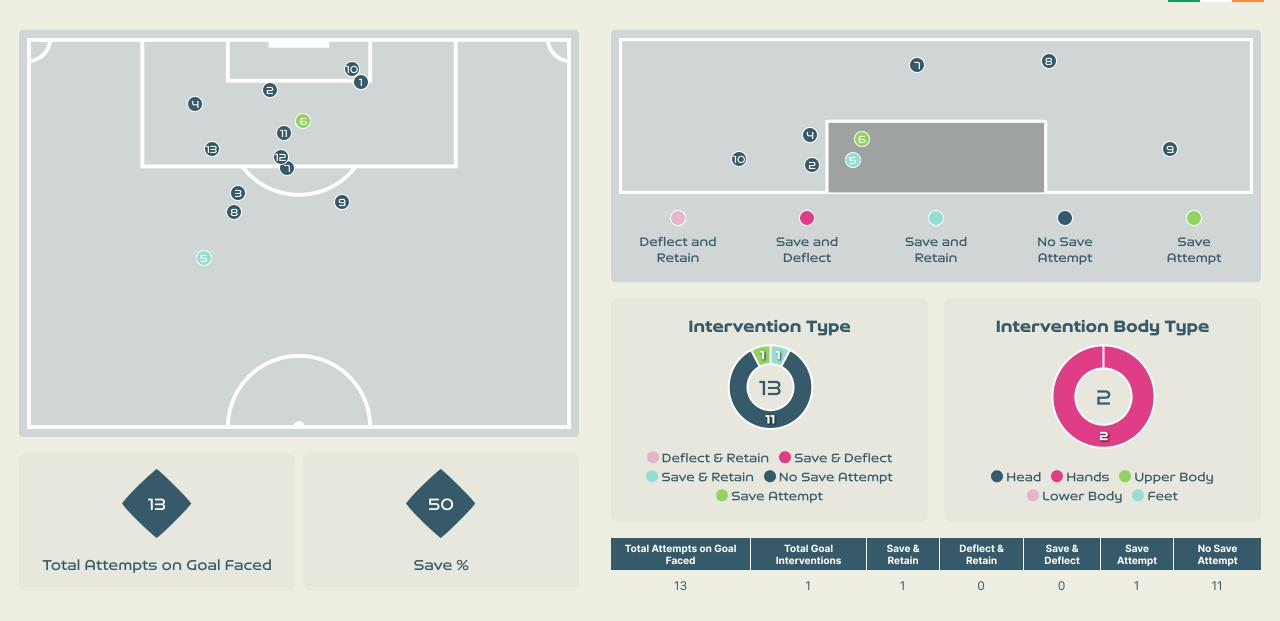


Goal Prevention



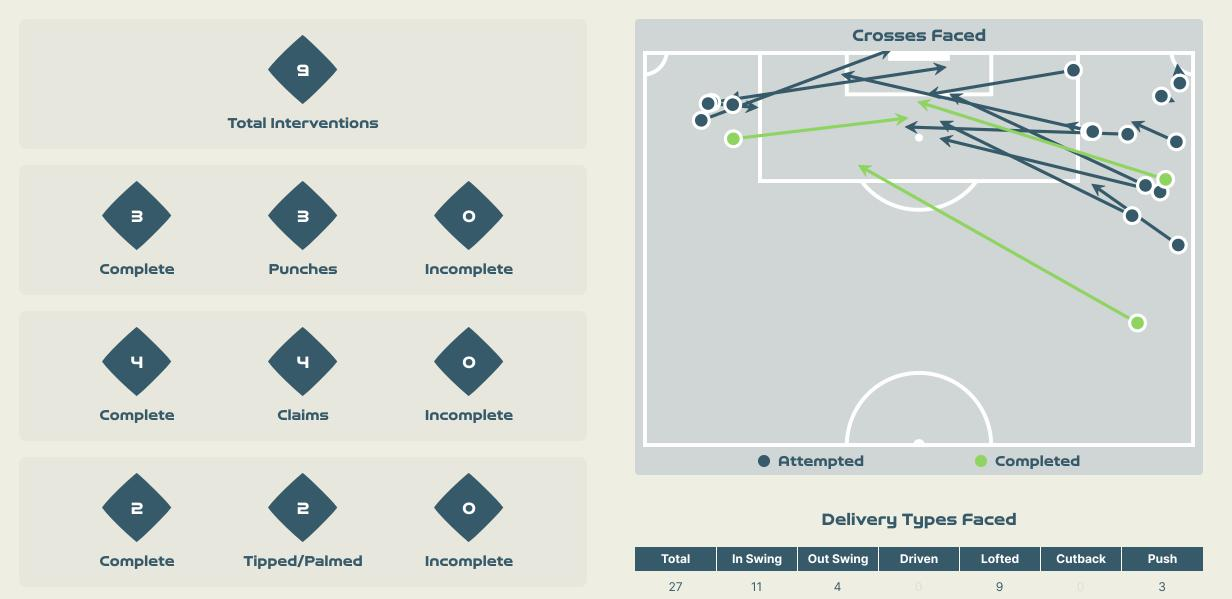


Goal Prevention



Aerial Control





Aerial Control

Republic of Ireland

5

3



14

6



· · · • • • • 🔹 🔹 • • • • • • •

SET PLAYS

Australia v Republic of Ireland

· · · · · · · · 🛉 · · · · · · ·

Set Plays - Corners

Indirect

Direct (off target)



Australia

Republic of Ireland

1

1

		Corners - First Contact	Delivery Type	From Left Side	From Right Side	Total
3	B		Direct to Area	3	3	6
Total Se	et Plays		Short			
			Edge of Penalty Area			
9			Delivery Style			Total
Total Free Kicks	Total Penalties		Inswing			4
			Outswing			
			Driven			
6	22	Australia Republic of Ireland				
Total Corners	Total Throw Ins					
			То	p 5 Player First	Contacts	
Free H	(icks		Player	Tean	ı	Total
Гуре Total		First Contacts on Australia Crosses	FAHEY Niamh	2		
Direct	8		FOORD Caitlin Australia			1
Direct (on target)			HUNT Clare	1		

By Australia

З

1

By Republic of Ireland

RASO Hayley

FARRELLY Sinead

З

Set Plays - Corners

12

Total Free Kicks

ר

Total Corners

45

Total Set Plays

0

Total Penalties

26

Total Throw Ins

Delivery Type	From Left Side	From Right Side	Total
Direct to Area	2	5	7
Short			
Edge of Penalty Area			

Delivery Style	Total
Inswing	7
Outswing	
Driven	

Free Kicks										
Туре	Total									
Direct	12									
Direct (on target)										
Direct (off target)	1									
Indirect										



First Contacts on Republic of Ireland										
Crosses										
	Ч									
By Republic of Ireland	By Australia									

Top 5 Player First Contacts												
Player	Team	Total										
ARNOLD Mackenzie	Australia	2										
LITTLEJOHN Ruesha	Republic of Ireland	1										
KENNEDY Alanna	Australia	1										
HUNT Clare	Australia	1										



· · · • • • • 🔹 🔹 • • • • • • •

INDIVIDUAL DATA IN POSSESSION

Australia v Republic of Ireland

· · · · · · · · 📥 · · · · · · ·

In Possession - Distributions



#	Player	Passes Attempted	Passes Completed	Pass Completion %	Switches of Play	Crosses Attempted	Crosses Completed	Line Breaks Attempted	Line Breaks Completed	Line Break Completion %	Ball Progressions	Take Ons	Step Ins	Attempts at Goal	Goals
18	ARNOLD Mackenzie	27	21	78%	0	0	0	6	2	33%	0	0	0	0	0
5	VINE Cortnee	17	13	76%		1		2	1	50%	2	2			
7	CATLEY Steph	39	34	87%		5	2	12	6	50%	1		1	1	1
9	FOORD Caitlin	12	8	67%		1		4	2	50%	7	5	2	4	
11	FOWLER Mary	22	19	86%				7	6	85%	1	1		1	
14	KENNEDY Alanna	81	78	96%				13	10	76%	3		3		
15	HUNT Clare	72	67	93%				8	4	50%				1	
16	RASO Hayley	22	15	68%				4	2	50%	2	2		1	
19	GORRY Katrina	55	41	75%		3		15	6	40%	7	1	6	4	
21	CARPENTER Ellie	51	37	73%		3	1	14	8	57%	1	1			
23	COONEY-CROSS Kyra	47	40	85%	1	1	1	13	8	61%	3	1	2	1	
4	POLKINGHORNE Clare	1	1	100%											
10	VAN EGMOND Emily	10	8	80%				4	2	50%					

In Possession - Offers & Receptions



			Offer movement types											
# Player	Total Offers	In Front	In Between	Out to In	In to Out	In Behind	No Movement	Offers Received						
18 ARNOLD Mackenzie	16						16	7						
5 VINE Cortnee	21	2	3		1	11	4	9						
7 CATLEY Steph	23	8	1	1		4	9	10						
9 FOORD Caitlin	57	5	25	3		19	5	15						
11 FOWLER Mary	34	8	19		3	2	2	12						
14 KENNEDY Alanna	16					2	14	11						
15 HUNT Clare	61	6				1	54	36						
16 RASO Hayley	31	7	3			16	5	7						
19 GORRY Katrina	57	41	8	1	1	2	4	22						
21 CARPENTER Ellie	58	19	6	1	1	6	25	15						
23 COONEY-CROSS Kyra	55	32	5	1	1	4	12	24						
4 POLKINGHORNE Clare	1						1	1						
10 VAN EGMOND Emily	6		5			1		1						

In Possession - Distributions

#	Player	Passes Attempted	Passes Completed	Pass Completion %	Switches of Play	Crosses Attempted	Crosses Completed	Line Breaks Attempted	Line Breaks Completed	Line Break Completion %	Ball Progressions	Take Ons	Step Ins	Attempts at Goal	Goals
1	BROSNAN Courtney	29	18	62%	0	0	0	14	7	50%	0	0	0	0	0
4	QUINN Louise	10	8	80%				2						1	
5	FAHEY Niamh	26	22	85%	1			11	7	63%	1		1		
6	CONNOLLY Megan	26	17	65%	2	4		15	7	46%				1	
8	LITTLEJOHN Ruesha	15	13	87%	1	1		4	4	100%	2	1	1	1	
10	OSULLIVAN Denise	31	26	84%		2		5	4	80%	1		1	1	
11	McCABE Katie	36	22	61%	1	7	2	21	12	57%	2	1	1	1	
14	PAYNE Heather	27	15	56%		6	1	13	5	38%	3	2	1	1	
17	FARRELLY Sinead	16	14	88%				3	2	66%					
18	CARUSA Kyra	13	6	46%				2			2	2		2	
20	SHEVA Marissa	8	3	38%		3	1	1	1	100%					
15	QUINN Lucy	5	4	80%		1		4	3	75%	1	1			
19	LARKIN Abbie	7	4	57%		3		5	2	40%	1		1	1	
22	ATKINSON Isibeal	4	2	50%				3	1	33%					

In Possession - Offers & Receptions

Republic of Ireland

				Offer movement types												
#	Player	Total Offers	In Front	In Between	Out to In	In to Out	In Behind	No Movement	Offers Received							
1	BROSNAN Courtney	8						8	4							
4	QUINN Louise	4						4	1							
5	FAHEY Niamh	9	1					8	4							
6	CONNOLLY Megan	13	6				1	6	5							
8	LITTLEJOHN Ruesha	31	20	9			1	1	9							
10	OSULLIVAN Denise	51	17	23	4	2	3	2	18							
11	McCABE Katie	28	7	3			6	12	11							
14	PAYNE Heather	24	5		1		6	12	11							
17	FARRELLY Sinead	24	6	4	3	1	3	7	5							
18	CARUSA Kyra	17		3		1	9	4	3							
20	SHEVA Marissa	28		12	2	3	7	4	4							
15	QUINN Lucy	12	2	2			5	3	4							
19	LARKIN Abbie	16		2		2	5	7	4							
22	ATKINSON Isibeal															



· · · • • • • 🔹 🔹 • • • • • • •

INDIVIDUAL DATA OUT OF POSSESSION

· · · · · · · · 📥 · · · · · · ·

Out of Possession



#	Player	Tackles Made / Won	Blocks	Interceptions	Pressing Direct	Pressing Indirect	Duels Won - Aerial	Duels Won - Physical	Possession Contests won	Clearances	Loose Ball Receptions	Pushing On	Pushing On into Pressing	Possession Regains	Possession Interrupted
18	ARNOLD Mackenzie	0 / 0	0	0	0	0	0	0	0	0	4	0	0	7	0
5	VINE Cortnee	4 / 0	2	1	3	14	3		3	2	1	14	7	6	1
7	CATLEY Steph	2 / 1	8		5	7	1		1	5	6	12	3	7	7
9	FOORD Caitlin	3 / 0	1		2	25	1		2		3	16	9		2
11	FOWLER Mary	3 / 2	2		4	12	2		4	1	3	17	6	2	
14	KENNEDY Alanna	2 / 1	1	1	2	1	6		6	7	4	9	2	5	7
15	HUNT Clare	1 / 0	2	1	6	4	4		4	7	10	8	2	7	6
16	RASO Hayley	6/3	4		8	17	2		4	2	7	13	8	6	3
19	GORRY Katrina	8 / 2	5	2	12	9	2		3	2	14	16	6	7	3
21	CARPENTER Ellie	3 / 0	2	1	5	6	2		2	7	5	10	5	2	6
23	COONEY-CROSS Kyra	2/2	1		1	6	3		3		10	16	3	4	
4	POLKINGHORNE Clare		1		1	1				4		1	1	1	2
10	VAN EGMOND Emily		1		1	3	1		1	1	3			1	1

Out of Possession

#	Player	Tackles Made / Won	Blocks	Interceptions	Pressing Direct	Pressing Indirect	Duels Won - Aerial	Duels Won - Physical	Possession Contests won	Clearances	Loose Ball Receptions	Pushing On	Pushing On into Pressing	Possession Regains	Possession Interrupted
1	BROSNAN Courtney	0 / 0	0	0	0	0	0	0	0	0	7	0	0	2	0
4	QUINN Louise	2 / 1	3		1	4	6		6	7	2	8	2	4	6
5	FAHEY Niamh		2	1	4	5			2	8	5	17	4	7	4
6	CONNOLLY Megan	1 / 0	2	1		6				3	2	7		2	3
8	LITTLEJOHN Ruesha	8 / 1	3		14	23	2		2		6	32	20	2	1
10	OSULLIVAN Denise	10 / 4	2	1	7	37	2		2	1	11	42	17	7	4
11	McCABE Katie	4 / 1	3	3	12	28	1		2	7	8	28	19	5	7
14	PAYNE Heather	7 / 0	1		8	10				7	4	18	11	3	5
17	FARRELLY Sinead	6/3			5	14	4		5	3	5	24	11	3	4
18	CARUSA Kyra	1 / 1			8	19	2		4		2	15	7	2	
20	SHEVA Marissa	4 / 1	3		6	16					3	17	9	2	2
15	QUINN Lucy					6	2		2		1	5	3		
19	LARKIN Abbie	1 / 1	2		2	9					5	8	5	2	1
22	ATKINSON Isibeal					2					2	1	1		



· · · • • • • 🔹 🔹 • • • • • • •

INDIVIDUAL DATA PHYSICAL

Australia v Republic of Ireland

· · · · · · · · 📥 · · · · · · ·

Physical Data



#	Player	Total Distance (m)	Zone 1: 0-7 km/h (m)	Zone 2: 7-13km/h (m)	Zone 3: 13-19km/h (m)	Zone 4: 19-23km/h (m)	Zone 5: 23+ km/h (m)	High Speed Runs (Zone 4)	Sprints (Zone 5)	Top Speed (km/h)
18	ARNOLD Mackenzie	4795.7	3398.2	1175.9	204.8	16.8		24.0	2.0	23.8
5	VINE Cortnee	7981.8	2814.4	2742.5	1554.9	517.2	352.8	147.0	54.0	30.8
7	CATLEY Steph	10268.2	3288.9	3679.1	2564.0	525.7	210.5	188.0	40.0	27.1
9	FOORD Caitlin	10178.3	3614.3	3725.2	2126.2	460.1	252.4	165.0	44.0	29.8
11	FOWLER Mary	9988.7	2874.7	3888.6	2563.1	555.4	106.9	200.0	38.0	28.0
14	KENNEDY Alanna	9545.1	3474.4	3231.0	2417.8	340.8	81.1	197.0	28.0	28.5
15	HUNT Clare	9524.6	3266.9	3705.1	2143.0	303.8	104.8	170.0	25.0	28.2
16	RASO Hayley	10802.8	3286.2	3328.3	3280.8	650.3	257.1	249.0	55.0	30.0
19	GORRY Katrina	10407.5	3134.7	3744.6	2870.4	481.9	174.8	208.0	44.0	27.7
21	CARPENTER Ellie	9703.7	3219.7	3585.5	1966.0	544.4	388.1	159.0	49.0	28.5
23	COONEY-CROSS Kyra	10270.6	3314.3	4120.6	2245.1	449.9	141.7	181.0	35.0	27.6
4	POLKINGHORNE Clare	1031.8	444.2	300.6	254.8	19.9	12.3	20.0	2.0	25.7
10	VAN EGMOND Emily	2168.0	723.7	675.3	585.1	111.9	71.8	46.0	11.0	25.7

Physical Data

#	Player	Total Distance (m)	Zone 1: 0-7 km/h (m)	Zone 2: 7-13km/h (m)	Zone 3: 13-19km/h (m)	Zone 4: 19-23km/h (m)	Zone 5: 23+ km/h (m)	High Speed Runs (Zone 4)	Sprints (Zone 5)	Top Speed (km/h)
1	BROSNAN Courtney	6077.8	4599.1	1197.3	244.3	37.1		32.0	4.0	22.3
4	QUINN Louise	9513.1	3777.6	3468.5	1806.5	396.7	63.7	161.0	29.0	25.7
5	FAHEY Niamh	9305.4	3507.2	3625.4	1660.1	442.9	69.8	143.0	34.0	25.8
6	CONNOLLY Megan	9203.8	3370.4	3644.7	1857.3	234.7	96.6	157.0	22.0	26.5
8	LITTLEJOHN Ruesha	10802.7	3315.3	4854.7	2110.8	394.3	127.5	157.0	37.0	26.6
10	OSULLIVAN Denise	10803.1	3420.3	3941.0	2784.0	582.3	76.7	209.0	44.0	26.5
11	McCABE Katie	9848.0	3289.2	3184.8	2550.6	564.3	259.0	184.0	46.0	29.0
14	PAYNE Heather	10496.9	3350.6	3823.0	2339.8	694.9	288.7	189.0	55.0	29.7
17	FARRELLY Sinead	7769.6	2104.8	3020.1	2180.9	382.3	80.8	168.0	25.0	26.5
18	CARUSA Kyra	9233.0	3038.6	3616.5	1894.6	543.8	140.3	166.0	43.0	27.6
20	SHEVA Marissa	8026.1	2237.7	2905.5	2138.2	477.6	267.3	173.0	44.0	28.0
15	QUINN Lucy	3281.1	1160.5	1061.4	753.3	219.2	86.9	61.0	16.0	27.2
19	LARKIN Abbie	3527.3	1189.8	1083.2	849.0	315.7	89.6	65.0	20.0	28.3
22	ATKINSON Isibeal	1080.1	328.0	355.7	311.8	58.6	25.9	23.0	7.0	25.2



· · · • • • • • 🔹 • • • • • • •