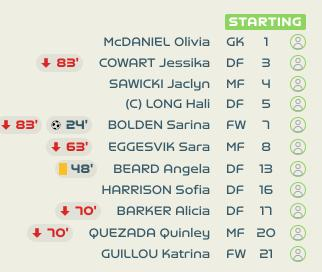


# New Zealand O – 1 Philippines

Group A – Match 17 25 July 2023 17:30 Kick Off Sky Stadium

### POST MATCH SUMMARY REPORT





#### SUBSTITUTES

		JOTA Kaiya	GK	18	8
	FON	NTANILLA Kiara	GK	55	8
		CESAR Malea	DF	5	8
+	'סר	ANNIS Tahnai	MF	6	8
<b>†</b> 63'	FLF	NIGAN Isabella	FW	9	8
	McDf	ANIEL Chandler	FW	10	8
	CAST	ANEDA Anicka	MF	11	8
1	83'	BUGAY Ryley	MF	12	8
	S	ERRANO Meryll	MF	14	8
<b>†</b> 83	FR	RILLES Carleigh	FW	15	8
יסר י	RAN	DLE Dominique	DF	19	8
		BONTA Reina	DF	23	8





#### Match Summary – Teams



#### STARTING

$\bigcirc$	21	GK	ESSON Victoria
$\bigcirc$	5	MF	PERCIVAL Ria (C) 🛛 🖊 83'
8	Ч	DF	BOTT C.J.
8	6	MF	STEINMETZ Malia
8	٦	DF	RILEY Ali
$\bigcirc$	12	MF	HASSETT Betsy 🔰 46'
$\bigcirc$	13	DF	STOTT Rebekah
8	14	DF	BOWEN Katie
8	16	FW	HAND Jacqui
$\bigcirc$	רו	FW	WILKINSON Hannah 🧧 42'
$(\underline{\circ})$	50	FW	RILEY Indiah-Paige 🕴 46'

#### SUBSTITUTES

- 🙁 1 GK NAYLER Erin
- 🙁 23 GK LEAT Anna
- 🙁 3 DF BUNGE Claudia
- 🙁 5 DF FOSTER Michaela
- 8 MF CLEVERLEY Daisy
- 🙁 9 FW RENNIE Gabi
- 🙁 10 MF LONGO Annalie 🕇 46'
- 🙁 11 MF CHANCE Olivia 🕇 46'
- 15 FW SATCHELL Paige
- 🙁 18 MF JALE Grace 🕇 83'
- III DF ANTON Elizabeth
- 22 FW CLEGG Milly





#### Match Summary – Key Statistics





Possession



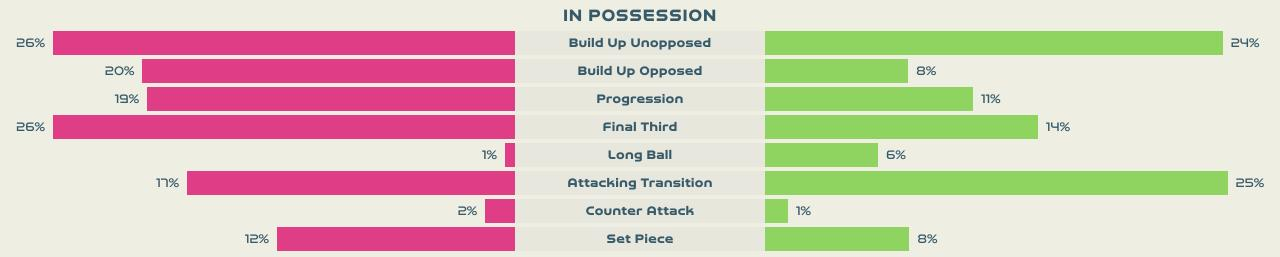
Total	59%	16.4%	24.6%	Total
0	Goals			1
16 (4)	Attempts at Goal (On Ta	-get)		닉 (2)
538 (418)	Total Passes (Complet	e)		240 (124)
78 %	Pass Completion %			52 %
120	Completed Line Breal	íS		ЧЗ
12	Defensive Line Break	S		1
140	Receptions in the Final	hird		50
39	Crosses			5
50	Ball Progressions			З
125 (32)	Defensive Pressures Applied (Dire	ect Pressures)		278 (63)
ד5	Forced Turnovers			115
125	Second Balls			95
109.1 km	Total Distance Covere	٤d		113.8 km
4.4 km	Zone 4 – Low Speed Sprinting:	19-23km/h		5.2 km

25 July 2023 – Sky Stadium – 17:30

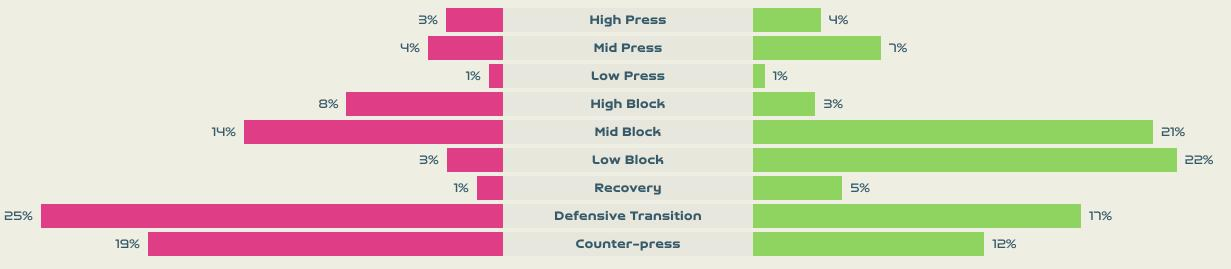


#### Phases of Play





**OUT OF POSSESSION** 





•

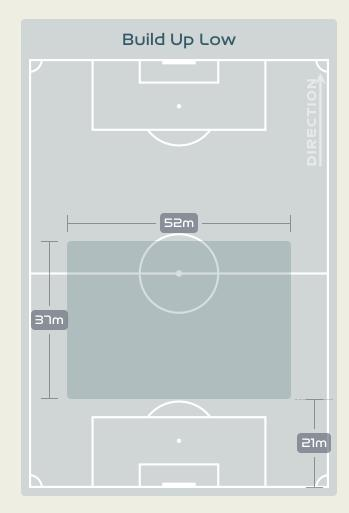
## **IN POSSESSION**

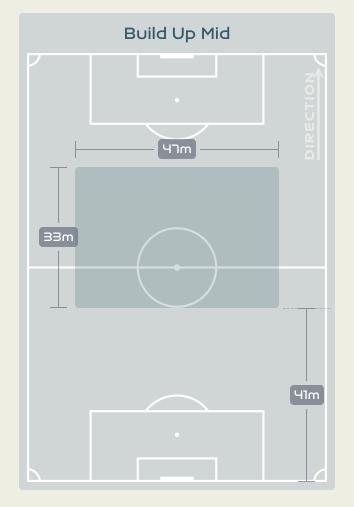


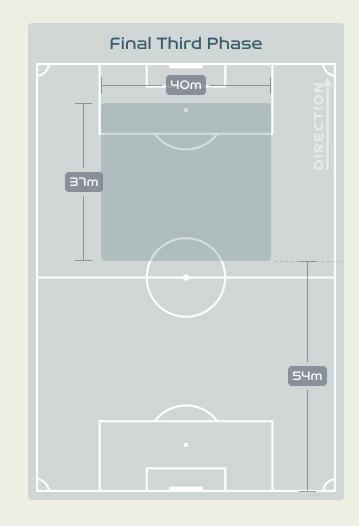
· · · • • • • 📥 • • • • • • •

#### In Possession Line Height & Team Length



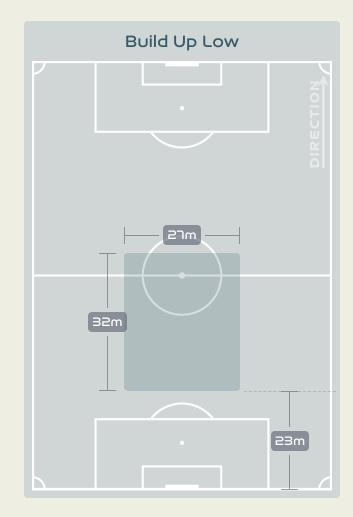


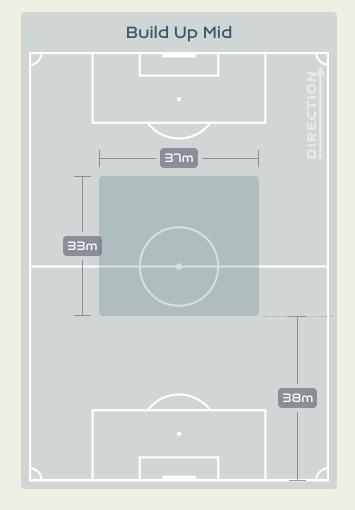


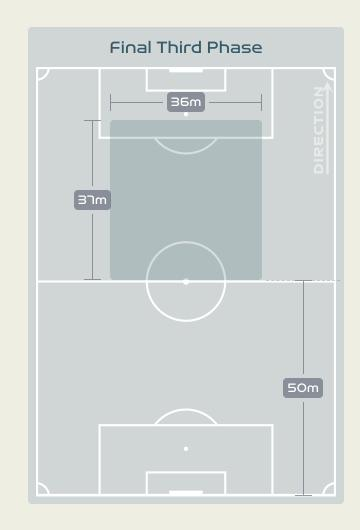


#### In Possession Line Height & Team Length









Attempted Line Breaks

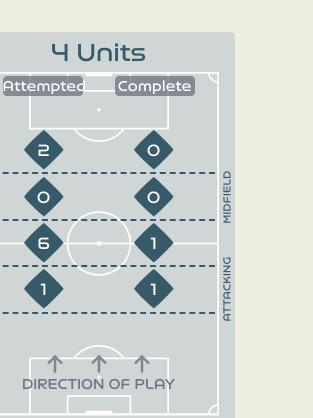
188

#### Line Breaks

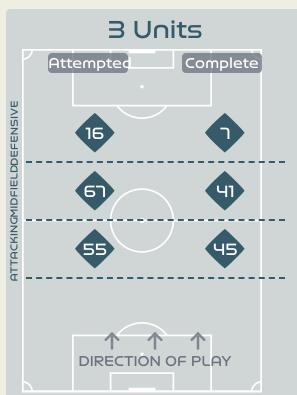


DEFENSIVE

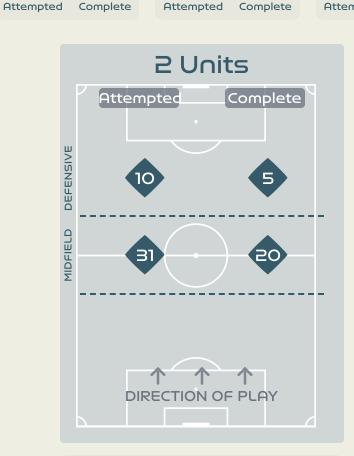
ADVANCED MIDFIELD



5
3



Attempted Line Breaks 138	3
Inside Shape	З
Outside Shape 6	5



Attempted Line Breaks	ฯา
Inside Shape	30
Outside Shape	בב

0

Ч1

26

61

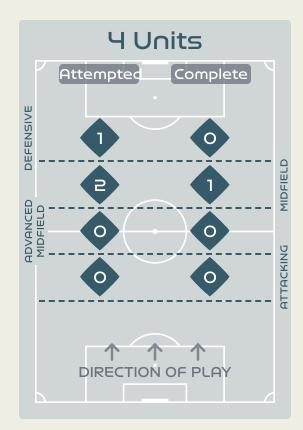
55



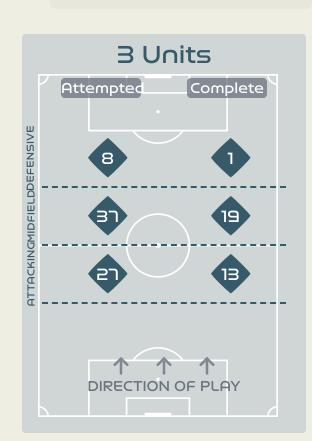
Attempted Line Breaks

#### Line Breaks

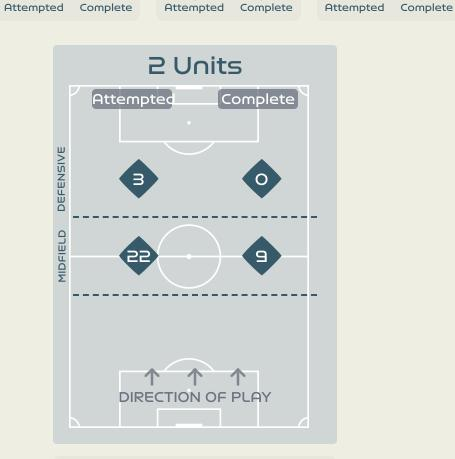
Philippines



Attempted Line Breaks	З
Inside Shape	ı
Outside Shape	5



Attempted Line Breaks	בר
Inside Shape	55
Outside Shape	רב



12

18

6

12

Λ

סר

25

Attempted Line Breaks	525
Inside Shape	55
Outside Shape	З

#### Line Breaks



					4 Units				3 Units			2 L	Inits	Direction			Distribution Type		
#	Player	Line Breaks Attempted	Line Breaks Completed	Line Break Completion %	Attacking Line	Attacking Midfield Line	Midfield Line	Defensive Line	Attacking Line	Midfield Line	Defensive Line	Midfield Line	Defensive Line	Through	Around	Over	Pass	Cross	Ball Progression
21	ESSON Victoria	10	7	70%					10						3	7	10		
2	PERCIVAL Ria	11	8	72%					3	5		3		5	5	1	11		
4	BOTT C.J.	35	19	54%		1			6	17	4	6	1	9	5	21	32	3	
6	STEINMETZ Malia	13	7	53%				1	1	6	1	3	1	5	3	5	13		
7	RILEY Ali	33	17	51%		3			5	13	6	6		7	6	20	31	2	
12	HASSETT Betsy	3	1	33%						2	1				3		1	1	1
13	STOTT Rebekah	17	11	64%					8	5	1	3		3	5	9	14	2	1
14	BOWEN Katie	38	31	81%	1	2			20	10		5		2	22	14	35		3
16	HAND Jacqui	8	6	75%						3	2		3	4	4		6	1	1
17	WILKINSON Hannah	2	1	50%						1			1			2	2		
20	RILEY Indiah-Paige	6	6	100%						4		1	1	3	3		6		
10	LONGO Annalie	6	5	83%					1		1	3	1	1	1	4	6		
11	CHANCE Olivia	5	1	20%				1	1	1			2	2	1	2	2	3	
18	JALE Grace	1										1				1	1		

#### Line Breaks



					4 Units				3 Units			2 Units		Direction			Distribution Type		
#	Player	Line Breaks Attempted	Line Breaks Completed	Line Break Completion %	Attacking Line	Attacking Midfield Line	Midfield Line	Defensive Line	Attacking Line	Midfield Line	Defensive Line	Midfield Line	Defensive Line	Through	Around	Over	Pass	Cross	Ball Progression
1	McDANIEL Olivia	30	8	26%					13	10		7				30	30		
3	COWART Jessika	3	1	33%						2		1		2		1	3		
4	SAWICKI Jaclyn	11	7	63%					2	8		1		2	5	4	10		1
5	LONG Hali	6	4	66%					3	2		1		1	3	2	6		
7	BOLDEN Sarina	2									2			1		1	2		
8	EGGESVIK Sara	3	1	33%							2		1	1		2	3		
13	BEARD Angela	8	2	25%					2		1	4	1	1	1	6	6	2	
16	HARRISON Sofia	14	10	71%				1	2	6		5		1	5	8	14		
17	BARKER Alicia	8	3	37%					3	3		1	1	1	2	5	8		
20	QUEZADA Quinley	4	3	75%			1			2		1		1		3	4		
21	GUILLOU Katrina	2					1				1					2	2		
6	ANNIS Tahnai	3	1	33%					1	1	1			1		2	3		
9	FLANIGAN Isabella	1	1	100%								1			1		1		
12	BUGAY Ryley	1									1					1	1		
15	FRILLES Carleigh																		
19	RANDLE Dominique	4	2	50%					1	3					1	3	4		

### **Passing Networks**



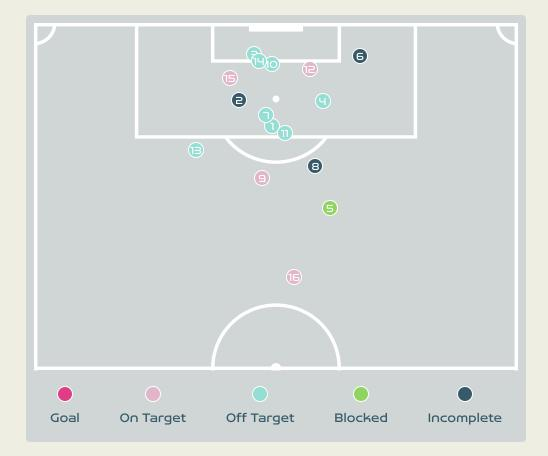
#	Passes From $\downarrow$ to $\rightarrow$	ESSON	PERCIVAL	BOTT C.J.	STEINMETZ	RILEY Ali	HASSETT	stott	BOWEN	HAND	WILKINSON	RILEY Indiah-	LONGO	CHANCE	JALE	Тор 5	o Player to Player	Passers
#		Victoria	Ria	BOTTC.J.	Malia		Betsy	Rebekah	Katie	Jacqui	Hannah	Paige	Annalie	Olivia	Grace	Player	Passed To	% of Total Team Passes
21	ESSON Victoria		0	4		5		3	8		1					BOWEN	RILEY Ali	6.2%
2	PERCIVAL Ria	1		7		7	2	1	6	3	3	2				Katie		0.270
4	BOTT C.J.	2	2		3		1	11	1	7	2	5	2	3		RILEY Ali	BOWEN Katie	3.1%
6	STEINMETZ Malia		3	7		3		1		3		1	1	2		STOTT	BOWEN Katie	3.1%
7	RILEY Ali	2	10	2	2		11	2	12	2	2	4	6	8		Rebekah		3.1%
12	HASSETT Betsy		1	1	3	6		1	2	2		3				BOTT C.J.	STOTT Rebekah	2.9%
13	STOTT Rebekah	2	1	5	1	5	1		12	1	1	1	2	1		RILEY Ali	HASSETT Betsy	2.9%
14	BOWEN Katie	6	3	8	2	24	1	8		4	3	1	1	1				
16	HAND Jacqui		2	6	2	4	1	1	2		4		2	2				
17	WILKINSON Hannah			2	2		1		0	4		2	1	1				
20	RILEY Indiah-Paige		1	4	5	4	2				1							
10	LONGO Annalie		1	4		5		1	5	2	1	0		2	1			
11	CHANCE Olivia			1	1	3		3	2	1			3					
18	JALE Grace				1	1								0				

### **Passing Networks**



#	Passes From $\downarrow$ to $\rightarrow$	McDANIEL	COWART	SAWICKI	LONG Hali	BOLDEN	EGGESVIK	BEARD	HARRISON	BARKER	QUEZADA	GUILLOU	ANNIS	FLANIGAN	BUGAY	FRILLES	RANDLE	Top 5	5 Player to Player Pas	sers
	V · · /	Olivia	Jessika	Jaclyn		Sarina	Sara	Angela	Sofia	Alicia	Quinley	Katrina	Tahnai	Isabella	Ryley	Carleigh	Dominique	Player	Passed To	% of Total Team Passes
1	McDANIEL Olivia		0	1		1		1				2						SAWICKI	BARKER	6.5%
3	COWART Jessika			1	2		1	1	3		2	1						Jaclyn Alicia	0.5%	
4	SAWICKI Jaclyn		1		0	3		4	3	7	2		3	1				BARKER Alicia	QUEZADA Quinley	6.5%
5	LONG Hali	1	1	2		1	0			1	2								BEARD	3.7%
7	BOLDEN Sarina			1			0		2	1	1	1							Angela	3.7 /0
8	EGGESVIK Sara		1	1		1		0	1			1						QUEZADA Quinley	SAWICKI Jaclyn	3.7%
13	BEARD Angela	1		1					3	1							1	GUILLOU Katrina	EGGESVIK Sara	3.7%
16	HARRISON Sofia				1		2	0		0	0	2		1						
17	BARKER Alicia	1							0		7									
20	QUEZADA Quinley		1	4	1		1		0	2		1								
21	GUILLOU Katrina						4		1	1										
6	ANNIS Tahnai			1		1						0		2						
9	FLANIGAN Isabella											1	1			1				
12	BUGAY Ryley													0		0				
15	FRILLES Carleigh											1		0	0		0			
19	RANDLE Dominique			1									2			0				



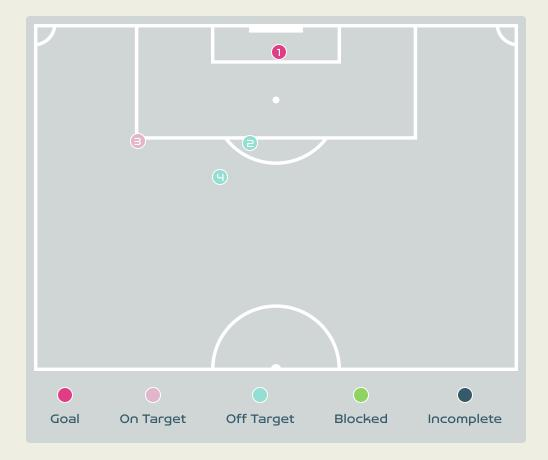






Time	Player	Outcome	Body Part	Delivery Type
4	12 HASSETT Betsy	Deflected Off Target - Defensive Event	Right Foot	Loose Ball
5	6 STEINMETZ Malia	Incomplete	Head	Corner
5	20 RILEY Indiah-Paige	Off Target	Lower Body	Loose Ball
9	17 WILKINSON Hannah	Off Target	Right Foot	Loose Ball
19	4 BOTT C.J.	Incomplete - Blocked	Left Foot	Loose Ball
33	16 HAND Jacqui	Incomplete - Player On Ball Error	Right Foot	Cross
37	14 BOWEN Katie	Off Target	Right Foot	Other
48	2 PERCIVAL Ria	Incomplete - Defensive Event	Right Foot	Loose Ball
49	2 PERCIVAL Ria	On Target - Saved	Left Foot	Loose Ball
57	17 WILKINSON Hannah	Off Target	Head	Pass
63	16 HAND Jacqui	Off Target	Right Foot	Pass
74	17 WILKINSON Hannah	On Target - Saved	Head	Freekick
81	11 CHANCE Olivia	Off Target	Left Foot	Pass
90	17 WILKINSON Hannah	Off Target	Head	Corner
92	18 JALE Grace	On Target - Saved	Right Foot	Cross
93	4 BOTT C.J.	On Target - Saved	Right Foot	Pass



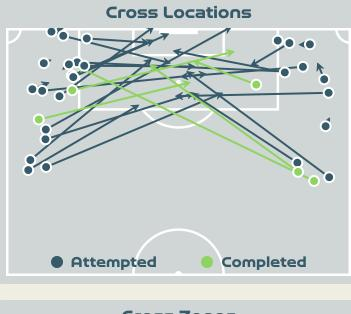






Time	Player	Outcome	Body Part	Delivery Type
23	7 BOLDEN Sarina	On Target - Goal	Head	Cross
46	21 GUILLOU Katrina	Off Target	Left Foot	Pass
83	15 FRILLES Carleigh	On Target - Saved	Left Foot	Loose Ball
85	21 GUILLOU Katrina	Off Target	Right Foot	Pass

#### Crosses (Open Play)





Delivery Type								
Inswing	ч							
Outswing	E	5						
Driven	З							
Lofted			15					
Cutback	1							
Push Cross	З							
Total					35			
	0	8	16	24	32			
Atten	npted	I	Cor	npleted	ł			

Deliver Ture



Most Crosses Attempted



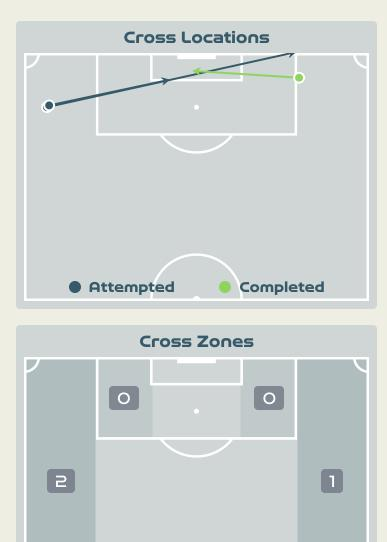
BOTT C.J. **RIGHT BACK** 





#	Player	Inswing	Outswing	Driven	Lofted	Cutback	Push Cross	Total Attempted
21	ESSON Victoria							
2	PERCIVAL Ria							
4	BOTT C.J.	1	5	1	1			8
6	STEINMETZ Malia							
7	RILEY Ali	1		2	4			7
12	HASSETT Betsy				1		1	2
13	STOTT Rebekah				2			2
14	BOWEN Katie							
16	HAND Jacqui				3		1	4
17	WILKINSON Hannah							
20	RILEY Indiah-Paige	1			1		1	3
10	LONGO Annalie							
11	CHANCE Olivia		1		3	1		5
18	JALE Grace	1						1

#### Crosses (Open Play)



#### Delivery Type



Attempted Completed

Most Crosses Attempted

EGGESVIK Sara

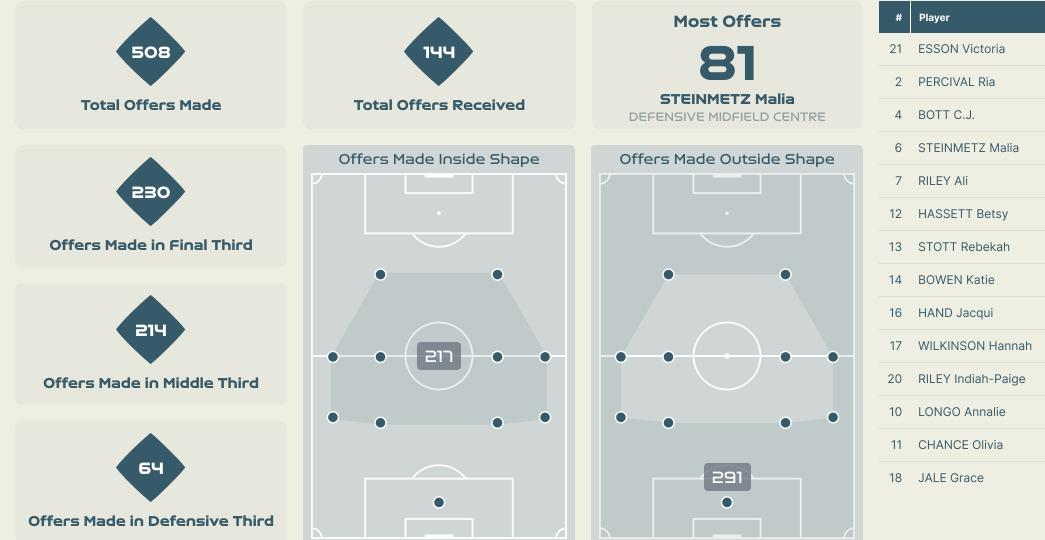
LEFT CENTRE MIDFIELD



#	Player	Inswing	Outswing	Driven	Lofted	Cutback	Push Cross	Total Attempted
1	McDANIEL Olivia							
3	COWART Jessika							
4	SAWICKI Jaclyn							
5	LONG Hali							
7	BOLDEN Sarina							
8	EGGESVIK Sara				2			2
13	BEARD Angela							
16	HARRISON Sofia				1			1
17	BARKER Alicia							
20	QUEZADA Quinley							
21	GUILLOU Katrina							
6	ANNIS Tahnai							
9	FLANIGAN Isabella							
12	BUGAY Ryley							
15	FRILLES Carleigh							
19	RANDLE Dominique							

#### **Offering to Receive**

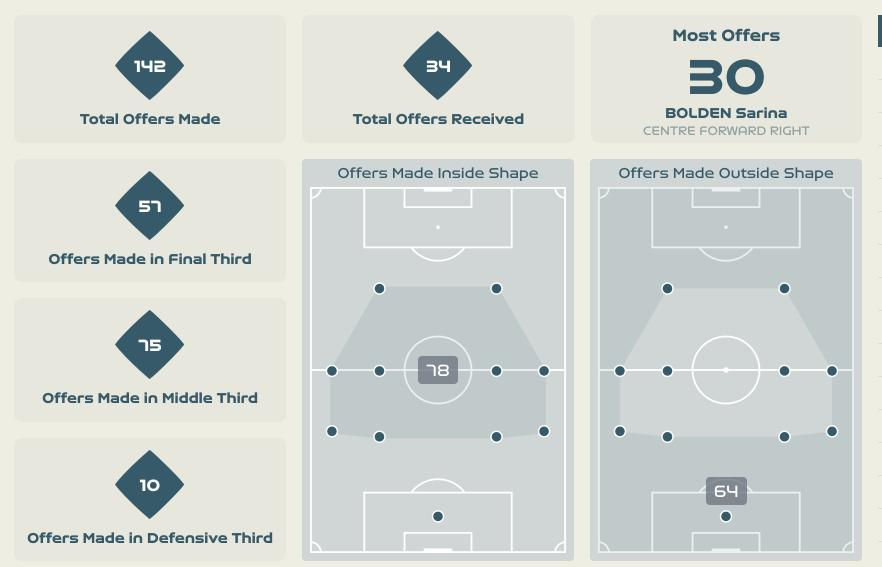




#	Player	Offers Made	Offers Received	% Made & Received
21	ESSON Victoria	22	4	18.2%
2	PERCIVAL Ria	45	5	11.1%
4	BOTT C.J.	30	16	53.3%
6	STEINMETZ Malia	81	15	18.5%
7	RILEY Ali	33	20	60.6%
12	HASSETT Betsy	62	18	29%
13	STOTT Rebekah	7	6	85.7%
14	BOWEN Katie	35	16	45.7%
16	HAND Jacqui	21	5	23.8%
17	WILKINSON Hannah	48	3	6.2%
20	RILEY Indiah-Paige	28	10	35.7%
10	LONGO Annalie	40	14	35%
11	CHANCE Olivia	48	11	22.9%
18	JALE Grace	8	1	12.5%

#### **Offering to Receive**



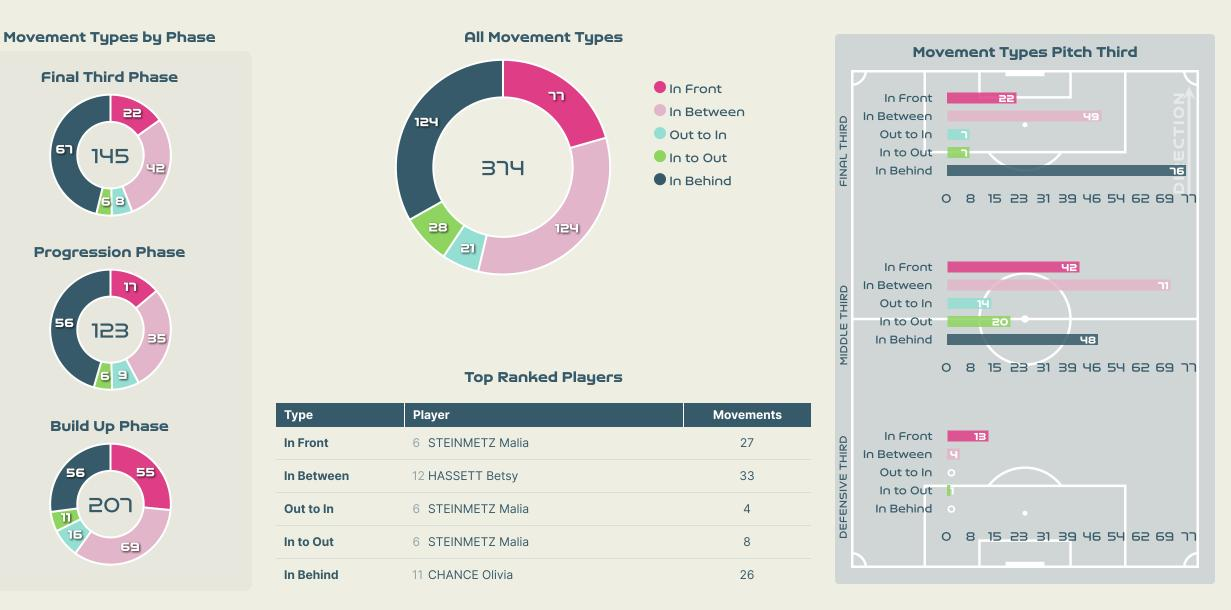


#	Player	Offers Made	Offers Received	% Made & Received
1	McDANIEL Olivia	1	0	0%
3	COWART Jessika	11	0	0%
4	SAWICKI Jaclyn	10	2	20%
5	LONG Hali	1	0	0%
7	BOLDEN Sarina	30	7	23.3%
8	EGGESVIK Sara	21	5	23.8%
13	BEARD Angela	6	2	33.3%
16	HARRISON Sofia	5	2	40%
17	BARKER Alicia	10	5	50%
20	QUEZADA Quinley	13	6	46.2%
21	GUILLOU Katrina	13	2	15.4%
6	ANNIS Tahnai	5	2	40%
9	FLANIGAN Isabella	14	1	7.1%
12	BUGAY Ryley	0	0	0%
15	FRILLES Carleigh	2	0	0%
19	RANDLE Dominique	0	0	0%

#### **Movement to Receive**

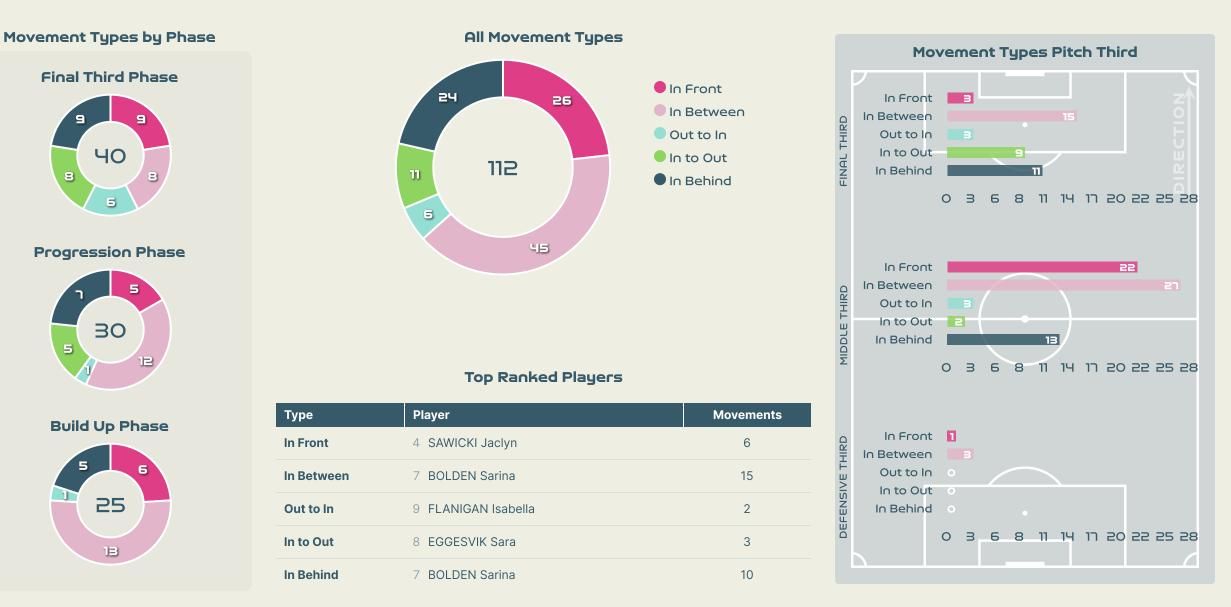
רו

New Zealand



#### **Movement to Receive**

Philippines 😿



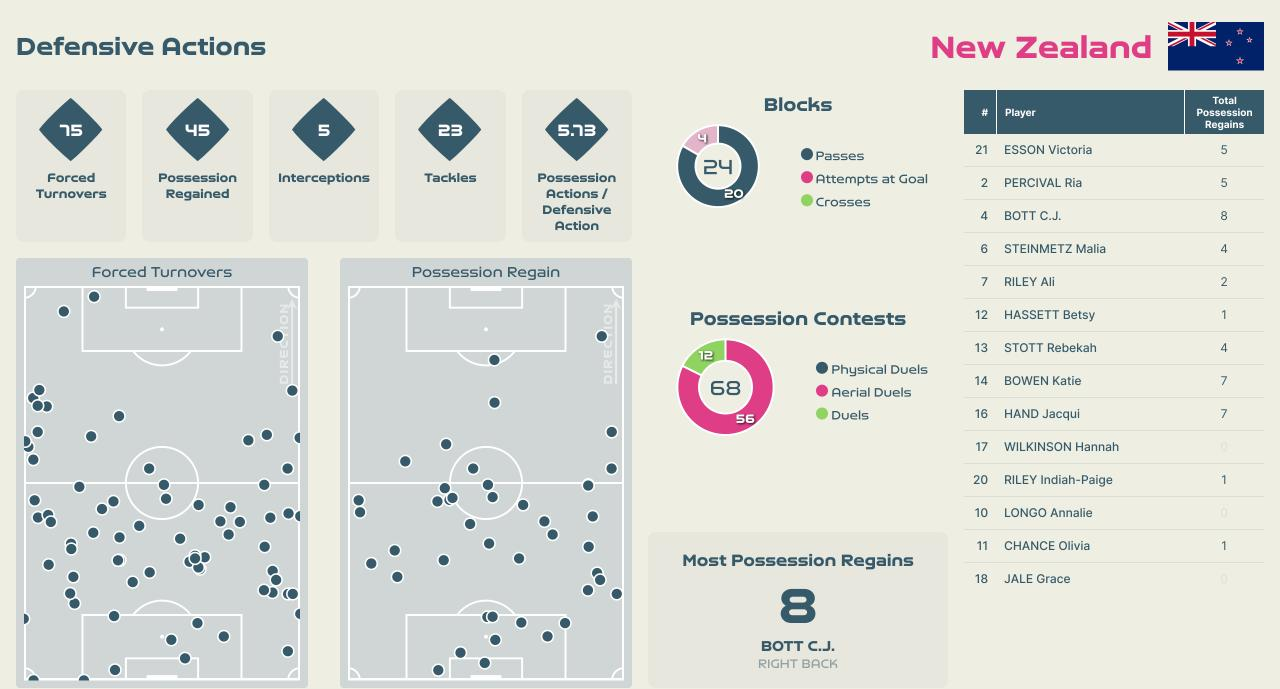


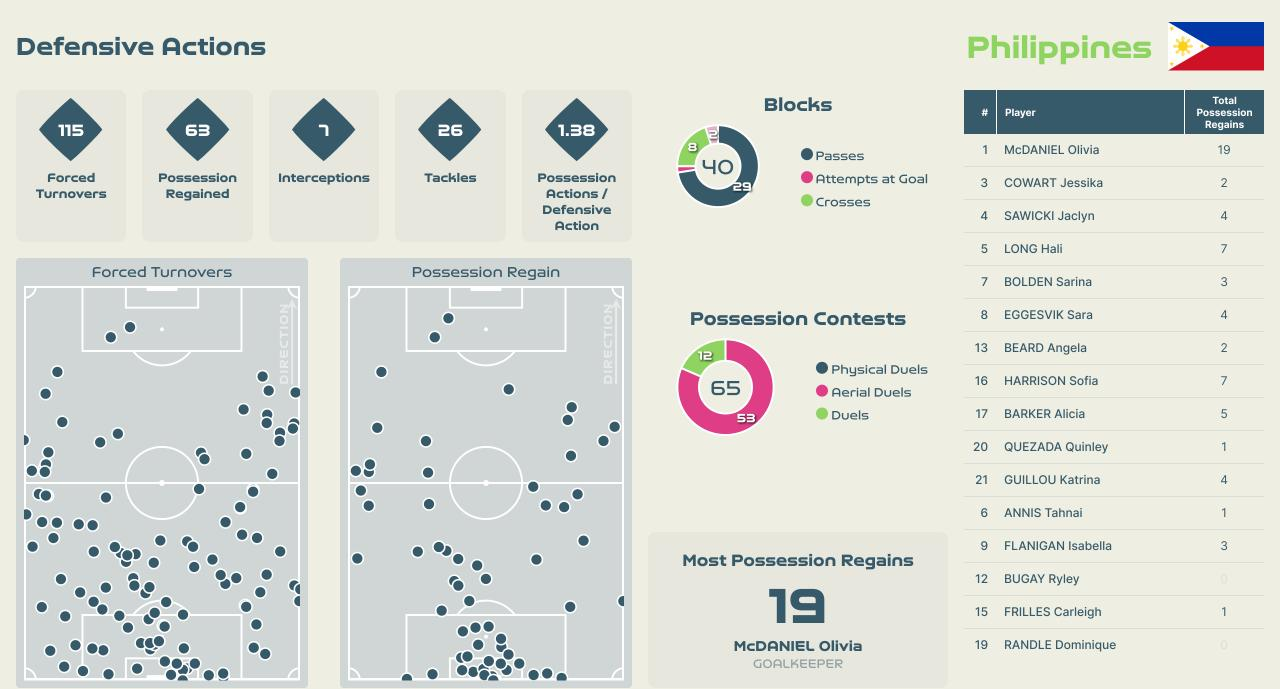
•

## **OUT OF POSSESSION**



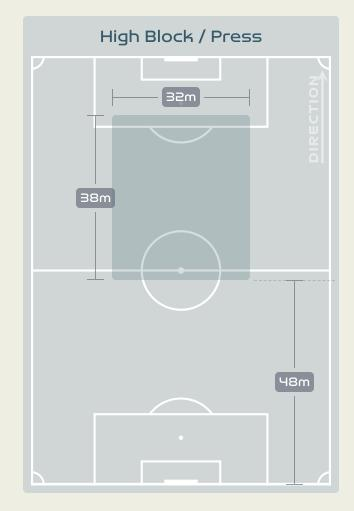
· · · • • • • 🖶 • • • • • • •

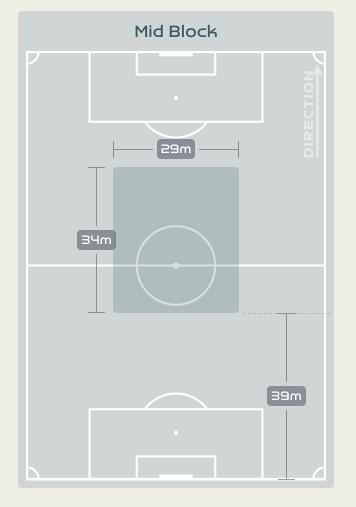


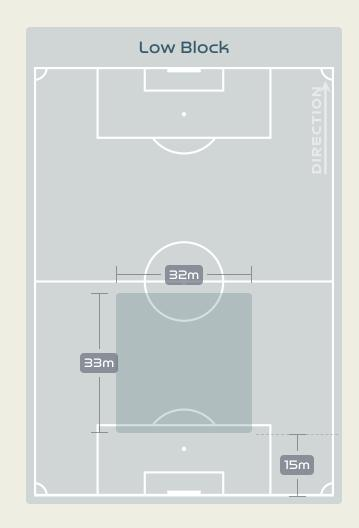


#### Defensive Line Height & Team Length



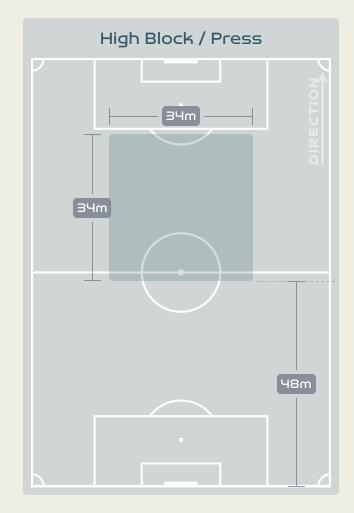


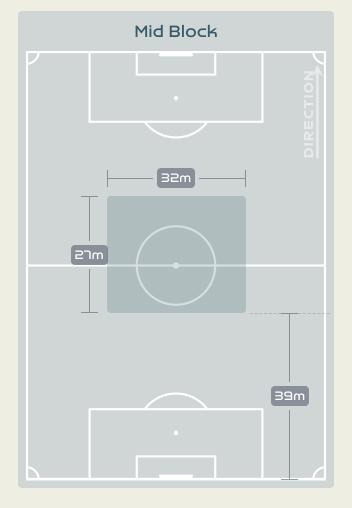


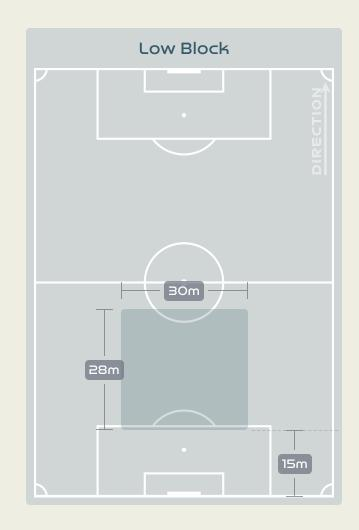


#### Defensive Line Height & Team Length





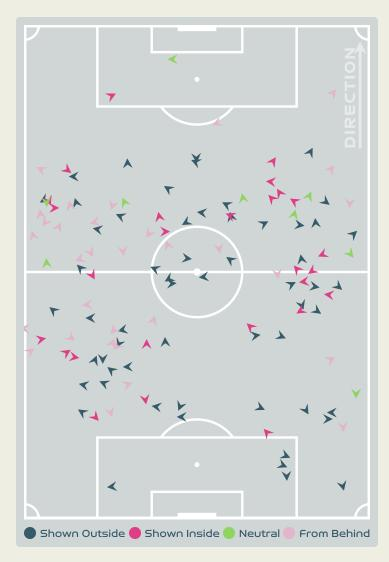




#### **Defensive Pressure**



















•

## GOALKEEPING



• • • • • • • • • • • • • • • •

#### **Goalkeeping Involvement**



New Zealand GK Involvement Timeline

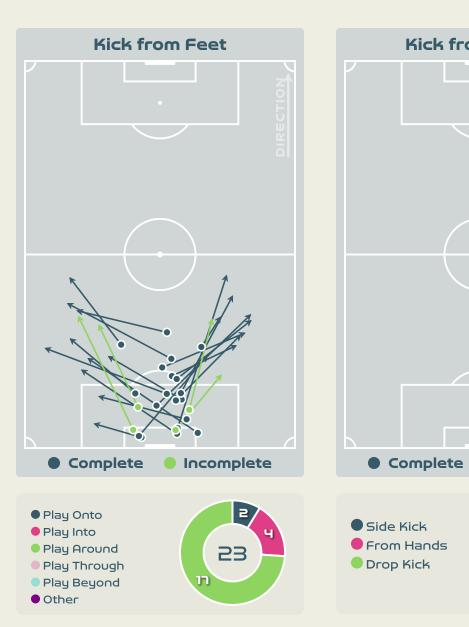


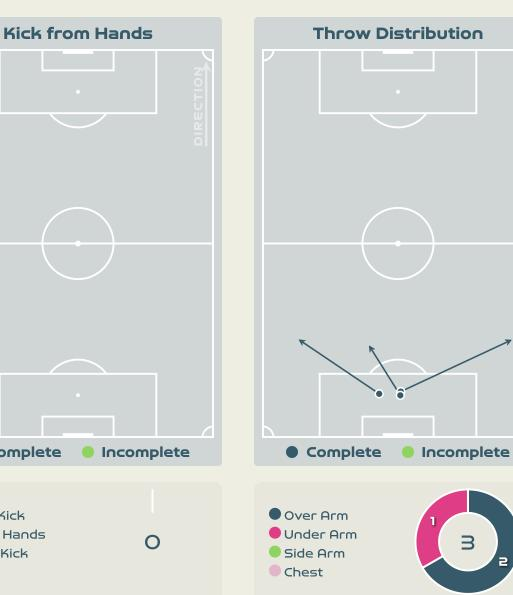


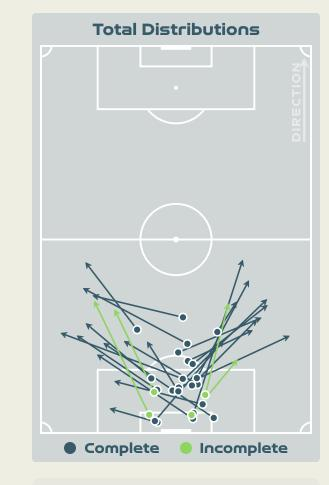


#### **Goalkeeping Distribution**







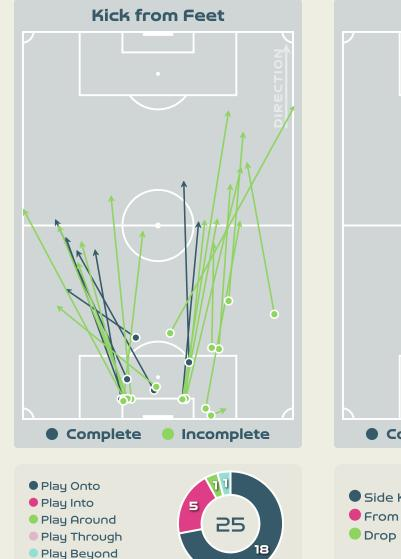




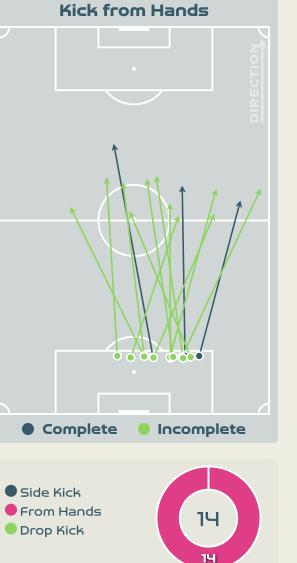
З

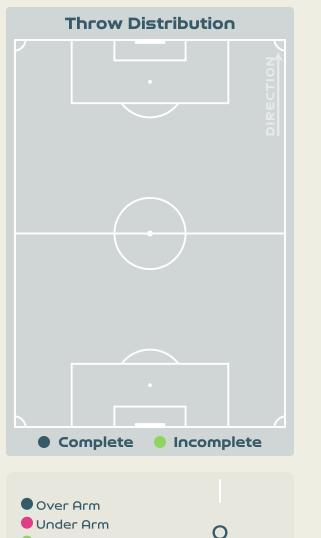
#### **Goalkeeping Distribution**





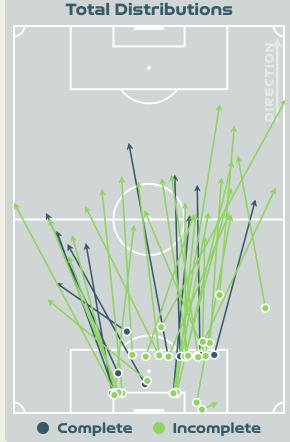
• Other





Side Arm

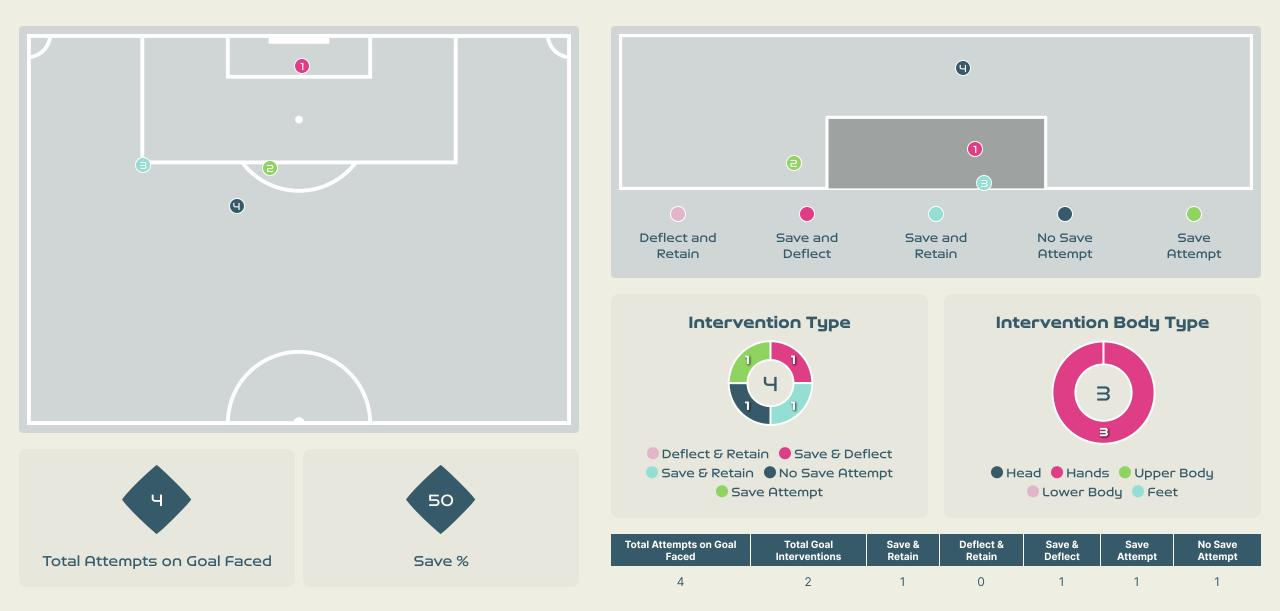
Chest





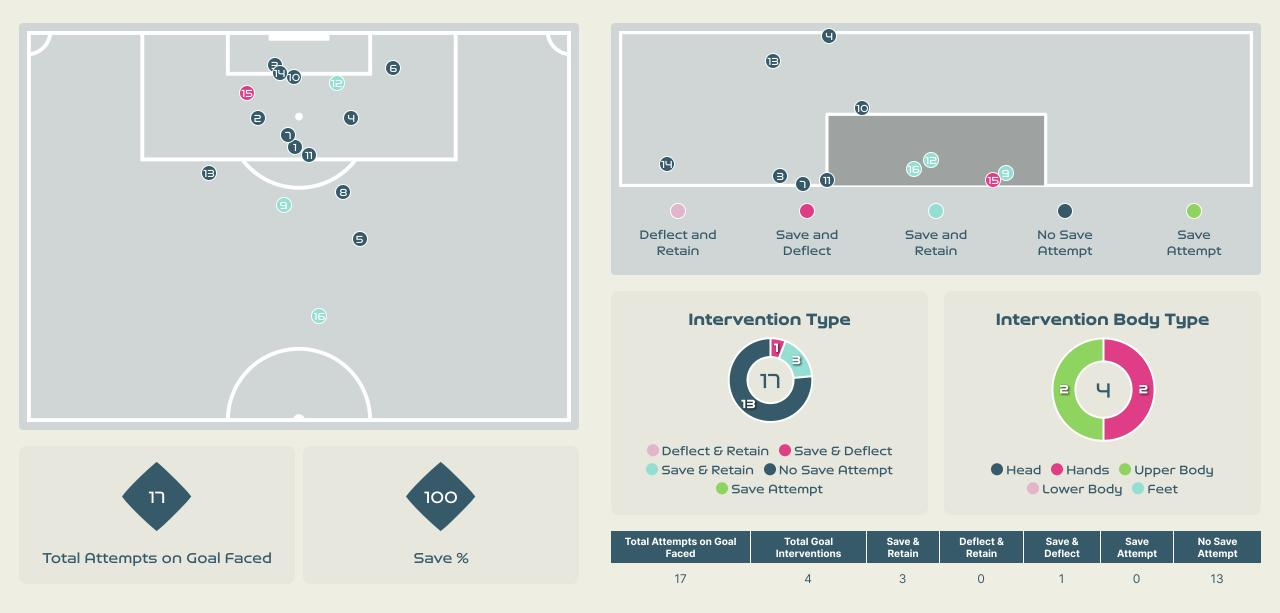
#### **Goal Prevention**





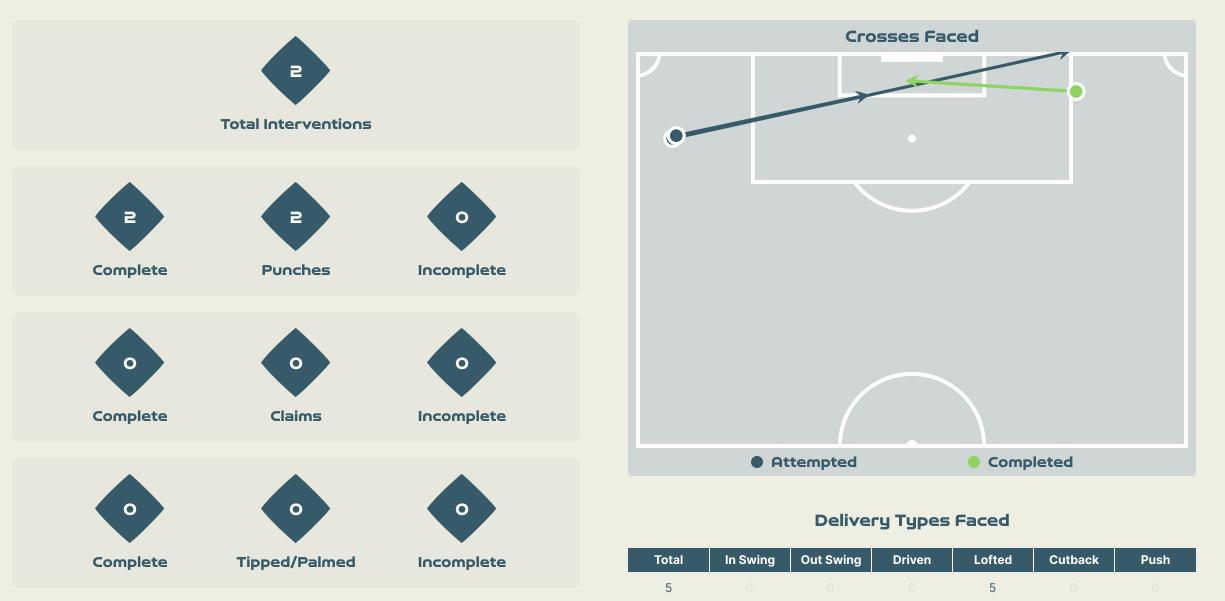
#### **Goal Prevention**





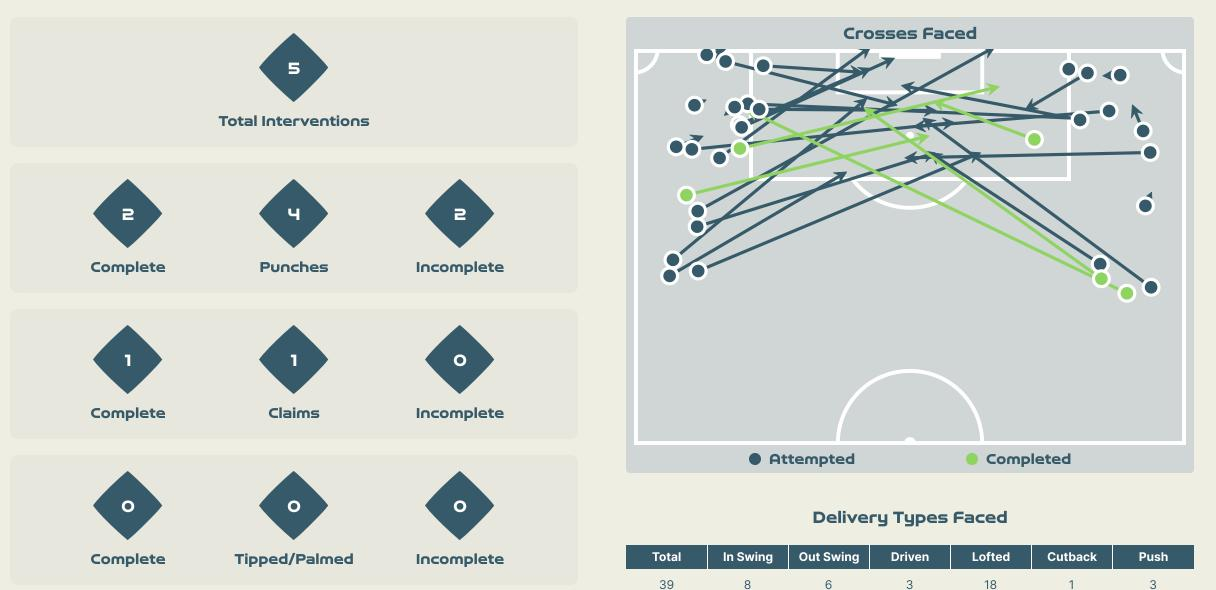
#### **Aerial Control**





### **Aerial Control**







#### · · · • • • • 🔹 🔹 • • • • • • •

# SET PLAYS



• • • • • • • • • • • • • • • • •

# Set Plays - Corners

Direct (off target)

Indirect



		Corners – First Contact	Delivery Type	From Left Side	From Right Side	Total
56		R	Direct to Area	2	4	6
Total Set	t Plays	R	Short	1		1
9	•		Edge of Penalty Area			
Total Free Kicks	Total Penalties		Delivery Style			Total
		$\frown$	Inswing			3
			Outswing			
	ЧО	New Zealand Philippines	Driven			
Total Corners	Total Throw Ins					
Free K	icks		То	p 5 Player First	Contacts	
Туре	Total	First Contacts on New Zealand Crosses	Player		Team	Total
Direct	8		WILKINSON Hannah	1	New Zealand	2
Direct (on target)			McDANIEL Olivia	F	Philippines	2



1



By Philippines

Player	Team	Total
WILKINSON Hannah	New Zealand	2
McDANIEL Olivia	Philippines	2
STEINMETZ Malia	New Zealand	1
LONG Hali	Philippines	1

# Set Plays - Corners



			irst Contact	Delivery Type	From Left Side	From Right Side	Total
31				Direct to Area	0	0	0
Total Set	t Plays			Short			
11 Total Scop Kicks				Edge of Penalty Area			
Total Free Kicks	Total Penalties						
				Delivery Style			Total
0	26	Philippines	New Zealand	Inswing			
Total Corners	Total Throw Ins			Outswing			
				Driven			
Free Ki	Kicks						
Туре	Total	First Contacts on I	Philippines Crosses				
Direct	9						
Direct (on target)		o	•				
Direct (off target)				To	p 5 Player First	Contacts	
Indirect	2	By Philippines	By New Zealand	Player		Team	Total



#### · · · • • • • 🐳 • • • • • • • •

# INDIVIDUAL DATA IN POSSESSION



· · · · · · · · 📥 · · · · · · ·

### In Possession - Distributions





# In Possession - Offers & Receptions



			Offer movement types									
# Player	Total Offers	In Front	In Between	Out to In	In to Out	In Behind	No Movement	Offers Received				
21 ESSON Victoria	22	0	0	0	0	0	22	4				
2 PERCIVAL Ria	45	7	19	2	2	14	1	5				
4 BOTT C.J.	30	9	3	2		4	12	16				
6 STEINMETZ Malia	81	27	24	4	8	11	7	15				
7 RILEY Ali	33	6				4	23	20				
12 HASSETT Betsy	62	4	33	3	3	9	10	18				
13 STOTT Rebekah	7	2	1		1		3	6				
14 BOWEN Katie	35	8			1	4	22	16				
16 HAND Jacqui	21	1	4	3	3	5	5	5				
17 WILKINSON Hannah	48	1	19		5	23		3				
20 RILEY Indiah-Paige	28	2	4	2		12	8	10				
10 LONGO Annalie	40	7	11	4	4	9	5	14				
11 CHANCE Olivia	48	3	6	1	1	26	11	11				
18 JALE Grace	8					3	5	1				

## In Possession - Distributions



#	Player	Passes Attempted	Passes Completed	Pass Completion %	Switches of Play	Crosses Attempted	Crosses Completed	Line Breaks Attempted	Line Breaks Completed	Line Break Completion %	Ball Progressions	Take Ons	Step Ins	Attempts at Goal	Goals
1	McDANIEL Olivia	39	10	26%	0	0	0	30	8	26%	0	0	0	0	0
3	COWART Jessika	15	11	73%				3	1	33%					
4	SAWICKI Jaclyn	31	24	77%	1			11	7	63%	2	2			
5	LONG Hali	11	8	73%				6	4	66%					
7	BOLDEN Sarina	16	6	38%				2			1	1		1	1
8	EGGESVIK Sara	10	5	50%		2	1	3	1	33%					
13	BEARD Angela	12	7	58%	2	2		8	2	25%					
16	HARRISON Sofia	21	12	57%		1		14	10	71%					
17	BARKER Alicia	27	13	48%	1			8	3	37%					
20	QUEZADA Quinley	18	10	56%				4	3	75%					
21	GUILLOU Katrina	13	6	46%				2						2	
6	ANNIS Tahnai	8	4	50%				3	1	33%					
9	FLANIGAN Isabella	4	3	75%				1	1	100%					
12	BUGAY Ryley	2						1							
15	FRILLES Carleigh	2	1	50%										1	
19	RANDLE Dominique	11	4	36%				4	2	50%					

# In Possession - Offers & Receptions



				Offer move	ement types			
# Player	Total Offers	In Front	In Between	Out to In	In to Out	In Behind	No Movement	Offers Received
1 McDANIEL Olivia	1						1	
3 COWART Jessika	11	3	8					
4 SAWICKI Jaclyn	10	6	4					2
5 LONG Hali	1	1						
7 BOLDEN Sarina	30	1	15	1	2	10	1	7
8 EGGESVIK Sara	21	2	3	1	3	2	10	5
13 BEARD Angela	6	1					5	2
16 HARRISON Sofia	5	1	1			2	1	2
17 BARKER Alicia	10	5					5	5
20 QUEZADA Quinley	13	2	8		1		2	6
21 GUILLOU Katrina	13	1	2		1	7	2	2
6 ANNIS Tahnai	5	1		1			3	2
9 FLANIGAN Isabella	14	2	4	2	3	3		1
12 BUGAY Ryley								
15 FRILLES Carleigh	2			1	1			
19 RANDLE Dominique								



#### · · · • • • • 🐳 • • • • • • • •

# INDIVIDUAL DATA OUT OF POSSESSION



· · · · · · · · 📥 · · · · · ·

# **Out of Possession**



#	Player	Tackles Made / Won	Blocks	Interceptions	Pressing Direct	Pressing Indirect	Duels Won - Aerial	Duels Won - Physical	Possession Contests won	Clearances	Loose Ball Receptions	Pushing On	Pushing On into Pressing	Possession Regains	Possession Interrupted
21	ESSON Victoria	0 / 0	0	0	0	0	0	0	0	1	5	0	0	5	1
2	PERCIVAL Ria	3 / 1	2	1	2	7	3		3	4	10	10	4	5	4
4	BOTT C.J.	4/3	1	1	3	1	2		3	6	16	3		8	4
6	STEINMETZ Malia	5 / 0	3		3	16	3		3	4	9	13	6	4	9
7	RILEY Ali	3 / 1	2		1	5	5		5	7	20	4	2	2	11
12	HASSETT Betsy		1		2	14	1		1	1	6	18	10	1	1
13	STOTT Rebekah	1 / 0	3		1	5	2		4	9	7	5		4	8
14	BOWEN Katie		1	3	4	2	3		3	6	12	7	2	7	4
16	HAND Jacqui	3/3	4		5	13			1	1	7	11	5	7	
17	WILKINSON Hannah	1 / 0	2		2	13	5		5	1	7	13	6		2
20	RILEY Indiah-Paige	2 / 1	1		6	4					5	6	3	1	1
10	LONGO Annalie	1 / 0	2		3	6	2		2	3	3	10	5		3
11	CHANCE Olivia		1			5			1	1	3	4	3	1	
18	JALE Grace		1			2	1		1	1		1			1

# **Out of Possession**



#	Player	Tackles Made / Won	Blocks	Interceptions	Pressing Direct	Pressing Indirect	Duels Won - Aerial	Duels Won - Physical	Possession Contests won	Clearances	Loose Ball Receptions	Pushing On	Pushing On into Pressing	Possession Regains	Possession Interrupted
1	McDANIEL Olivia	0 / 0	0	0	0	0	0	0	0	1	5	0	0	19	0
3	COWART Jessika		3	2	1	12	2		2	3	10	57	8	2	3
4	SAWICKI Jaclyn	4 / 1	2	2	12	33	2		2	7	16	41	20	4	9
5	LONG Hali			2	8	3	4		4	13	7	14	5	7	5
7	BOLDEN Sarina		2	1	3	25	5		6	1	3	17	12	3	1
8	EGGESVIK Sara	5/2	6		13	32	1		1	4	7	20	13	4	6
13	BEARD Angela	3 / 0			1	4	1		1	9	3	7	2	2	7
16	HARRISON Sofia	4 / 1	8		9	11	5		5	10	4	23	11	7	8
17	BARKER Alicia	2 / 1	6			4	1		1	11	2	13	4	5	8
20	QUEZADA Quinley	1 / 0	5		4	52			2	2	4	37	30	1	6
21	GUILLOU Katrina	5 / 1	6		2	18	2		5	3	6	23	10	4	8
6	ANNIS Tahnai		1		1	3	1		1	1	3	5	4	1	
9	FLANIGAN Isabella	2 / 1	2		7	6				1	1	10	3	3	1
12	BUGAY Ryley					2	1		1		1	6			
15	FRILLES Carleigh		1		1	4				1	2	2	1	1	1
19	RANDLE Dominique				1	6				3	4	7	4		1



#### · · · • • • • 🔹 🔹 • • • • • • •

# INDIVIDUAL DATA PHYSICAL



· · · • • • • 📥 • • • • • • •

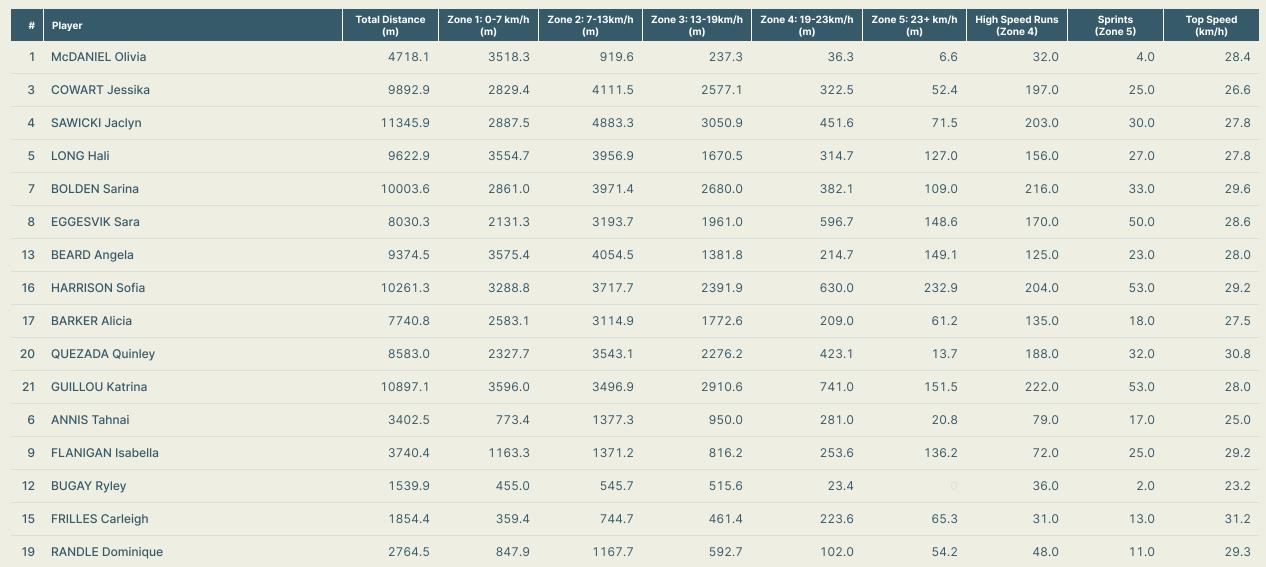
# **Physical Data**



#	Player	Total Distance (m)	Zone 1: 0-7 km/h (m)	Zone 2: 7-13km/h (m)	Zone 3: 13-19km/h (m)	Zone 4: 19-23km/h (m)	Zone 5: 23+ km/h (m)	High Speed Runs (Zone 4)	Sprints (Zone 5)	Top Speed (km/h)
21	ESSON Victoria	4626.9	3149.5	1255.3	222.1					22.2
2	PERCIVAL Ria	9506.2	3259.7	3622.8	2299.6	262.4	61.8	162.0	25.0	29.6
4	BOTT C.J.	10324.4	4023.4	2845.4	2874.3	504.9	76.4	216.0	42.0	29.0
6	STEINMETZ Malia	11237.4	3890.4	4223.0	2516.0	398.9	209.0	185.0	35.0	27.6
7	RILEY Ali	10353.7	3317.3	4016.2	2502.5	397.6	119.1	186.0	35.0	29.0
12	HASSETT Betsy	5850.2	1585.4	2300.3	1589.5	337.6	37.4	129.0	27.0	28.3
13	STOTT Rebekah	9311.8	3497.5	4293.7	1362.3	124.8	32.6	114.0	12.0	27.0
14	BOWEN Katie	9800.4	3934.9	3013.6	2100.2	532.2	218.5	167.0	44.0	31.2
16	HAND Jacqui	11489.9	3451.6	4242.1	2732.3	773.3	290.7	203.0	64.0	32.1
17	WILKINSON Hannah	9987.7	4146.9	3462.7	1714.9	339.6	323.6	166.0	38.0	30.6
20	RILEY Indiah-Paige	4981.7	1830.3	1610.6	1155.8	264.0	121.6	98.0	27.0	28.6
10	LONGO Annalie	5596.0	1737.0	2277.6	1376.1	147.7	57.6	114.0	14.0	29.8
11	CHANCE Olivia	5043.5	2012.8	1689.1	1051.6	225.9	63.5	94.0	20.0	27.5
18	JALE Grace	1562.7	397.2	649.6	412.6	64.4	38.9	39.0	9.0	26.7

### **Physical Data**







### 

#### · · · • • • • • 🔹 • • • • • • •