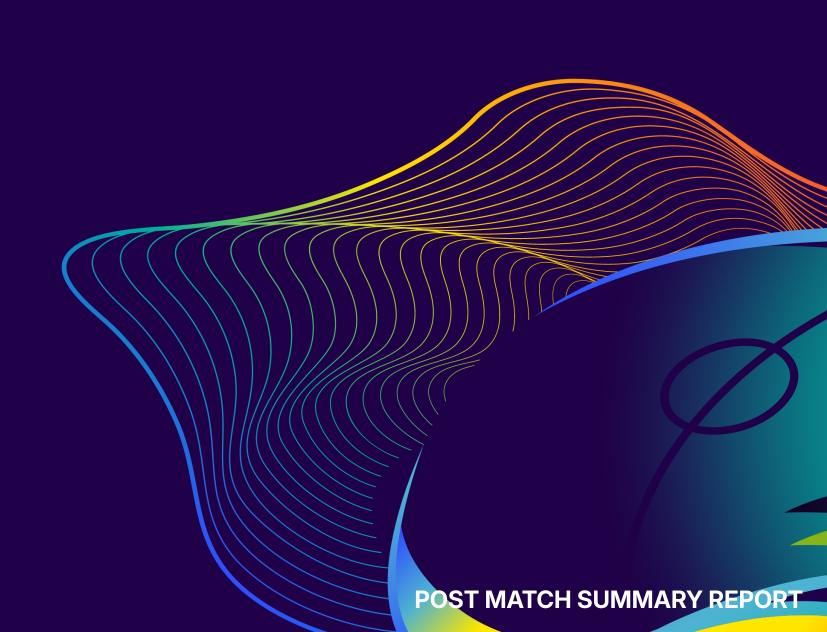


FIFA U-20 WOMEN'S WORLD CUP COLOMBIA 2024

Australia 0 - 2 Cameroon

Group A - Match 26 06 September 2024 17:00 Kick Off El Campin Stadium



Match Summary - Teams



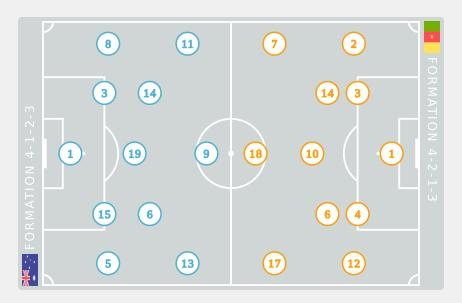
STARTING

- 1 GK LINCOLN Chloe
- 3 DF CHINNAMA Naomi
- S DF NASH Jessika
- Ø MF KRUGER Zara
 ♣ 76¹
- 8 DF GROVE Sasha
- 9 FW OGRADY Ella + 75'
- 11 FW JOHNSON Kahli + 63'
- (2) 13 FW TRIMIS Peta
- 14 MF WOODS Alicia
- (2) 15 DF APOSTOLAKIS Alexia
- (2) 19 MF HOLLMAN Shay **487**

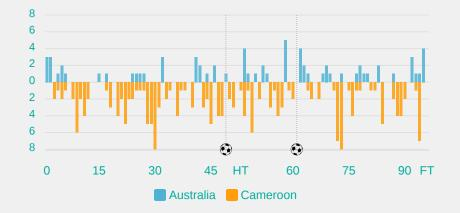
SUBSTITUTES

- 12 GK FRANCO Tahlia
- 18 GK WILSON Grace
- ② 2 DF BUCHANAN Ella
- 7 FW DOS SANTOS Jynaya
- 10 MF DOS SANTOS Indiana
- 16 MF PRAKASH Avaani 87'
- 2 17 MF CASPERS Maddie
- 20 FW MORRIS Tanaye 175
- 21 FW LUCHTMEIJER Amber 1 63'





Distribution in the Final Third





STARTING

- BIYA Cathy GK 1
- YANGA ZEH Estelle DF 2
- ESSIMI Marlene DF 3 (2)
- MAAGUE Mariane MF 4
- 45+4' TOKO NJOYA Achta MF 6
- **♣ 87' 86'** LAMINE Mana FW 7
 - **♣ 87' ② 61'** ETO Naomi MF 10 ②
 - MBELE Bernadette DF 12
 - NGOCK Monique MF 14 (2)
 - **▶ 90+2'** DAHA Camilla FW 17 (2)
 - **▼81** NGUELEU Nina FW 18 (2)

SUBSTITUTES

- NGOLE Chelsea GK 16 (2)
- NGAH Calixte Chantal GK 21 (2)
- DJUTCHIE SEGNING Orline DF 5
 - ↑ 81' MEVA Kiki FW 8
- ↑ 90+2' DIVAWISSA Victoire MF 9
- ↑ 87' NDJOCK POUHE Nicole MF 11 (2)
 - ↑ 87' MBIANDJI Suzie FW 13 🙁
 - NGONO Victoire DF 19
 - NGO BILONG Andree FW 20

Match Summary - Key Statistics







Possession

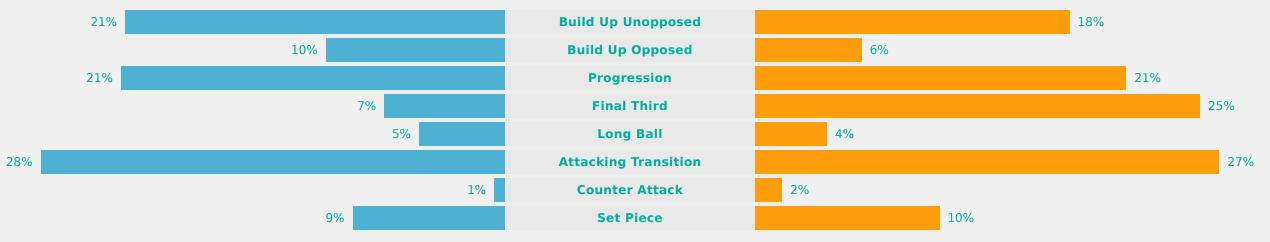
Total	40%	15.3%	44.7%		Total				
0		Goals							
7 (2)	At	Attempts at Goal (On Target)							
349 (228)		Total Passes (Complete)			372 (253)				
65 %		Pass Completion %			68 %				
73		Completed Line Breaks			94				
5		Defensive Line Breaks			11				
46	R	eceptions in the Final Thir	d		164				
10		Crosses			36				
5		Ball Progressions			15				
215 (58)	Defensive	Pressures Applied (Direct	Pressures)		148 (37)				
63		Forced Turnovers							
105		Second Balls							
106.5 km		Total Distance Covered							
3 km	Zone 4 -		3.7 km						



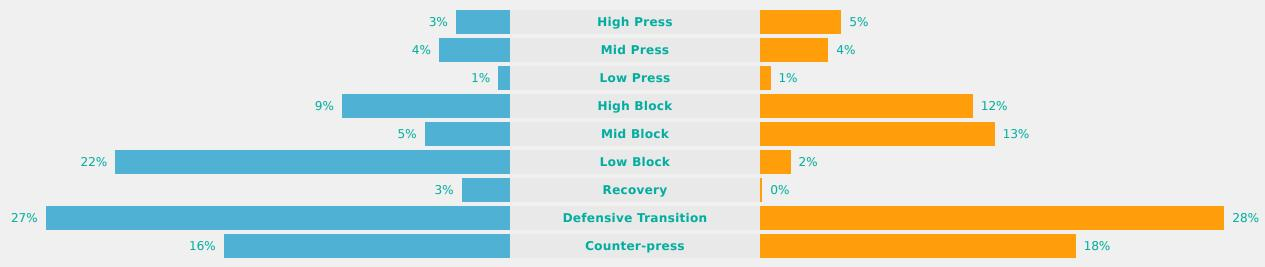
Phases of Play







OUT OF POSSESSION



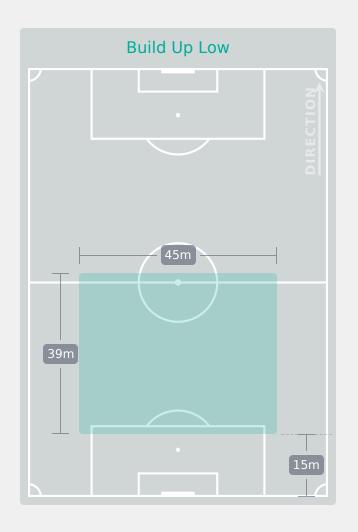


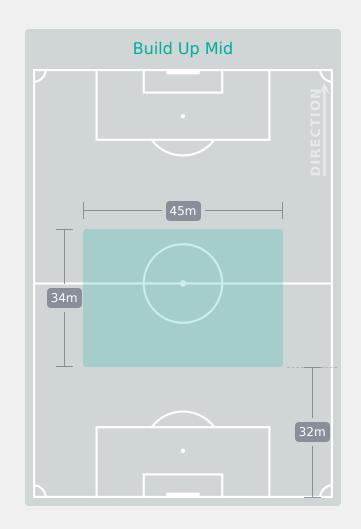
IN POSSESSION

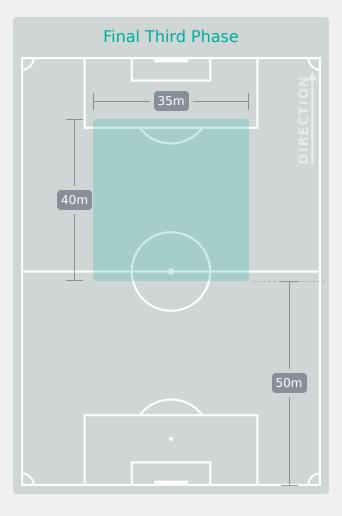
Australia 0 - 2 Cameroon

In Possession Line Height & Team Length



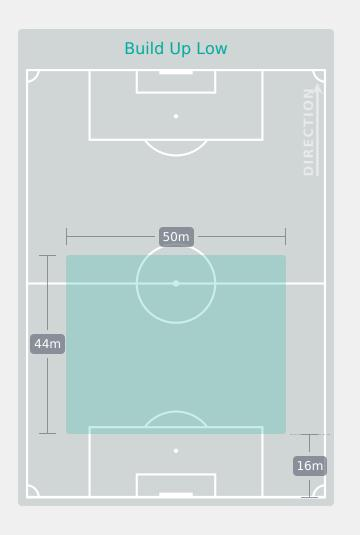


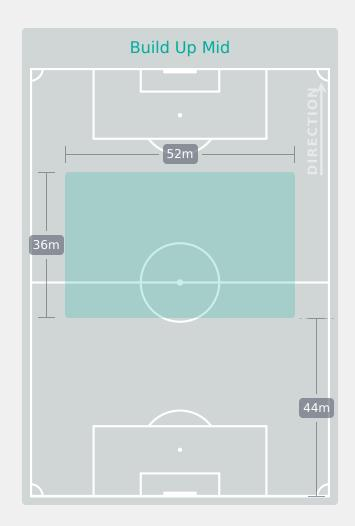


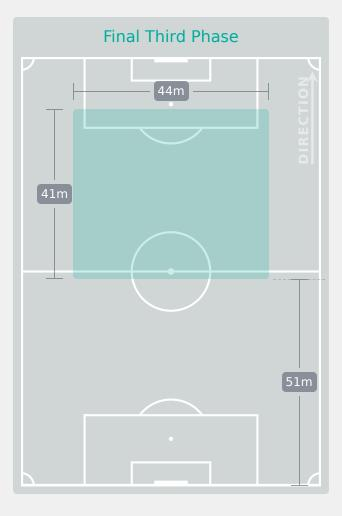


In Possession Line Height & Team Length











Attempted Line Breaks 15
Inside Shape 14
Outside Shape 1

DIRECTION OF PLAY

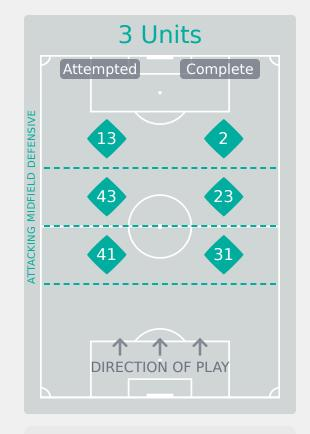
Attempted Line Breaks

137

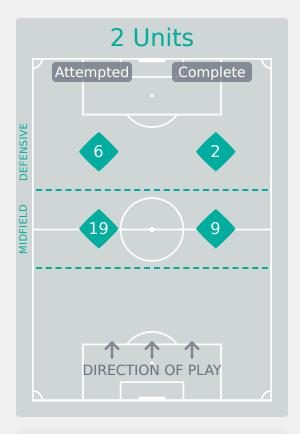






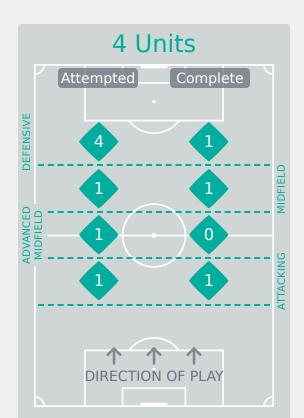


Attempted Line Breaks	97
Inside Shape	67
Outside Shape	30



Attempted Line Breaks	25
Inside Shape	19
Outside Shape	6





Attempted Line Breaks 7
Inside Shape 3
Outside Shape 4

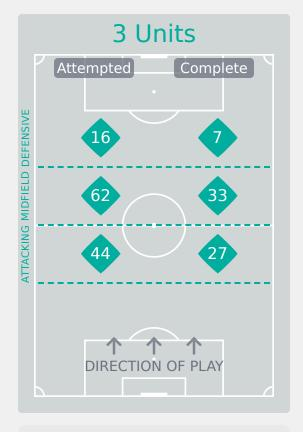
Attempted Line Breaks

165

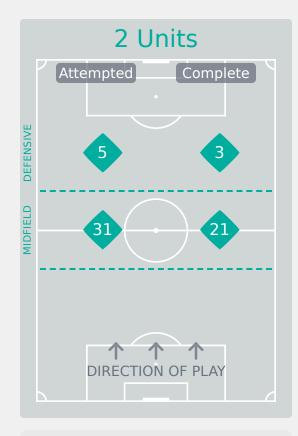








Attempted Line Breaks 122
Inside Shape 86
Outside Shape 36



Attempted Line Breaks 36
Inside Shape 20
Outside Shape 16





						4 U	nits			3 Units		21	Jnits		Direction		Di	istribution ⁻	Гуре
#	Player	Line Breaks Attempted	Line Breaks Completed	Line Break Completion %	Attacking Line	Attacking Midfield Line	Midfield Line	Defensive Line	Attacking Line	Midfield Line	Defensive Line	Midfield Line	Defensive Line	Through	Around	Over	Pass	Cross	Ball Progression
1	LINCOLN Chloe	17	12	71%	1	1			9	4		2		2	1	14	17		
3	CHINNAMA Naomi	16	11	69%				1	10	3		2		8	5	3	15		1
5	NASH Jessika	19	8	42%	1	1		1	4	5	4	3		2	5	12	17		2
6	KRUGER Zara	2	2	100%					2					2			2		
8	GROVE Sasha	25	10	40%			2		8	9	2	3	1	4	7	14	25		
9	OGRADY Ella	2	1	50%						1	1			2			2		
11	JOHNSON Kahli	3	2	67%						3				1		2	3		
13	TRIMIS Peta	5	4	80%			1		1	2		1		4	1		5		
14	WOODS Alicia	12	7	58%		1	2			6			3	5	2	5	12		
15	APOSTOLAKIS Alexia	12	6	50%					4	3	1	4		7		5	11		1
19	HOLLMAN Shay	17	8	47%			1	1	3	5	3	3	1	7	2	8	17		
4	GOOCH Lara	4	1	25%				1		1	1	1		1		3	4		
16	PRAKASH Avaani	1	1	100%							1				1		1		
20	MORRIS Tanaye																		
21	LUCHTMEIJER Amber	2								1			1		1	1	2		



						4 U	nits			3 Units		2 L	Inits		Direction		Di	stribution	Туре
#	Player	Line Breaks Attempted	Line Breaks Completed	Line Break Completion %	Attacking Line	Attacking Midfield Line	Midfield Line	Defensive Line	Attacking Line	Midfield Line	Defensive Line	Midfield Line	Defensive Line	Through	Around	Over	Pass	Cross	Ball Progression
1	BIYA Cathy	24	12	50%	0	0		1	14	7	0	2		2	0	22	24		
2	YANGA ZEH Estelle	31	19	61%	1				8	13	2	7		1	9	21	30		1
3	ESSIMI Marlene	13	5	38%					7	4		2		4	1	8	13		
4	MAAGUE Mariane	11	8	73%					7	2		2		4	3	4	11		
6	TOKO NJOYA Achta	15	9	60%			1		2	6	1	4	1	4	4	7	15		
7	LAMINE Mana	4	1	25%						2	1		1	1		3	2	1	1
10	ETO Naomi	7	4	57%		1				2	3	1		1	3	3	6		1
12	MBELE Bernadette	22	13	59%				1	4	11		6		4	6	12	21	1	
14	NGOCK Monique	18	12	67%					1	9		7	1	8	6	4	17	1	
17	DAHA Camilla	8	2	25%						3	4		1	3	2	3	6	2	
18	NGUELEU Nina	10	7	70%				2	1	2	4		1	2	7	1	7		3
8	MEVA Kiki	1	1	100%							1				1		1		
9	DIVAWISSA Victoire	1	1	100%						1						1	1		
11	NDJOCK POUHE Nicole																		
13	MBIANDJI Suzie																		

Passing Networks



# Passes From \downarrow to \rightarrow	LINCOLN Chloe	CHINNAMA Naomi	NASH Jessika	KRUGER Zara	GROVE Sasha	OGRADY Ella	JOHNSON Kahli	TRIMIS Peta	WOODS Alicia	APOSTOLAKIS Alexia	HOLLMAN Shay	GOOCH Lara	PRAKASH Avaani	MORRIS Tanaye	LUCHTMEIJER Amber
1 LINCOLN Chloe		5	3				1	1		8	6				1
3 CHINNAMA Naomi	4			1	5		2	1	4	8	6				
5 NASH Jessika		0		1				4		1	2				1
6 KRUGER Zara		1	5		2					1	1				1
8 GROVE Sasha		4		1			2	2	7	1	6				
9 OGRADY Ella		3					1		1						1
11 JOHNSON Kahli		1		1	6	1			1						
13 TRIMIS Peta			3	2	1		1		2	0		1			
14 WOODS Alicia		1			3	5	6	2		1	4	1	1		
15 APOSTOLAKIS Alexia	2	7	1	4	1		1	2	4		2				
19 HOLLMAN Shay	1	6	2		7	1	3	1	2	4		2	0		1
4 GOOCH Lara								1			0		0	1	
16 PRAKASH Avaani												1		0	0
20 MORRIS Tanaye			1												1
21 LUCHTMEIJER Amber											1				

Top 5 Player to Player Passers							
Player	Passed To	% of Total Team Passes					
LINCOLN Chloe	APOSTOLAKIS Alexia	3.8%					
CHINNAMA Naomi	APOSTOLAKIS Alexia	3.8%					
GROVE Sasha	WOODS Alicia	3.3%					
APOSTOLAKIS Alexia	CHINNAMA Naomi	3.3%					
HOLLMAN Shay	GROVE Sasha	3.3%					

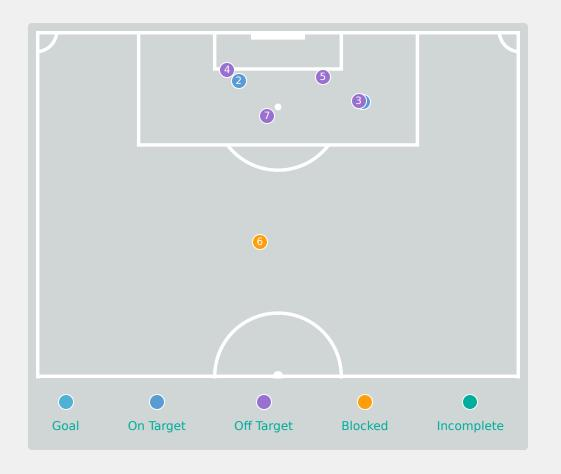
Passing Networks

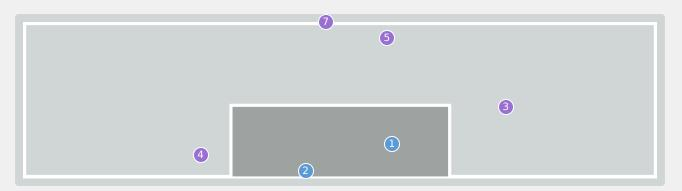


# Passes From \downarrow to \rightarrow	BIYA Cathy	YANGA ZEH Estelle	ESSIMI Marlene	MAAGUE Mariane	TOKO NJOYA Achta	LAMINE Mana	ETO Naomi	MBELE Bernadette	NGOCK Monique	DAHA Camilla	NGUELEU Nina	MEVA Kiki	DIVAWISSA Victoire	NDJOCK POUHE Nicole	MBIANDJI Suzie
1 BIYA Cathy		0	2	7	1		3	3	1	2	1				
2 YANGA ZEH Estelle	0		2		1	3	1		4	3					1
3 ESSIMI Marlene	2	6		6	1	1			4	1					
4 MAAGUE Mariane	5		2		2			5	2	2					
6 TOKO NJOYA Achta	2		1	1		2	3	5	5	2	1			2	
7 LAMINE Mana		1					2	2	4		2				
10 ETO Naomi		3	1		1	2		0	2	3	6				
12 MBELE Bernadette	1		1		6	2	4		0	5					1
14 NGOCK Monique		5	2	2	4	5	5	5		5	1				
17 DAHA Camilla		4			9		1	5	3		2	0			
18 NGUELEU Nina					2	2	4	1	1	6		0			
8 MEVA Kiki										1			0		1
9 DIVAWISSA Victoire														0	1
11 NDJOCK POUHE Nicole					1							1	1		0
13 MBIANDJI Suzie									1			1			

Top 5 Player to Player Passers							
layer	Passed To	% of Total Team Passes					
DAHA Camilla	TOKO NJOYA Achta	3.9%					
BIYA Cathy	MAAGUE Mariane	3.1%					
ESSIMI Marlene	MAAGUE Mariane	2.6%					
ESSIMI Marlene	YANGA ZEH Estelle	2.6%					
TO Naomi	NGUELEU Nina	2.6%					





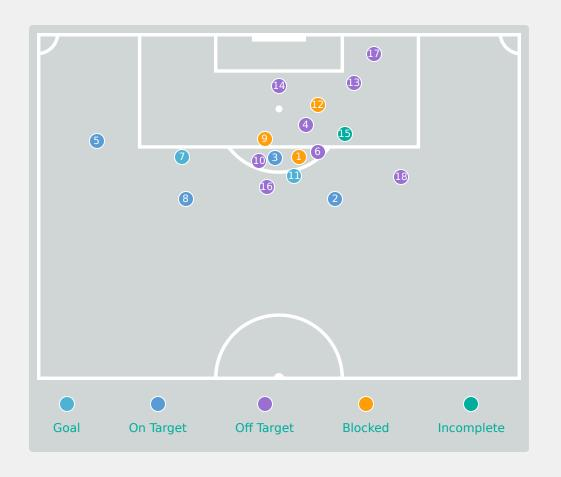


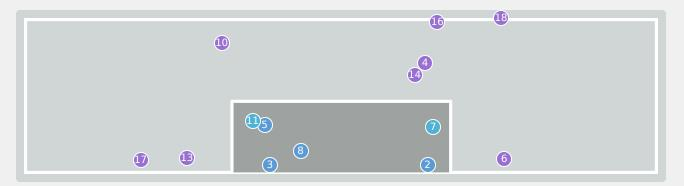
Key	Outcome	Shots
	Goals	0
	On Target	2
	Off Target	4
	Blocked	1
•	Incomplete	0



Time	Player	Outcome	Body Part	Delivery Type
6	9 OGRADY Ella	On Target - Saved	Left Foot	Pass
46	11 JOHNSON Kahli	On Target - Saved	Left Foot	Pass
50	13 TRIMIS Peta	Off Target	Right Foot	Pass
53	9 OGRADY Ella	Off Target	Left Foot	Corner
80	20 MORRIS Tanaye	Off Target	Right Foot	Freekick
83	13 TRIMIS Peta	Incomplete - Blocked	Right Foot	Loose Ball
95	4 GOOCH Lara	Off Target	Left Foot	Loose Ball







Key	Outcome	Shots
•	Goals	2
	On Target	4
	Off Target	8
	Blocked	3
	Incomplete	1



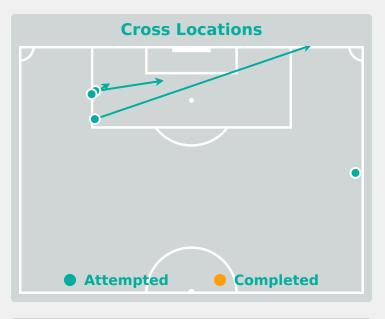
Time	Player	Outcome	Body Part	Delivery Type
11	10 ETO Naomi	Incomplete - Blocked	Right Foot	Pass
27	18 NGUELEU Nina	On Target - Saved	Right Foot	Pass
33	7 LAMINE Mana	On Target - Saved	Right Foot	Pass
40	6 TOKO NJOYA Achta	Off Target	Right Foot	Cross
44	17 DAHA Camilla	On Target - Saved	Right Foot	Ball Progression
46	7 LAMINE Mana	Off Target	Left Foot	Ball Progression
48	6 TOKO NJOYA Achta	On Target - Goal	Right Foot	Pass
51	17 DAHA Camilla	On Target - Saved	Right Foot	Pass
45	10 ETO Naomi	Incomplete - Blocked	Right Foot	Pass
57	6 TOKO NJOYA Achta	Off Target	Right Foot	Pass
60	10 ETO Naomi	On Target - Goal	Right Foot	Loose Ball
71	18 NGUELEU Nina	Incomplete - Blocked	Right Foot	Pass
71	7 LAMINE Mana	Off Target	Right Foot	Loose Ball
73	17 DAHA Camilla	Off Target	Right Foot	Cross
81	8 MEVA Kiki	Incomplete - Player On Ball Error	Right Foot	Loose Ball
88	6 TOKO NJOYA Achta	Off Target	Right Foot	Pass
89	13 MBIANDJI Suzie	Deflected Off Target - Defensive Event	Right Foot	Loose Ball

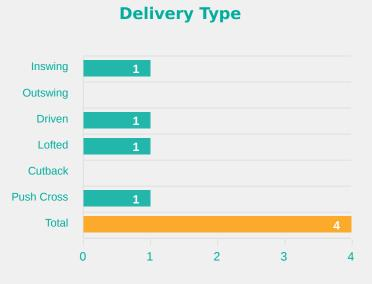


Time	Player	Outcome	Body Part	Delivery Type
90	8 MEVA Kiki	Off Target	Right Foot	Pass

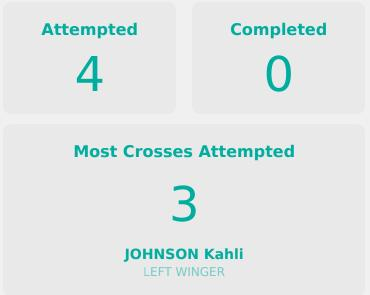
Crosses (Open Play)







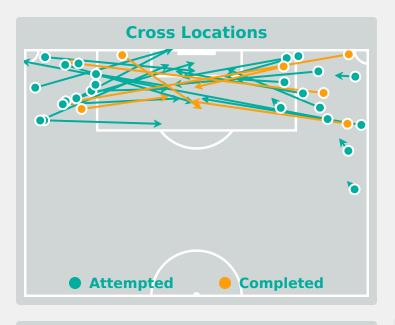


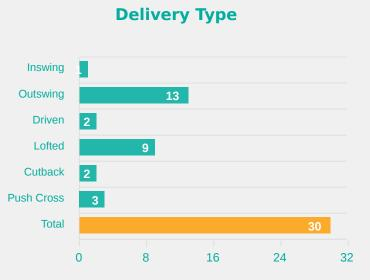


#	Player	Inswing	Outswing	Driven	Lofted	Cutback	Push Cross	Total Attempted
1	LINCOLN Chloe	0	0	0	0	0	0	0
3	CHINNAMA Naomi							
5	NASH Jessika							
6	KRUGER Zara							
8	GROVE Sasha						1	1
9	OGRADY Ella							
11	JOHNSON Kahli	1		1	1			3
13	TRIMIS Peta							
14	WOODS Alicia							
15	APOSTOLAKIS Alexia							
19	HOLLMAN Shay							
4	GOOCH Lara							
16	PRAKASH Avaani							
20	MORRIS Tanaye							
21	LUCHTMEIJER Amber							

Crosses (Open Play)













Offering to Receive

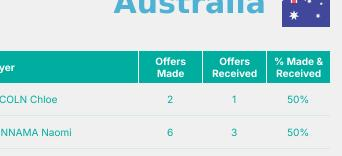




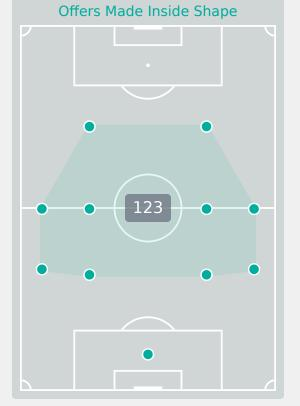


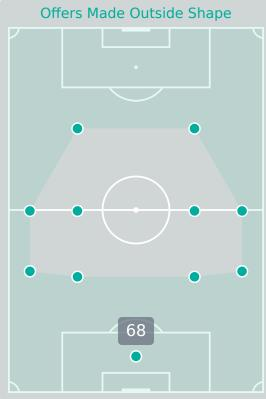




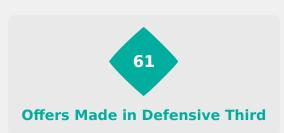








#	Player	Offers Made	Offers Received	% Made & Received
1	LINCOLN Chloe	2	1	50%
3	CHINNAMA Naomi	6	3	50%
5	NASH Jessika	8	5	62.5%
6	KRUGER Zara	36	5	13.9%
8	GROVE Sasha	7	4	57.1%
9	OGRADY Ella	14	4	28.6%
11	JOHNSON Kahli	14	6	42.9%
13	TRIMIS Peta	15	7	46.7%
14	WOODS Alicia	22	9	40.9%
15	APOSTOLAKIS Alexia	12	8	66.7%
19	HOLLMAN Shay	38	15	39.5%
4	GOOCH Lara	4	1	25%
16	PRAKASH Avaani	2	0	0%
20	MORRIS Tanaye	2	0	0%
21	LUCHTMEIJER Amber	9	2	22.2%



90

Offers Made in Middle Third

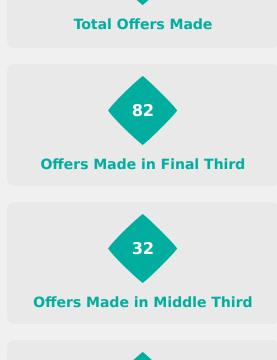
Offering to Receive

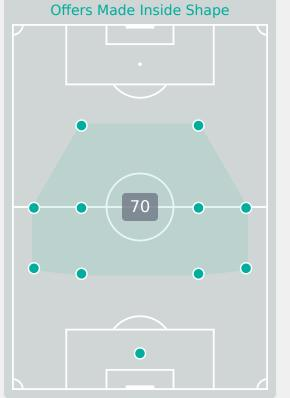


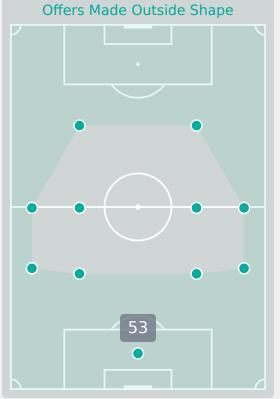












#	Player	Offers Made	Offers Received	% Made & Received
1	BIYA Cathy	0	0	0%
2	YANGA ZEH Estelle	4	2	50%
3	ESSIMI Marlene	2	1	50%
4	MAAGUE Mariane	1	1	100%
6	TOKO NJOYA Achta	35	12	34.3%
7	LAMINE Mana	16	7	43.8%
10	ETO Naomi	16	6	37.5%
12	MBELE Bernadette	9	3	33.3%
14	NGOCK Monique	19	10	52.6%
17	DAHA Camilla	4	2	50%
18	NGUELEU Nina	11	3	27.3%
8	MEVA Kiki	4	2	50%
9	DIVAWISSA Victoire	0	0	0%
11	NDJOCK POUHE Nicole	2	0	0%
13	MBIANDJI Suzie	0	0	0%

9
Offers Made in Defensive Third

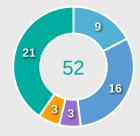
Movement to Receive



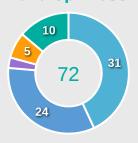
Movement Types by Phase

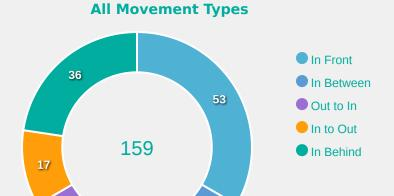


Progression Phase



Build Up Phase

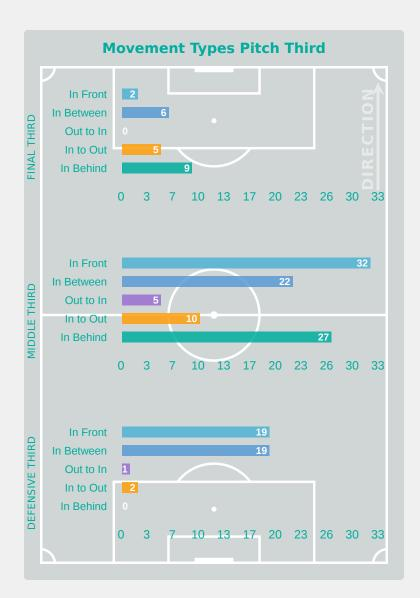




Top Ranked Players

47

Туре	Player	Movements
In Front	19 HOLLMAN Shay	21
In Between	6 KRUGER Zara	16
Out to In	13 TRIMIS Peta	3
In to Out	14 WOODS Alicia	7
In Behind	9 OGRADY Ella	13



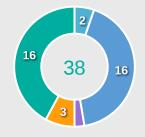
Movement to Receive



Movement Types by Phase



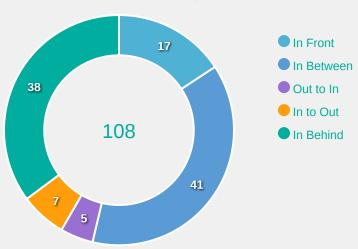
Progression Phase



Build Up Phase

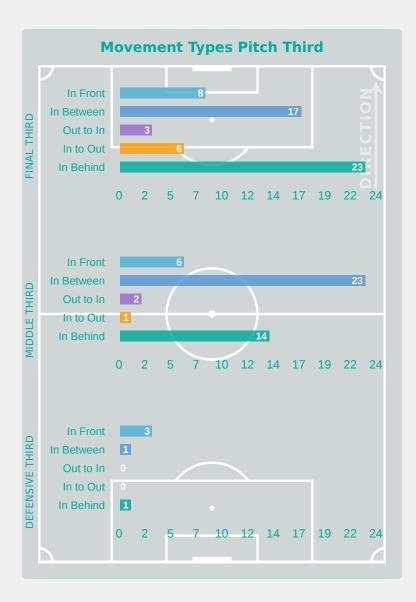


All Movement Types



Top Ranked Players

Туре	Player	Movements
In Front	6 TOKO NJOYA Achta	9
In Between	6 TOKO NJOYA Achta	18
Out to In	14 NGOCK Monique	2
In to Out	6 TOKO NJOYA Achta	4
In Behind	10 ETO Naomi	9





OUT OF POSSESSION

Australia 0 - 2 Cameroon

Defensive Actions



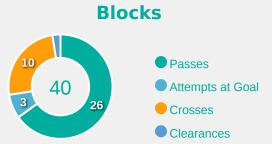


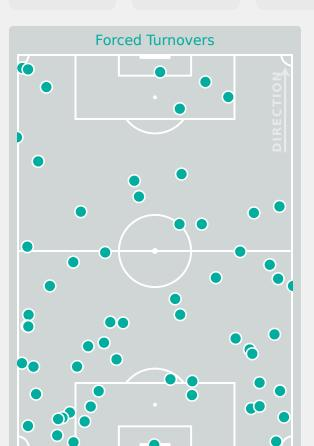


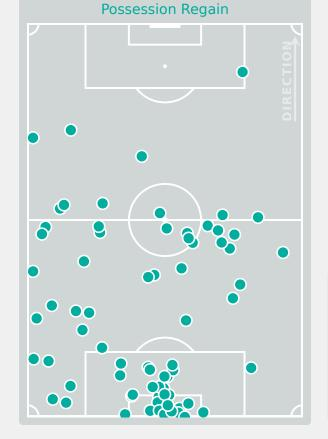


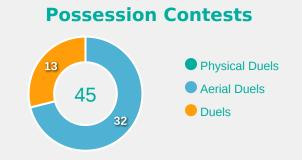












Most Possession Regains
16
LINCOLN Chloe GOALKEEPER

#	Player	Total Possession Regains
1	LINCOLN Chloe	16
3	CHINNAMA Naomi	5
5	NASH Jessika	5
6	KRUGER Zara	2
8	GROVE Sasha	8
9	OGRADY Ella	
11	JOHNSON Kahli	2
13	TRIMIS Peta	2
14	WOODS Alicia	5
15	APOSTOLAKIS Alexia	4
19	HOLLMAN Shay	6
4	GOOCH Lara	
16	PRAKASH Avaani	1
20	MORRIS Tanaye	
21	LUCHTMEIJER Amber	2

Defensive Actions



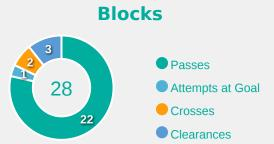






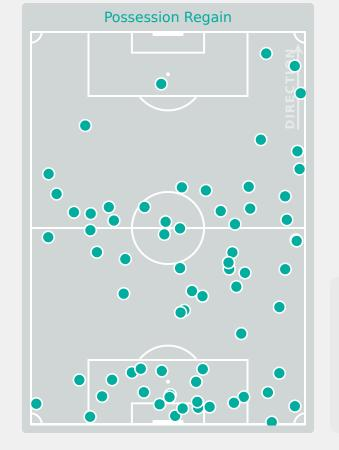


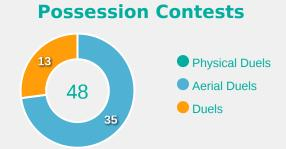






Forced Turnovers
DIRECTION .
•
•



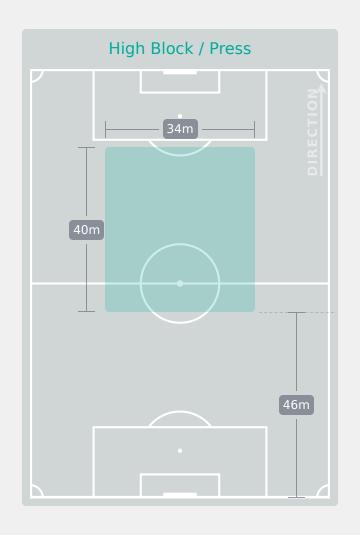


Most Possession Regains
16
BIYA Cathy GOALKEEPER

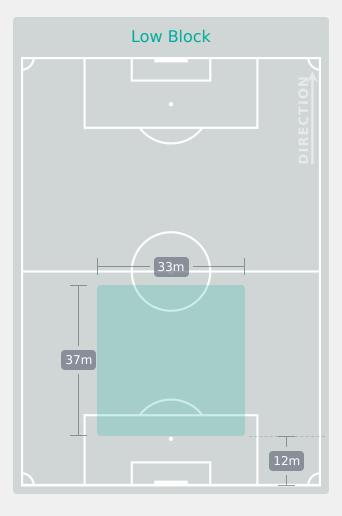
#	Player	Total Possession Regains
1	BIYA Cathy	16
2	YANGA ZEH Estelle	7
3	ESSIMI Marlene	5
4	MAAGUE Mariane	6
6	TOKO NJOYA Achta	3
7	LAMINE Mana	5
10	ETO Naomi	1
12	MBELE Bernadette	4
14	NGOCK Monique	1
17	DAHA Camilla	2
18	NGUELEU Nina	2
8	MEVA Kiki	
9	DIVAWISSA Victoire	1
11	NDJOCK POUHE Nicole	1
13	MBIANDJI Suzie	

Defensive Line Height & Team Length



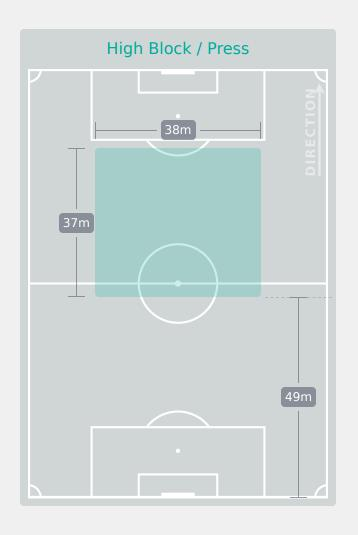


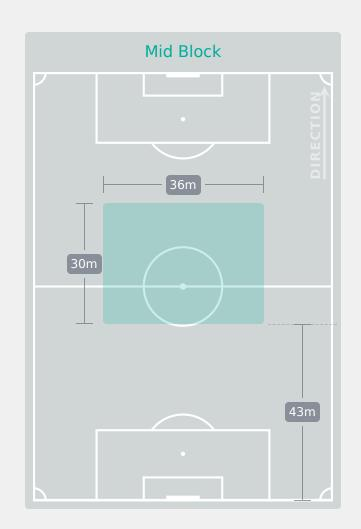


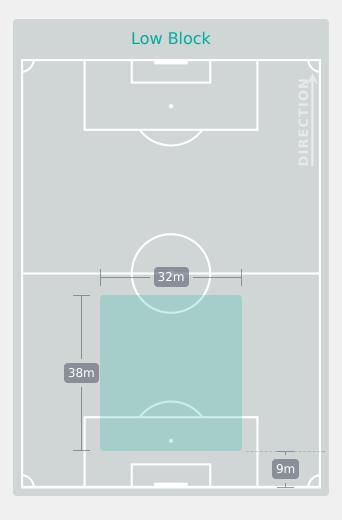


Defensive Line Height & Team Length









Defensive Pressure







215	Total Pressures	148
58	Direct Pressures	37
1.69s	Avg Pressure Duration	1.72s
63	Forced Turnovers	57
7.85s	Ball Recovery Time	8.31s
65	Pushing on into Pressing	32
117	Pushing on	79
43	Pressing Direction Inside	24
108	Pressing Direction Outside	93

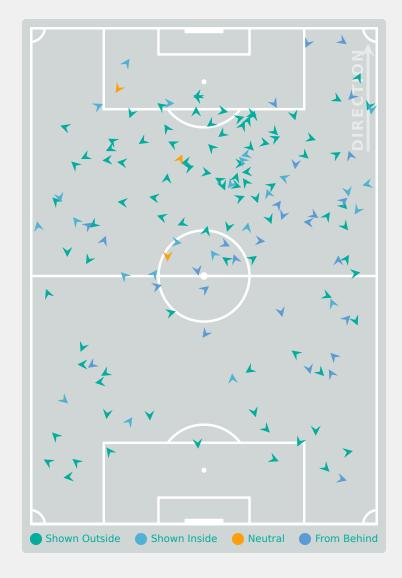
Most Direct
Pressures

10
WOODS Alicia
LEFT CENTRE MIDFIELD

Most Direct
Pressures

7

YANGA ZEH Estelle
RIGHT BACK





GOALKEEPING

Australia 0 - 2 Cameroon

Goalkeeping Involvement



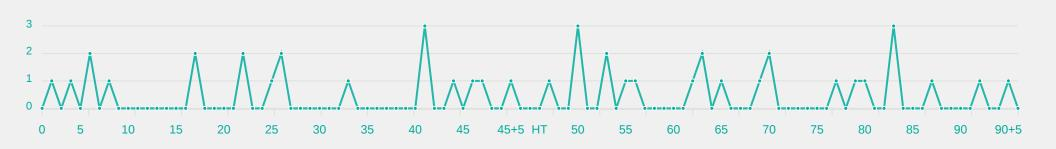
Australia GK Involvement Timeline





Cameroon

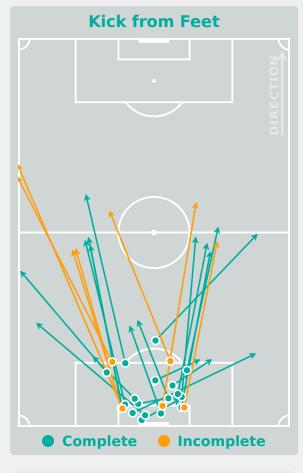
Cameroon GK Involvement Timeline

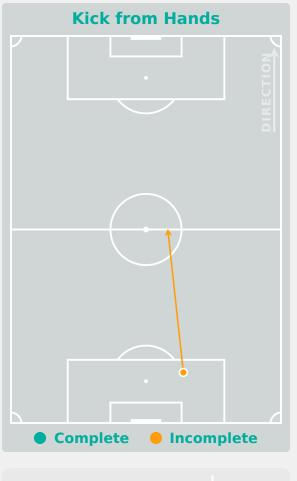


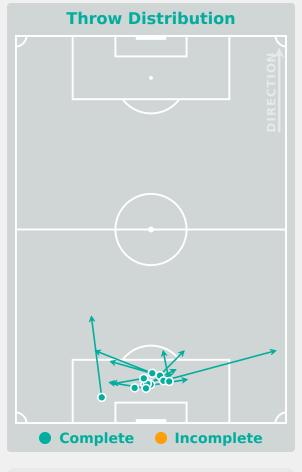


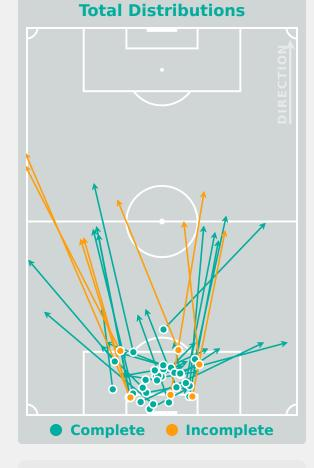
Goalkeeping Distribution













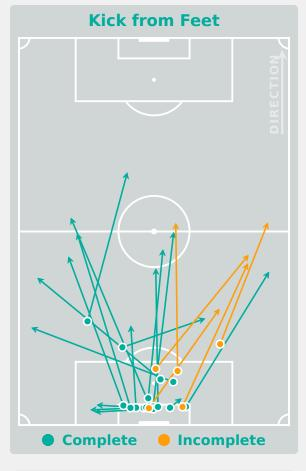


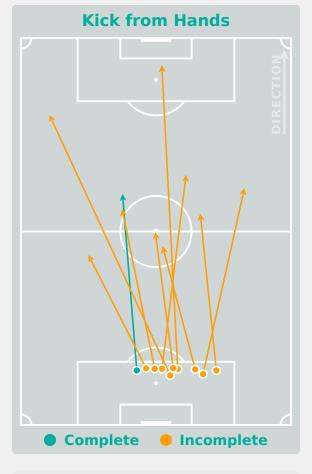


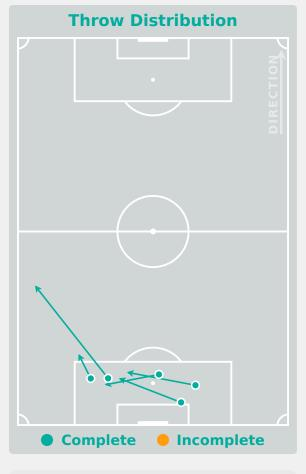


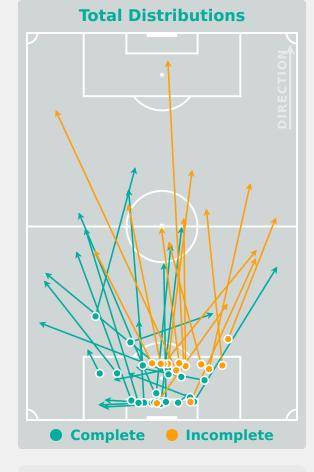
Goalkeeping Distribution













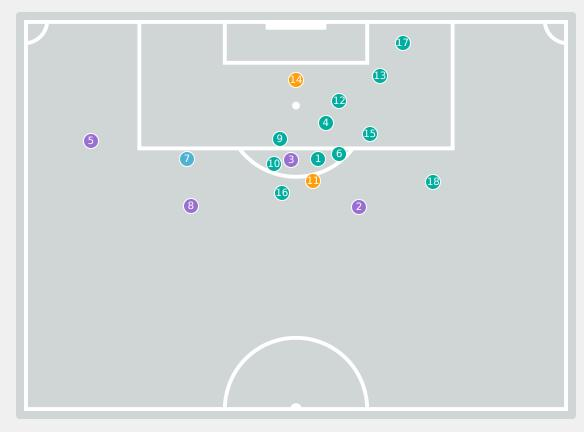




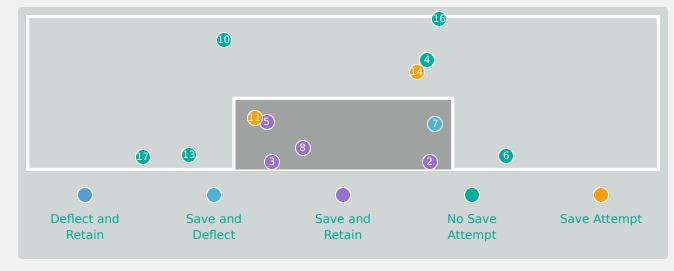


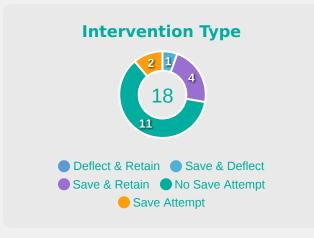
Goal Prevention









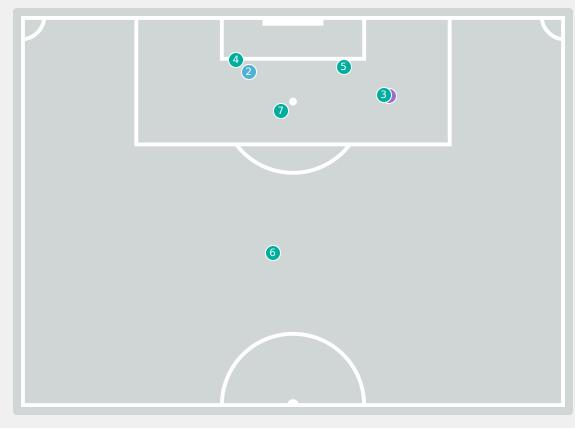




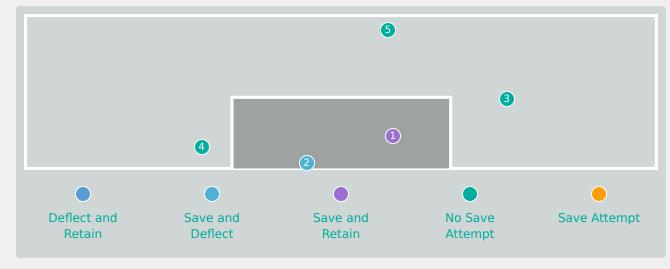
Total Attempts on Goal	Total Goal	Save &	Deflect &	Save &	Save	No Save
Faced	Interventions	Retain	Retain	Deflect	Attempt	Attempt
18	5	1	0	1	2	11

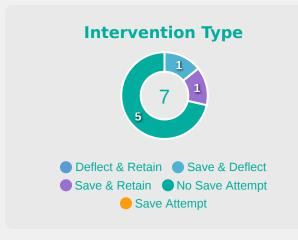
Goal Prevention

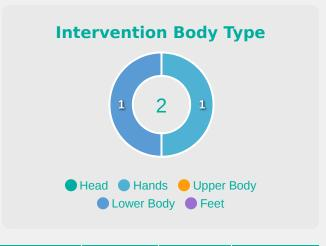











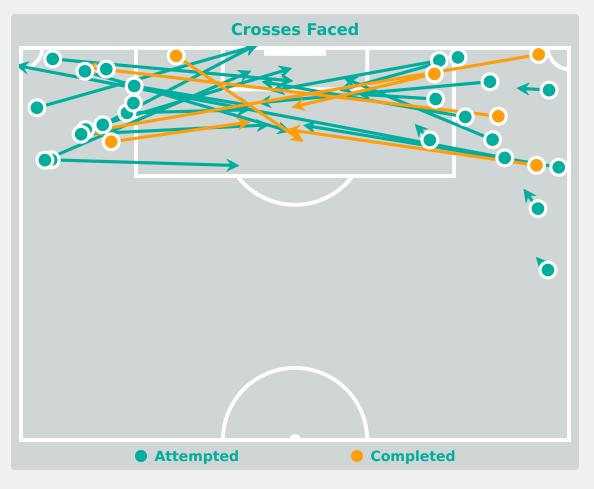


Total Attempts on Goal Faced	Total Goal	Save &	Deflect &	Save &	Save	No Save
	Interventions	Retain	Retain	Deflect	Attempt	Attempt
7	2	1	0	1	0	-

Aerial Control








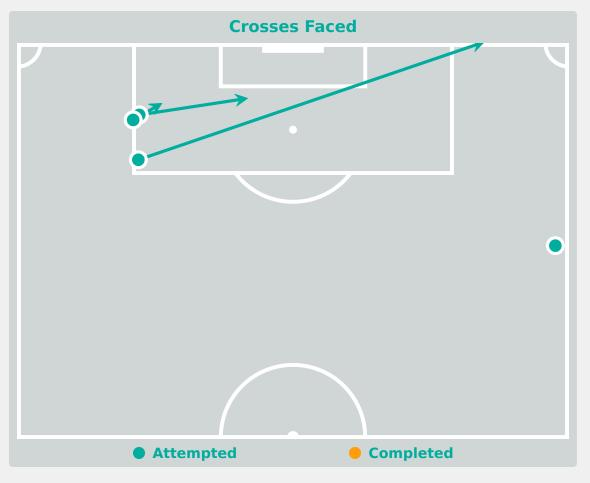
Delivery Types Faced

Total	In Swing	Out Swing	Driven	Lofted	Cutback	Push
36	6	13	2	10	2	3

Aerial Control







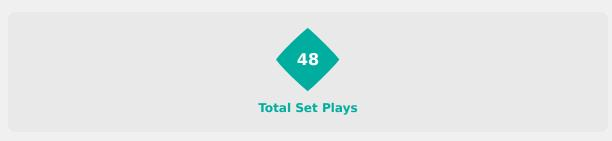
Delivery Types Faced

Total	In Swing	Out Swing	Driven	Lofted	Cutback	Push
10	3	2	1	3		1



SET PLAYS

Set Plays











Free Kicks						
Туре	Total					
Direct	13					
Direct (on target)						
Direct (off target)						
Indirect	3					



Corne	ers		
Delivery Type	From Left Side	From Right Side	Total
Direct to Area	2	3	5
Short			
Edge of Penalty Area			

Corne	rs
Delivery Style	Total
Inswing	2
Outswing	1
Driven	

Set Plays











Free Kicks						
Туре	Total					
Direct	3					
Direct (on target)						
Direct (off target)						
Indirect	2					



Corne	Corners						
Delivery Type	From Left Side	From Right Side	Total				
Direct to Area	2	4	6				
Short	1	1	2				
Edge of Penalty Area							

Corners	
Delivery Style	Total
Inswing	5
Outswing	
Driven	



INDIVIDUAL DATA IN POSSESSION

In Possession - Distributions





#	Player	Passes Attempted	Passes Completed	Pass Completion %	Switches of Play	Crosses Attempted	Crosses Completed	Line Breaks Attempted	Line Breaks Completed	Line Break Completion %	Ball Progressions	Take Ons	Step Ins	Attempts at Goal	Goals
1	LINCOLN Chloe	38	30	79%	0	0	0	17	12	71%	0	0	0	0	0
3	CHINNAMA Naomi	40	31	78%				16	11	69%	1		1		
5	NASH Jessika	33	15	45%				19	8	42%	2	1	1		
6	KRUGER Zara	17	12	71%		4	3	2	2	100%					
8	GROVE Sasha	55	28	51%		1		25	10	40%					
9	OGRADY Ella	8	6	75%				2	1	50%				2	
11	JOHNSON Kahli	16	10	62%		3		3	2	67%				1	
13	TRIMIS Peta	14	11	79%				5	4	80%				2	
14	WOODS Alicia	38	24	63%		2	1	12	7	58%					
15	APOSTOLAKIS Alexia	32	24	75%				12	6	50%	2		2		
19	HOLLMAN Shay	43	30	70%	1			17	8	47%					
4	GOOCH Lara	7	3	43%				4	1	25%				1	
16	PRAKASH Avaani	1	1	100%				1	1	100%					
20	MORRIS Tanaye	2	2	100%										1	
21	LUCHTMEIJER Amber	5	1	20%				2							

In Possession - Offers & Receptions



			Offer movement types								
#	Player	Total Offers	In Front	In Between	Out to In	In to Out	In Behind	No Movement	Offers Received		
1	LINCOLN Chloe	2						2	1		
3	CHINNAMA Naomi	6		1				5	3		
5	NASH Jessika	8	4				1	3	5		
6	KRUGER Zara	36	18	16		2			5		
8	GROVE Sasha	7	2					5	4		
9	OGRADY Ella	14		1			13		4		
11	JOHNSON Kahli	14	2	1		1	8	2	6		
13	TRIMIS Peta	15	2	2	3	3	4	1	7		
14	WOODS Alicia	22		11	1	7	2	1	9		
15	APOSTOLAKIS Alexia	12	3					9	8		
19	HOLLMAN Shay	38	21	12	1	1		3	15		
4	GOOCH Lara	4	1	1	1		1		1		
16	PRAKASH Avaani	2		1		1					
20	MORRIS Tanaye	2					2				
21	LUCHTMEIJER Amber	9		1		2	5	1	2		

In Possession - Distributions





#	Player	Passes Attempted	Passes Completed	Pass Completion %	Switches of Play	Crosses Attempted	Crosses Completed	Line Breaks Attempted	Line Breaks Completed	Line Break Completion %	Ball Progressions	Take Ons	Step Ins	Attempts at Goal	Goals
1	BIYA Cathy	36	22	61%	0	0	0	24	12	50%	0	0	0	0	0
2	YANGA ZEH Estelle	53	31	58%		4	1	31	19	61%	1	1			
3	ESSIMI Marlene	31	21	68%	2			13	5	38%					
4	MAAGUE Mariane	24	18	75%				11	8	73%	1		1		
6	TOKO NJOYA Achta	32	24	75%	1	1		15	9	60%				4	1
7	LAMINE Mana	27	12	44%	1	6	1	4	1	25%	2		2	3	
10	ETO Naomi	24	18	75%		2		7	4	57%	1	1		3	1
12	MBELE Bernadette	36	25	69%		10	4	22	13	59%	1	1			
14	NGOCK Monique	42	34	81%	1	1		18	12	67%	2		2		
17	DAHA Camilla	33	24	73%	1	8	1	8	2	25%	2	2		3	
18	NGUELEU Nina	24	16	67%	1	3	1	10	7	70%	5	2	3	2	
8	MEVA Kiki	3	2	67%				1	1	100%				2	
9	DIVAWISSA Victoire	1	1	100%				1	1	100%					
11	NDJOCK POUHE Nicole	3	3	100%											
13	MBIANDJI Suzie	3	2	67%		1								1	

In Possession - Offers & Receptions



		Offer movement types								
# Player	Total Offers	In Front	In Between	Out to In	In to Out	In Behind	No Movement	Offers Received		
1 BIYA Cathy										
2 YANGA ZEH Estelle	4					2	2	2		
3 ESSIMI Marlene	2	1					1	1		
4 MAAGUE Mariane	1						1	1		
6 TOKO NJOYA Achta	35	9	18		4	3	1	12		
7 LAMINE Mana	16	1	1	1		8	5	7		
10 ETO Naomi	16	1	6			9		6		
12 MBELE Bernadette	9					7	2	3		
14 NGOCK Monique	19	5	9	2	1	1	1	10		
17 DAHA Camilla	4			1		1	2	2		
18 NGUELEU Nina	11		5	1	1	4		3		
8 MEVA Kiki	4		1		1	2		2		
9 DIVAWISSA Victoire										
11 NDJOCK POUHE Nicole	2		1			1				
13 MBIANDJI Suzie										



INDIVIDUAL DATA OUT OF POSSESSION

Out of Possession





#	Player	Tackles Made / Won	Blocks	Interceptions	Pressing Direct	Pressing Indirect	Duels Won - Aerial	Duels Won - Physical	Possession Contests won	Clearances	Loose Ball Receptions	Pushing On	Pushing On into Pressing	Possession Regains	Possession Interrupted
1	LINCOLN Chloe	0 / 0	0	0	0	0	0	0	0	0	12	0	0	16	0
3	CHINNAMA Naomi	1/0	6		3	6	1		1	12	10	2	1	5	11
5	NASH Jessika	2 / 1	4	1	9	17	1		1	12	5	24	14	5	11
6	KRUGER Zara		1		5	21	2		2	1	7	22	11	2	1
8	GROVE Sasha	4/2	6	1	6	11				20	12	19	12	8	16
9	OGRADY Ella		2		1	4	1		1		1	4	2		1
11	JOHNSON Kahli	2 / 1	4		4	18	1		2	4	3	13	7	2	4
13	TRIMIS Peta	2 / 0	2	1	8	28	1		1	2	5	9	6	2	2
14	WOODS Alicia	2 / 0	3	1	10	14	7		7	1	13			5	2
15	APOSTOLAKIS Alexia		4	2	4	15	1		1	3	6	1		4	6
19	HOLLMAN Shay	6 / 2	4	2	6	9			1	10	15	6	3	6	7
4	GOOCH Lara		1		1	2				1	2	4	1		2
16	PRAKASH Avaani					1				1	2			1	
20	MORRIS Tanaye		1		1	1					1	1	1		1
21	LUCHTMEIJER Amber		3			10			1		3	12	7	2	1

Out of Possession





#	Player	Tackles Made / Won	Blocks	Interceptions	Pressing Direct	Pressing Indirect	Duels Won - Aerial	Duels Won - Physical	Possession Contests won	Clearances	Loose Ball Receptions	Pushing On	Pushing On into Pressing	Possession Regains	Possession Interrupted
1	BIYA Cathy	0 / 0		0	0		0	0	0	1	12		0	16	1
2	YANGA ZEH Estelle	6 / 2	3	1	7	3	2		3	8	9	2	1	7	9
3	ESSIMI Marlene	2 / 0	7	1	1	3	3		5	10	15	3		5	10
4	MAAGUE Mariane		2	1	1	8	1		3	9	6	1		6	5
6	TOKO NJOYA Achta	1/1	2		5	7	1		2	1	10	15	6	3	3
7	LAMINE Mana	4 / 1	5		3	15	4		4	3	12	10	4	5	5
10	ETO Naomi	1/0	2		5	22	1		2	1	11	9	6	1	1
12	MBELE Bernadette	2 / 1			1	4				8	8	8	1	4	3
14	NGOCK Monique	1/0	1		4	11			1	2	12	9	3	1	4
17	DAHA Camilla	2 / 1	3		5	15	4		5	2	11	7	5	2	3
18	NGUELEU Nina	2 / 0	3	1	3	22			1		9	13	4	2	2
8	MEVA Kiki	1/0			1						2	1	1		
9	DIVAWISSA Victoire					1				1		1	1	1	1
11	NDJOCK POUHE Nicole									1	1			1	
13	MBIANDJI Suzie				1						1				



INDIVIDUAL DATA PHYSICAL

Physical Data





#	Player	Total Distance (m)	Zone 1: 0-7 km/h (m)	Zone 2: 7-15 km/h (m)	Zone 3: 15-20 km/h (m)	Zone 4: 20-25 km/h (m)	Zone 5: 25+ km/h (m)	High Speed Runs (Zone 4)	Sprints (Zone 5)	Top Speed (km/h)
1	LINCOLN Chloe	4749.2	3810.9	913.6	24.7					19.6
3	CHINNAMA Naomi	9188.1	3639.3	4364.8	934.9	234.8	14.4	22.0	1.0	26.2
5	NASH Jessika	10025.5	3589.9	4998.0	1059.6	331.0	47.0	41.0	5.0	27.8
6	KRUGER Zara	9472.2	2468.7	5709.3	1203.5	90.7				24.8
8	GROVE Sasha	9544.8	3836.2	4190.1	1087.5	372.3	58.6	49.0	5.0	28.1
9	OGRADY Ella	6613.0	3187.7	2572.4	477.2	218.1	157.7	30.0	10.0	28.9
11	JOHNSON Kahli	6848.4	2482.9	3450.9	646.1	236.2	32.3	19.0	2.0	27.1
13	TRIMIS Peta	10932.9	3535.2	5440.0	1462.4	463.1	32.2	43.0	4.0	26.8
14	WOODS Alicia	12559.4	3105.7	7127.1	1864.8	436.2	25.5	41.0	3.0	27.2
15	APOSTOLAKIS Alexia	8360.9	3554.3	3680.1	880.4	239.0	7.2	25.0	2.0	26.0
19	HOLLMAN Shay	9418.6	3349.2	5050.2	914.0	101.7	3.5	8.0	1.0	25.1
4	GOOCH Lara	2059.3	777.7	935.4	229.7	63.2	53.4	12.0	3.0	29.4
16	PRAKASH Avaani	1059.3	311.4	644.1	100.9	2.9				21.0
20	MORRIS Tanaye	2188.5	842.9	1064.5	171.2	81.2	28.7	9.0	2.0	27.5
21	LUCHTMEIJER Amber	3491.8	1370.2	1458.2	412.9	173.6	76.9	25.0	7.0	27.7

Physical Data





#	Player	Total Distance (m)	Zone 1: 0-7 km/h (m)	Zone 2: 7-15 km/h (m)	Zone 3: 15-20 km/h (m)	Zone 4: 20-25 km/h (m)	Zone 5: 25+ km/h (m)	High Speed Runs (Zone 4)	Sprints (Zone 5)	Top Speed (km/h)
1	BIYA Cathy	4942.1	3570.8	1143.9	165.8	58.1	3.5	8.0	1.0	25.1
2	YANGA ZEH Estelle	9722.4	4133.9	4087.1	1076.5	399.9	25.0	37.0	3.0	26.3
3	ESSIMI Marlene	8870.4	4163.0	3867.4	590.9	194.2	54.9	25.0	6.0	28.1
4	MAAGUE Mariane	8854.6	3854.8	3824.5	699.7	364.7	110.8	34.0	9.0	28.8
6	TOKO NJOYA Achta	10047.3	3611.2	5350.4	915.7	162.8	7.1	18.0	1.0	25.9
7	LAMINE Mana	8648.3	3393.3	3850.4	898.4	372.8	133.4	46.0	10.0	28.8
10	ETO Naomi	8759.4	3652.2	3823.6	1018.1	235.8	29.6	28.0	3.0	27.9
12	MBELE Bernadette	9808.2	3610.2	4275.5	1090.3	641.5	190.6	70.0	16.0	29.9
14	NGOCK Monique	10549.6	3745.3	5221.0	1129.0	426.0	28.4	44.0	4.0	26.3
17	DAHA Camilla	9463.8	3879.6	3808.6	1304.7	400.5	70.4	51.0	4.0	27.7
18	NGUELEU Nina	7665.1	3493.4	2943.3	832.3	355.7	40.4	44.0	6.0	28.4
8	MEVA Kiki	1245.1	617.9	459.6	129.2	38.5				22.5
9	DIVAWISSA Victoire	576.4	153.3	331.1	89.1	2.9				20.7
11	NDJOCK POUHE Nicole	1027.5	430.3	308.9	250.6	30.7	7.0	5.0	1.0	25.5
13	MBIANDJI Suzie	952.0	365.3	451.0	132.9	2.8				20.3

