

POST MATCH SUMMARY REPORT



Paris Saint-Germain 0 - 1 Botafogo

Group B - Match 20 19 June 2025 18:00 Kick Off Rose Bowl Stadium

Match Summary - Teams



Paris Saint-Germain

STARTING

- 1 GK Gianluigi DONNARUMMA
- 2 DF Achraf HAKIMI
- DF LUCAS BERALDO
- 7 FW Khvicha KVARATSKHELIA
- 9 FW GONCALO RAMOS 4 55'
- 14 FW Desire DOUE + 79'
- 17 MF VITINHA
- 21 DF Lucas HERNANDEZ 4 55'
 - 24 MF Senny MAYULU 4 55'
- 33 MF Warren ZAIRE-EMERY 4 56'
- 51 DF Willian PACHO

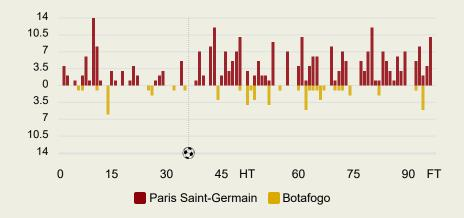
SUBSTITUTES

- 39 GK Matvei SAFONOV
- 80 GK Arnau TENAS
- DF Presnel KIMPEMBE
- DF MARQUINHOS
- 8 MF Fabian RUIZ 1 55'
- 19 MF LEE Kangin 19 79'
- 25 DF NUNO MENDES 1 55'
- 29 FW Bradley BARCOLA 1 55'
- 43 DF Noham KAMARA
- 49 FW Ibrahim MBAYE
- 87 MF JOAO NEVES 1 56'





Distribution in the Final Third





STARTING


- JOHN GK 12
- VITINHO DF 2
- **▶ 77'** ARTUR FW 7
- Jefferson SAVARINO MF 10
- **↓ 68'** ALEX TELLES DF 13
 - MARLON FREITAS MF 17
- Alexander BARBOZA DF 20
 - **♣ 87'** ALLAN MF 25
 - 57' GREGORE MF 26
 - JAIR CUNHA DF 32
- ⊕ 36' IGOR JESUS FW 99

SUBSTITUTES

- RAUL GK 1
- LEO LINCK GK 24
- Mateo PONTE DF 4
 - DANILO MF 5
- ↑ 77′ Alvaro MONTORO MF 8
 - NATHAN FW 16
 - MARCAL DF 21
- Santiago RODRIGUEZ MF 23
 - **↑ 87'** NEWTON MF 28
 - Joaquin CORREA FW 30
 - KAIO DF 31
 - Gonzalo MASTRIANI FW 39
 - DAVID RICARDO DF 57
- 89' 1 68' CUIABANO DF 66
 - ARTHUR CABRAL FW 98

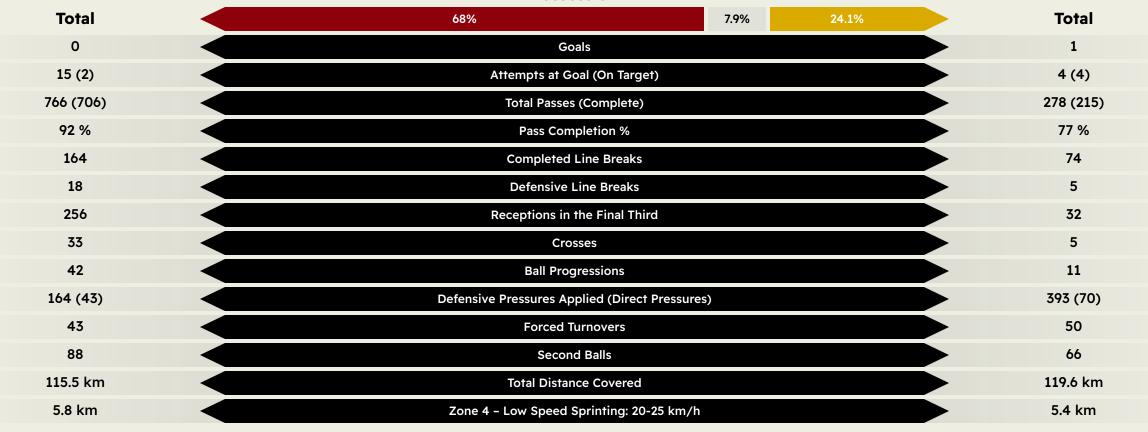
Match Summary - Key Statistics







Possession

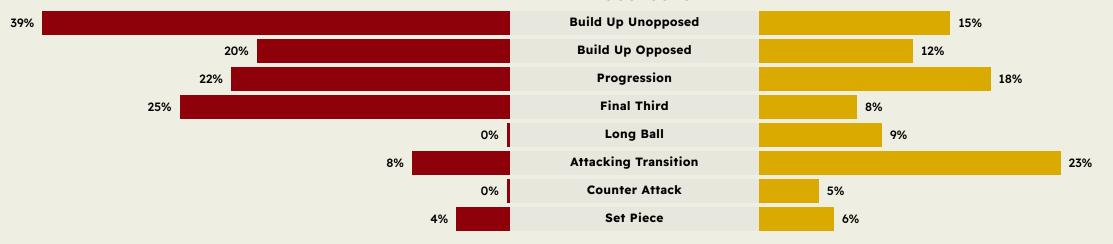




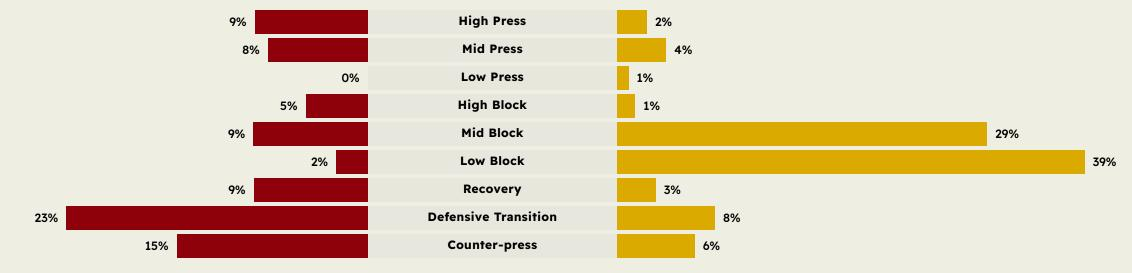
Phases of Play



IN POSSESSION



OUT OF POSSESSION





IN POSSESSION

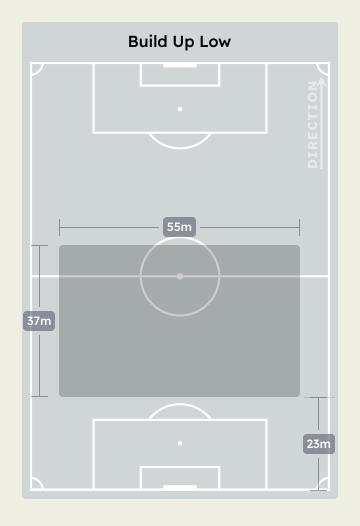


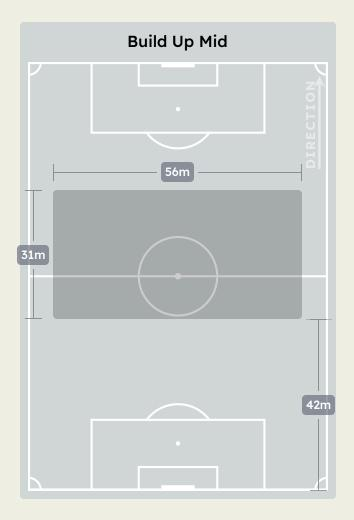


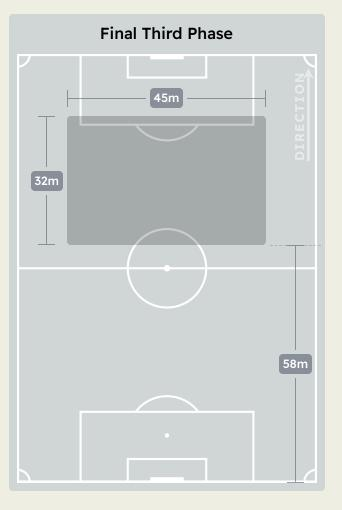
Paris Saint-Germain v Botafogo

In Possession Line Height & Team Length



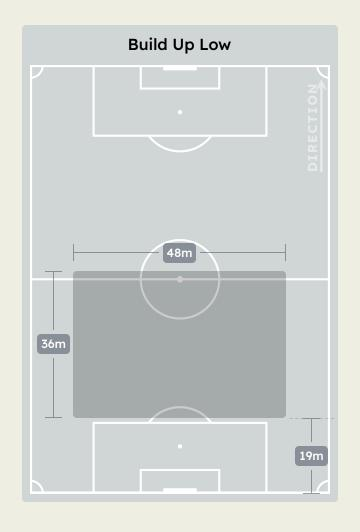


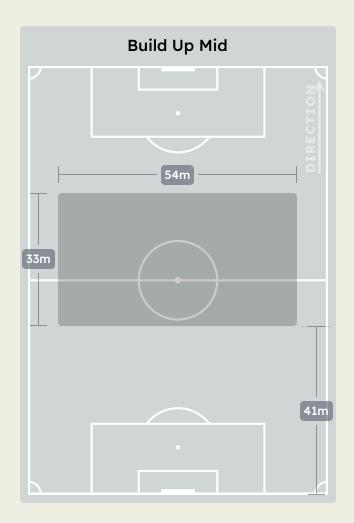


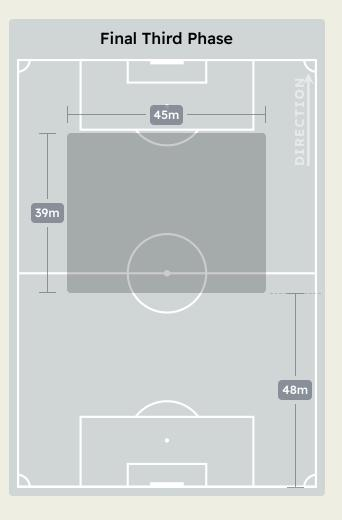


In Possession Line Height & Team Length

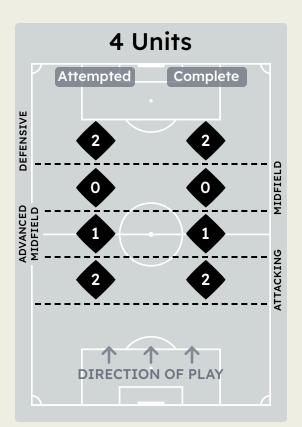












Attempted Line Breaks 5
Inside Shape 1
Outside Shape 4

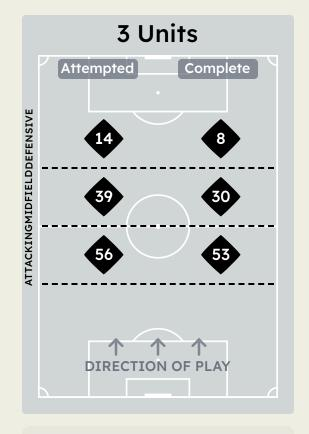
Attempted Line Breaks

197

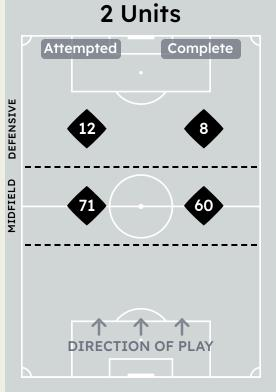








| Attempted Line Breaks | 109 |
|-----------------------|-----|
| Inside Shape | 31 |
| Outside Shape | 78 |



Attempted Line Breaks 83
Inside Shape 29
Outside Shape 54

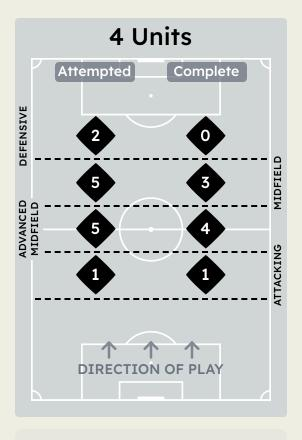


Attempted Line Breaks
112

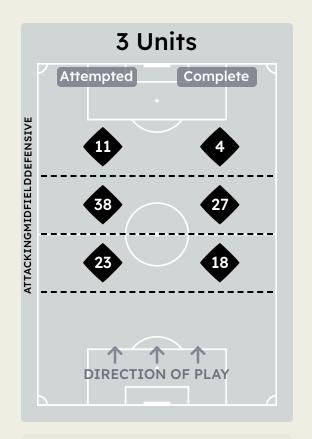




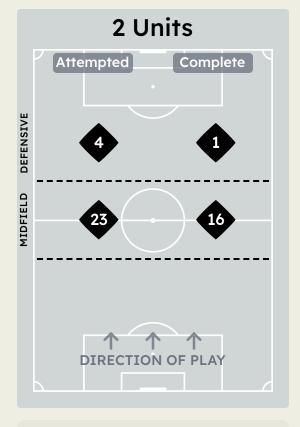




| Attempted Line Breaks | 13 |
|-----------------------|----|
| Inside Shape | 9 |
| Outside Shape | 4 |



| Attempted Line Breaks | 72 |
|-----------------------|----|
| Inside Shape | 46 |
| Outside Shape | 26 |



| Attempted Line Breaks | 27 |
|-----------------------|----|
| Inside Shape | 21 |
| Outside Shape | 6 |

Paris Saint-Germain



| | | | | | | 4 U | nits | | | 3 Units | | 2 (| Jnits | | Direction | | D | stribution 1 | Гуре |
|----|-----------------------|-----------------------------|-----------------------------|-------------------------------|-------------------|-------------------------------|------------------|-------------------|-------------------|------------------|-------------------|------------------|-------------------|---------|-----------|------|------|--------------|---------------------|
| # | Player | Line Breaks Attempted | Line Breaks Completed | Line Break Completion % | Attacking Line | Attacking Midfield Line | Midfield Line | Defensive Line | Attacking Line | Midfield Line | Defensive Line | Midfield Line | Defensive Line | Through | Around | Over | Pass | Cross | Ball Progression |
| 1 | Gianluigi DONNARUMMA | 1 | 1 | 100% | | | | | 1 | | | | | 1 | | | 1 | | |
| 2 | Achraf HAKIMI | 19 | 17 | 89% | | | | | 2 | 8 | 3 | 6 | | 1 | 16 | 2 | 18 | | 1 |
| 4 | LUCAS BERALDO | 25 | 24 | 96% | | | | 1 | 16 | 3 | | 5 | | 6 | 15 | 4 | 25 | | |
| 7 | Khvicha KVARATSKHELIA | 12 | 7 | 58% | | | | 1 | | 4 | 1 | 3 | 3 | 2 | 8 | 2 | 10 | 1 | 1 |
| 9 | GONCALO RAMOS | | | | | | | | | | | | | | | | | | |
| 14 | Desire DOUE | 11 | 7 | 64% | | | | | | 4 | 3 | 2 | 2 | 2 | 5 | 4 | 7 | 2 | 2 |
| 17 | VITINHA | 46 | 40 | 87% | | | | | 10 | 5 | 2 | 27 | 2 | 10 | 16 | 20 | 44 | 2 | |
| 21 | Lucas HERNANDEZ | 20 | 17 | 85% | 2 | | | | 14 | 3 | | 1 | | 2 | 16 | 2 | 20 | | |
| 24 | Senny MAYULU | 2 | 1 | 50% | | | | | | | 2 | | | 1 | | 1 | 2 | | |
| 33 | Warren ZAIRE-EMERY | 8 | 7 | 88% | | | | | 3 | 3 | | | 2 | 3 | 3 | 2 | 6 | | 2 |
| 51 | Willian PACHO | 8 | 7 | 88% | | 1 | | | 4 | | | 3 | | 1 | 6 | 1 | 8 | | |
| 8 | Fabian RUIZ | 13 | 10 | 77% | | | | | 2 | 2 | 1 | 8 | | 2 | 7 | 4 | 13 | | |
| 19 | LEE Kangin | 2 | 2 | 100% | | | | | | | | 2 | | | 1 | 1 | 2 | | |
| 25 | NUNO MENDES | 17 | 14 | 82% | | | | | 3 | 3 | | 10 | 1 | 2 | 12 | 3 | 14 | 1 | 2 |
| 29 | Bradley BARCOLA | 4 | 2 | 50% | | | | | | 1 | 2 | | 1 | 1 | 3 | | 1 | 1 | 2 |
| 87 | JOAO NEVES | 9 | 8 | 89% | | | | | 1 | 3 | | 4 | 1 | 1 | 6 | 2 | 8 | | 1 |



| | | | | | | 4 Uı | nits | | | 3 Units | | 2 (| Inits | | Direction | | Di | stribution [*] | Туре |
|----|--------------------|-----------------------------|-----------------------------|------------|-------------------|-------------------------------|------------------|-------------------|-------------------|------------------|-------------------|------------------|-------------------|---------|-----------|------|------|-------------------------|---------------------|
| # | Player | Line Breaks Attempted | Line Breaks Completed | Completion | Attacking Line | Attacking Midfield Line | Midfield Line | Defensive Line | Attacking Line | Midfield Line | Defensive Line | Midfield Line | Defensive Line | Through | Around | Over | Pass | Cross | Ball Progression |
| 12 | JOHN | 17 | 10 | 59% | | 1 | 2 | | 4 | 6 | 3 | 1 | | | | 17 | 17 | | |
| 2 | VITINHO | 8 | 6 | 75% | | | | | 3 | 2 | | 3 | | 1 | 3 | 4 | 8 | | |
| 7 | ARTUR | 7 | 5 | 71% | | | 1 | | | | 3 | 1 | 2 | 1 | 4 | 2 | 7 | | |
| 10 | Jefferson SAVARINO | 6 | 5 | 83% | | | | | | 3 | 2 | 1 | | 2 | 2 | 2 | 5 | | 1 |
| 13 | ALEX TELLES | 9 | 7 | 78% | 1 | | | | 4 | 2 | | 2 | | 1 | 5 | 3 | 9 | | |
| 17 | MARLON FREITAS | 12 | 11 | 92% | | | | | | 9 | | 3 | | 5 | 1 | 6 | 12 | | |
| 20 | Alexander BARBOZA | 20 | 6 | 30% | | 2 | 1 | | 6 | 6 | 2 | 2 | 1 | 2 | 2 | 16 | 20 | | |
| 25 | ALLAN | 2 | 2 | 100% | | | | | 1 | | | 1 | | 1 | 1 | | 2 | | |
| 26 | GREGORE | 10 | 9 | 90% | | | | | 2 | 3 | | 5 | | 6 | 2 | 2 | 10 | | |
| 32 | JAIR CUNHA | 9 | 7 | 78% | | 2 | | 1 | 3 | 2 | | 1 | | 4 | 2 | 3 | 9 | | |
| 99 | IGOR JESUS | 3 | 1 | 33% | | | | 1 | | 2 | | | | | 1 | 2 | 3 | | |
| 8 | Alvaro MONTORO | 4 | | | | | | | | | 1 | 2 | 1 | 1 | 1 | 2 | 4 | | |
| 23 | Santiago RODRIGUEZ | 2 | 2 | 100% | | | | | | 1 | | 1 | | 2 | | | 1 | | 1 |
| 28 | NEWTON | | | | | | | | | | | | | | | | | | |
| 66 | CUIABANO | 3 | 3 | 100% | | | 1 | | | 2 | | | | 1 | | 2 | 3 | | |

Passing Networks

Paris Saint-Germain



| # Passes From \downarrow to \rightarrow | Gianluigi DONNARUMMA | Achraf HAKIMI | LUCAS BERALDO | Khvicha KVARATSKHELIA | GONCALO RAMOS | Desire DOUE | VITINHA | Lucas HERNANDEZ | Senny MAYULU | Warren ZAIRE- EMERY | Willian PACHO | Fabian RUIZ | LEE Kangin | NUNO MENDES | Bradley BARCOLA | JOAO NEVES |
|---|-------------------------|------------------|------------------|--------------------------|------------------|----------------|---------|--------------------|-----------------|---------------------------|------------------|----------------|------------|----------------|--------------------|---------------|
| 1 Gianluigi DONNARUMMA | | 1 | 7 | 0 | 0 | 0 | 2 | 3 | 1 | 0 | 3 | 3 | 0 | 0 | 0 | 2 |
| 2 Achraf HAKIMI | 0 | | 5 | 4 | 3 | 29 | 16 | 1 | 1 | 6 | 6 | 2 | 5 | | | 3 |
| 4 LUCAS BERALDO | 2 | 20 | | 1 | | 10 | 17 | 1 | | 4 | 17 | 1 | 1 | 1 | | 3 |
| 7 Khvicha KVARATSKHELIA | | 1 | | | 1 | 5 | 7 | 12 | 5 | 5 | 1 | 2 | | | | 1 |
| 9 GONCALO RAMOS | | 4 | 1 | 1 | | | 1 | | | | | | | | | |
| 14 Desire DOUE | | 15 | 7 | 1 | 0 | | 3 | 1 | 3 | 7 | 2 | | | | | 1 |
| 17 VITINHA | | 25 | 17 | 15 | 1 | 7 | | 11 | 8 | 7 | 13 | 9 | 1 | 8 | 3 | 7 |
| 21 Lucas HERNANDEZ | 1 | | 2 | 11 | 1 | 1 | 15 | | 6 | 2 | 13 | | | | | |
| 24 Senny MAYULU | 3 | 3 | 1 | 5 | | | 9 | 3 | | 1 | 0 | | | | | |
| 33 Warren ZAIRE-EMERY | | 9 | 3 | 5 | 1 | 3 | 5 | 4 | 1 | | 1 | | | | | |
| 51 Willian PACHO | 4 | 4 | 18 | 4 | | | 23 | 12 | 1 | 1 | | 5 | 0 | 5 | 1 | 1 |
| 8 Fabian RUIZ | | | 2 | 1 | | 2 | 8 | | | | 1 | | 0 | 4 | 6 | 3 |
| 19 LEE Kangin | | | 2 | | | | 1 | | | | 1 | 1 | | 3 | 0 | 1 |
| 25 NUNO MENDES | | | 1 | 1 | | 2 | 4 | | | | 2 | 4 | 3 | | 4 | 3 |
| 29 Bradley BARCOLA | | | | 2 | | | 8 | | | | | | | 5 | | 0 |
| 87 JOAO NEVES | 1 | 7 | 1 | 2 | | | 8 | | | | 1 | 3 | | 3 | 3 | |

| Top 5 Player to Player Passers | | | | | | | | | |
|--------------------------------|------------------|---------------------------|--|--|--|--|--|--|--|
| Player | Passed To | % of Total Team Passes | | | | | | | |
| Achraf HAKIMI | Desire DOUE | 4.2% | | | | | | | |
| VITINHA | Achraf HAKIMI | 3.6% | | | | | | | |
| Willian PACHO | VITINHA | 3.3% | | | | | | | |
| LUCAS BERALDO | Achraf HAKIMI | 2.9% | | | | | | | |
| Willian PACHO | LUCAS BERALDO | 2.6% | | | | | | | |

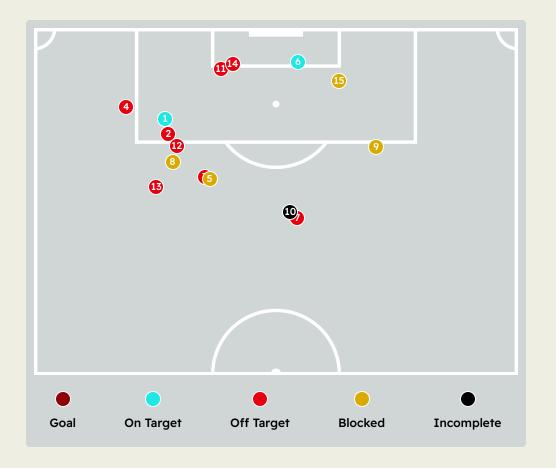
Passing Networks

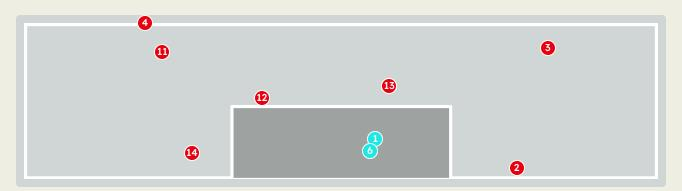


| # Passes From ↓ to → | JOHN | VITINHO | ARTUR | Jefferson SAVARINO | ALEX TELLES | MARLON FREITAS | Alexander BARBOZA | ALLAN | GREGORE | JAIR CUNHA | IGOR JESUS | Alvaro MONTORO | Santiago RODRIGUEZ | NEWTON | CUIABANO |
|-----------------------|------|---------|-------|-----------------------|----------------|-------------------|----------------------|-------|---------|---------------|---------------|-------------------|-----------------------|--------|----------|
| 12 JOHN | | 0 | 1 | 1 | 0 | 1 | 3 | 0 | 0 | 1 | 4 | 0 | 0 | 0 | 0 |
| 2 VITINHO | 0 | | 5 | | | | | 3 | 1 | | 1 | 1 | | | |
| 7 ARTUR | | 2 | | 1 | 2 | 2 | | | 1 | 1 | 3 | | | | |
| 10 Jefferson SAVARINO | | | 3 | | 3 | 5 | 4 | 2 | 1 | 1 | 2 | | | | |
| 13 ALEX TELLES | | | | 5 | | 2 | 4 | 1 | | | 1 | | | | |
| 17 MARLON FREITAS | | | 3 | 5 | 3 | | 0 | 2 | 3 | 5 | 5 | | | | |
| 20 Alexander BARBOZA | 5 | 1 | 1 | 2 | 2 | | | 0 | 2 | 1 | 1 | | | | |
| 25 ALLAN | | 3 | 1 | 1 | | 1 | 1 | | 3 | 2 | | 1 | | | |
| 26 GREGORE | 1 | 3 | 5 | 2 | | 9 | 1 | 3 | | 4 | 1 | | | | |
| 32 JAIR CUNHA | 3 | 2 | 2 | 2 | | 1 | 4 | | 6 | | 1 | 0 | | | |
| 99 IGOR JESUS | | 1 | 2 | 3 | 1 | 2 | | | 1 | 0 | | 2 | | 1 | 1 |
| 8 Alvaro MONTORO | | 2 | | | | | | | | | | | 0 | 1 | |
| 23 Santiago RODRIGUEZ | | | | | | 1 | | | | | 2 | | | 0 | 2 |
| 28 NEWTON | | 1 | | | | | | | | | | 1 | 0 | | 0 |
| 66 CUIABANO | | | | | | | 2 | | | | 1 | | 2 | 0 | |

| Top 5 Player to Player Passers | | | | | | | | | |
|--------------------------------|-----------------------|---------------------------|--|--|--|--|--|--|--|
| Player | Passed To | % of Total Team Passes | | | | | | | |
| GREGORE | MARLON FREITAS | 4.5% | | | | | | | |
| JAIR CUNHA | GREGORE | 3% | | | | | | | |
| VITINHO | ARTUR | 2.5% | | | | | | | |
| Jefferson SAVARINO | MARLON FREITAS | 2.5% | | | | | | | |
| ALEX TELLES | Jefferson SAVARINO | 2.5% | | | | | | | |





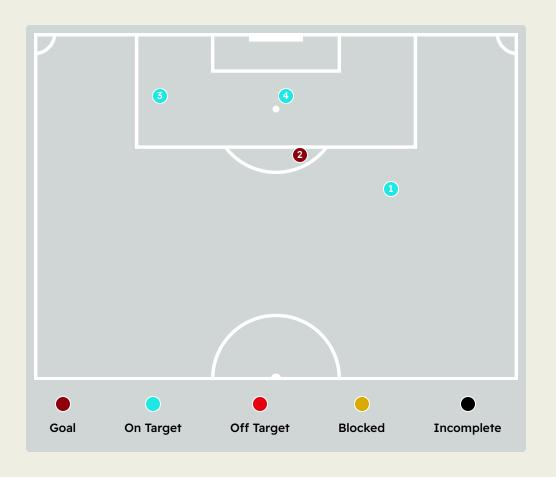



| Key | Outcome | Shots |
|-----|------------|-------|
| • | Goals | 0 |
| | On Target | 2 |
| • | Off Target | 8 |
| • | Blocked | 4 |
| • | Incomplete | 1 |



| Time | Player | Outcome | Body Part | Delivery Type |
|------|-------------------------|--|------------|------------------|
| 1 | 7 Khvicha KVARATSKHELIA | On Target - Saved | Right Foot | Pass |
| 5 | 7 Khvicha KVARATSKHELIA | Off Target | Left Foot | Pass |
| 7 | 14 Desire DOUE | Off Target | Right Foot | Pass |
| 19 | 7 Khvicha KVARATSKHELIA | Deflected Off Target - Defensive Event | Right Foot | Freekick |
| 34 | 51 Willian PACHO | Incomplete - Blocked | Left Foot | Loose Ball |
| 50 | 9 GONCALO RAMOS | On Target - Saved | Head | Freekick |
| 59 | 2 Achraf HAKIMI | Off Target | Right Foot | Freekick |
| 69 | 25 NUNO MENDES | Incomplete - Blocked | Left Foot | Pass |
| 69 | 14 Desire DOUE | Incomplete - Blocked | Right Foot | Ball Progression |
| 78 | 4 LUCAS BERALDO | Incomplete - Referee Event | Left Foot | Loose Ball |
| 85 | 87 JOAO NEVES | Deflected Off Target - Defensive Event | Head | Corner |
| 91 | 7 Khvicha KVARATSKHELIA | Off Target | Right Foot | Freekick |
| 93 | 17 VITINHA | Off Target | Right Foot | Pass |
| 95 | 19 LEE Kangin | Deflected Off Target - Defensive Event | Left Foot | Cross |
| 96 | 7 Khvicha KVARATSKHELIA | Incomplete - Blocked | Right Foot | Pass |





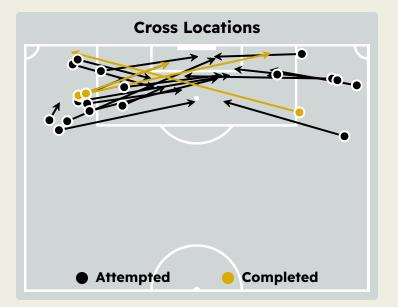


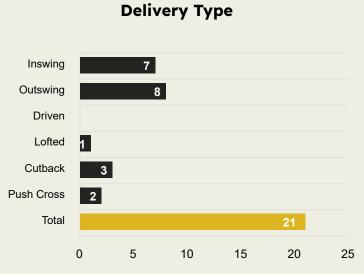
| Key | Outcome | Shots |
|-----|------------|-------|
| • | Goals | 1 |
| | On Target | 3 |
| • | Off Target | 0 |
| • | Blocked | 0 |
| • | Incomplete | 0 |

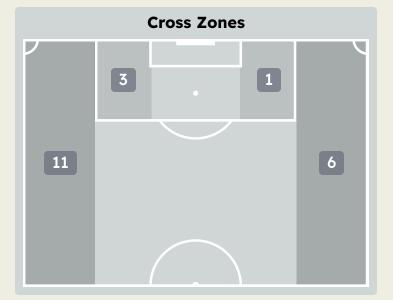


| Time | Player | Outcome | Body Part | Delivery Type |
|------|-----------------------|----------------------------|------------|------------------|
| 6 | 7 ARTUR | On Target - Saved | Left Foot | Pass |
| 35 | 99 IGOR JESUS | Deflected On Target - Goal | Right Foot | Ball Progression |
| 47 | 13 ALEX TELLES | On Target - Saved | Left Foot | Pass |
| 52 | 10 Jefferson SAVARINO | On Target - Saved | Head | Cross |

Crosses (Open Play)









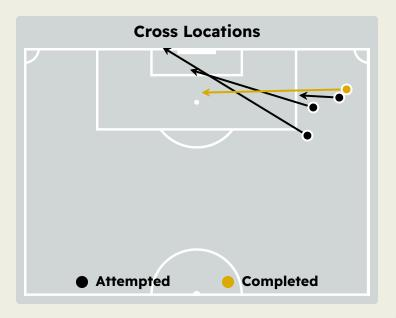
Paris Saint-Germain

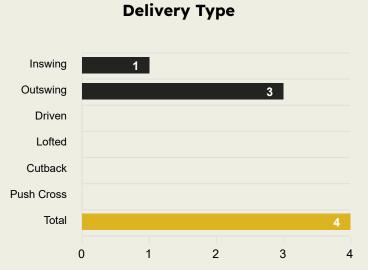


| # | Player | Inswing | Outswing | Driven | Lofted | Cutback | Push Cross | Total Attempted |
|----|-----------------------|---------|----------|--------|--------|---------|---------------|--------------------|
| 1 | Gianluigi DONNARUMMA | 0 | 0 | 0 | 0 | 0 | 0 | 0 |
| 2 | Achraf HAKIMI | | 1 | | | 1 | | 2 |
| 4 | LUCAS BERALDO | | | | | | | |
| 7 | Khvicha KVARATSKHELIA | 1 | 1 | | 1 | 1 | | 4 |
| 9 | GONCALO RAMOS | | | | | | | |
| 14 | Desire DOUE | 4 | 4 | | | | 1 | 9 |
| 17 | VITINHA | | | | | | | |
| 21 | Lucas HERNANDEZ | | | | | | | |
| 24 | Senny MAYULU | | | | | | | |
| 33 | Warren ZAIRE-EMERY | | | | | | | |
| 51 | Willian PACHO | | | | | | | |
| 8 | Fabian RUIZ | | | | | | | |
| 19 | LEE Kangin | | 1 | | | | | 1 |
| 25 | NUNO MENDES | | 1 | | | 1 | 1 | 3 |
| 29 | Bradley BARCOLA | 2 | | | | | | 2 |
| 87 | JOAO NEVES | | | | | | | |

Crosses (Open Play)







| | C | cross Zone | S | |
|---|---|------------|---|---|
| J | 0 | | 0 | |
| 0 | | | | 4 |
| | | | | |



| | | | | | | | | • |
|----|--------------------|---------|----------|--------|--------|---------|---------------|--------------------|
| # | Player | Inswing | Outswing | Driven | Lofted | Cutback | Push Cross | Total Attempted |
| 12 | JOHN | | | | | | | |
| 2 | VITINHO | | 3 | | | | | 3 |
| 7 | ARTUR | 1 | | | | | | 1 |
| 10 | Jefferson SAVARINO | | | | | | | |
| 13 | ALEX TELLES | | | | | | | |
| 17 | MARLON FREITAS | | | | | | | |
| 20 | Alexander BARBOZA | | | | | | | |
| 25 | ALLAN | | | | | | | |
| 26 | GREGORE | | | | | | | |
| 32 | JAIR CUNHA | | | | | | | |
| 99 | IGOR JESUS | | | | | | | |
| 8 | Alvaro MONTORO | | | | | | | |
| 23 | Santiago RODRIGUEZ | | | | | | | |
| 28 | NEWTON | | | | | | | |
| 66 | CUIABANO | | | | | | | |

Offering to Receive







RIGHT BACK



| # | Player | Offers Made | Offers Received | % Made & Received |
|----|-----------------------|----------------|--------------------|----------------------|
| 1 | Gianluigi DONNARUMMA | 6 | 1 | 16.7% |
| 2 | Achraf HAKIMI | 108 | 51 | 47.2% |
| 4 | LUCAS BERALDO | 8 | 6 | 75% |
| 7 | Khvicha KVARATSKHELIA | 46 | 16 | 34.8% |
| 9 | GONCALO RAMOS | 20 | 4 | 20% |
| 14 | Desire DOUE | 46 | 15 | 32.6% |
| 17 | VITINHA | 104 | 51 | 49% |
| 21 | Lucas HERNANDEZ | 8 | 2 | 25% |
| 24 | Senny MAYULU | 30 | 13 | 43.3% |
| 33 | Warren ZAIRE-EMERY | 30 | 7 | 23.3% |
| 51 | Willian PACHO | 20 | 10 | 50% |
| 8 | Fabian RUIZ | 28 | 8 | 28.6% |
| 19 | LEE Kangin | 11 | 4 | 36.4% |
| 25 | NUNO MENDES | 22 | 6 | 27.3% |
| 29 | Bradley BARCOLA | 11 | 4 | 36.4% |
| | | | | |

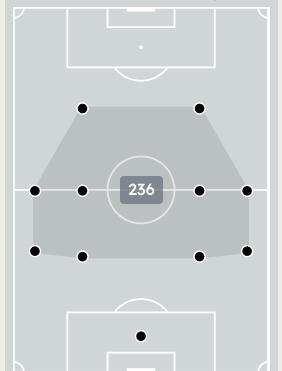
16

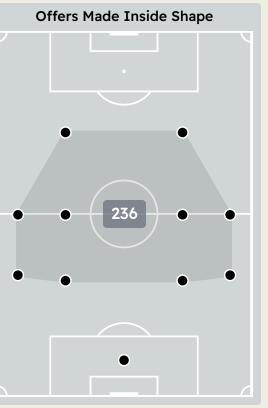
7

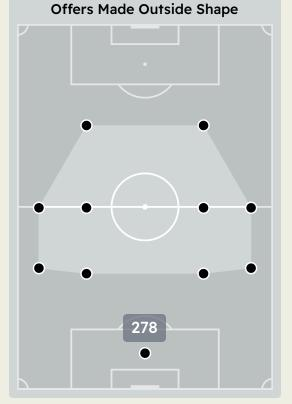
43.8%

JOAO NEVES









| Offers Made in Defensive Third |
|--------------------------------|

Offers Made in Middle Third

Offering to Receive



2

6

2

1

0

0

18.2%

17.1%

100%

20%

0%

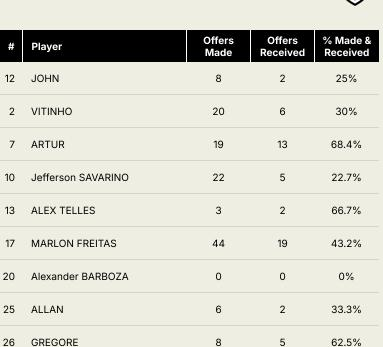
0%











11

35

2

5

0

0

32 JAIR CUNHA

IGOR JESUS

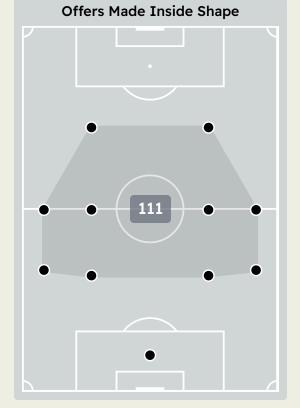
8 Alvaro MONTORO

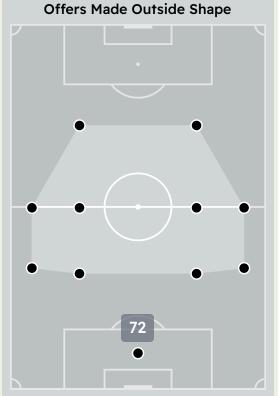
23 Santiago RODRIGUEZ

NEWTON

CUIABANO

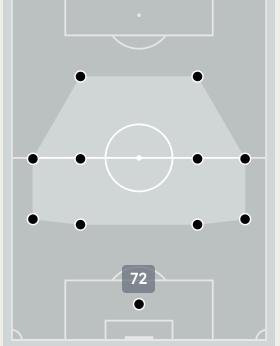






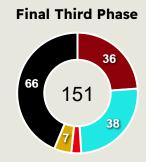
| 34 |
|--------------------------------|
| Offers Made in Defensive Third |

Offers Made in Middle Third

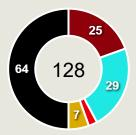


Movement to Receive

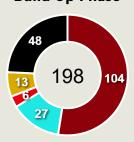
Movement Types by Phase



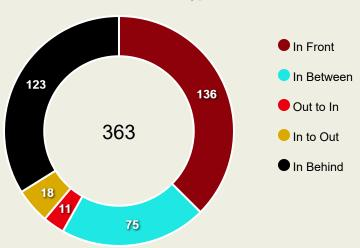
Progression Phase



Build Up Phase



All Movement Types

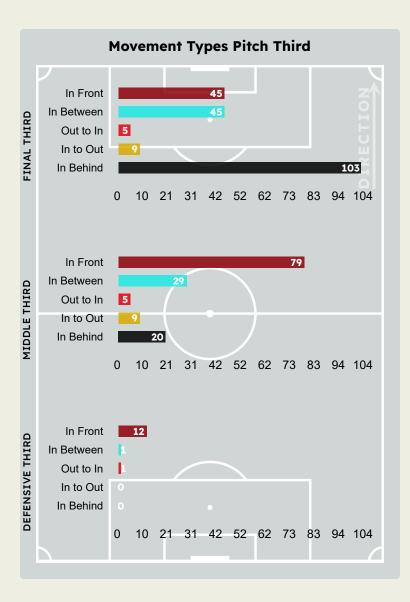


Top Ranked Players

| Туре | Player | Movements |
|------------|-----------------|-----------|
| In Front | 17 VITINHA | 59 |
| In Between | 17 VITINHA | 18 |
| Out to In | 2 Achraf HAKIMI | 2 |
| In to Out | 14 Desire DOUE | 3 |
| In Behind | 2 Achraf HAKIMI | 34 |

Paris Saint-Germain





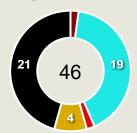
Movement to Receive



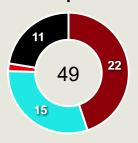
Movement Types by Phase



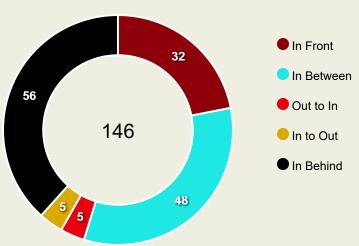
Progression Phase



Build Up Phase

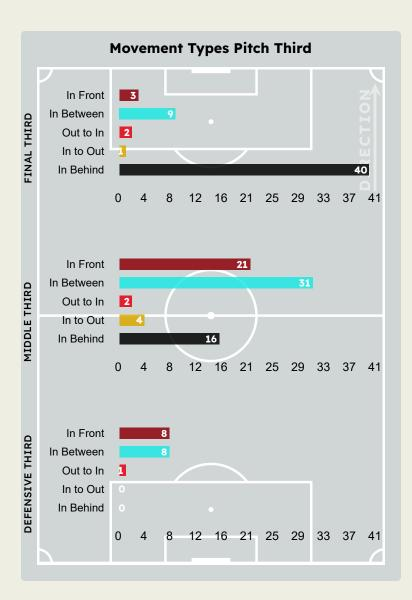


All Movement Types



Top Ranked Players

| Туре | Player | Movements |
|------------|-------------------|-----------|
| In Front | 17 MARLON FREITAS | 18 |
| In Between | 17 MARLON FREITAS | 22 |
| Out to In | 2 VITINHO | 1 |
| In to Out | 2 VITINHO | 1 |
| In Behind | 99 IGOR JESUS | 23 |





OUT OF POSSESSION





Paris Saint-Germain v Botafogo

Defensive Actions

Paris Saint-Germain



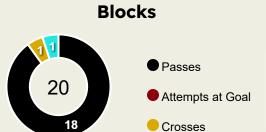




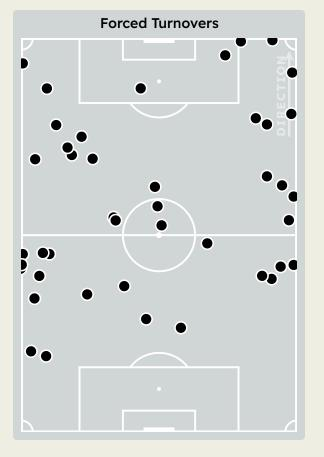


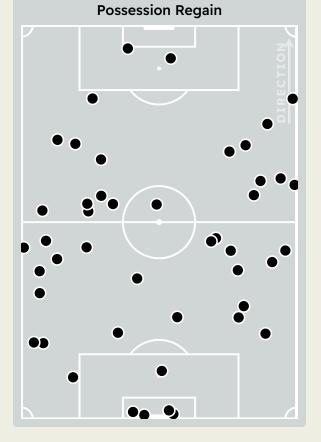




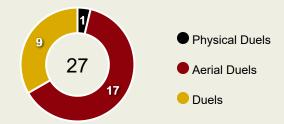












Most Possession Regains

LUCAS BERALDO RIGHT CENTRE BACK

| # | Player | Total Possession Regains |
|----|-----------------------|--------------------------------|
| 1 | Gianluigi DONNARUMMA | 5 |
| 2 | Achraf HAKIMI | 4 |
| 4 | LUCAS BERALDO | 7 |
| 7 | Khvicha KVARATSKHELIA | 2 |
| 9 | GONCALO RAMOS | |
| 14 | Desire DOUE | 1 |
| 17 | VITINHA | 5 |
| 21 | Lucas HERNANDEZ | 3 |
| 24 | Senny MAYULU | 1 |
| 33 | Warren ZAIRE-EMERY | 3 |
| 51 | Willian PACHO | 4 |
| 8 | Fabian RUIZ | 1 |
| 19 | LEE Kangin | |
| 25 | NUNO MENDES | 2 |
| 29 | Bradley BARCOLA | |
| 87 | JOAO NEVES | 4 |

Defensive Actions





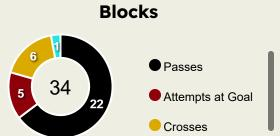






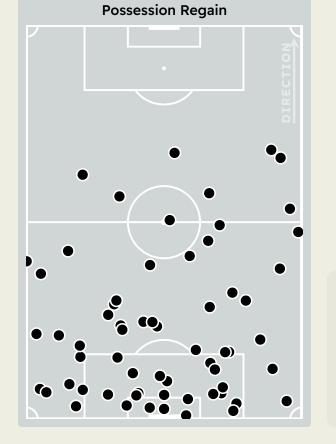


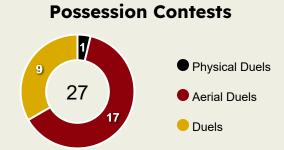






| Forced Turnovers |
|------------------|
| DIRECTICAL |
| |
| |
| |

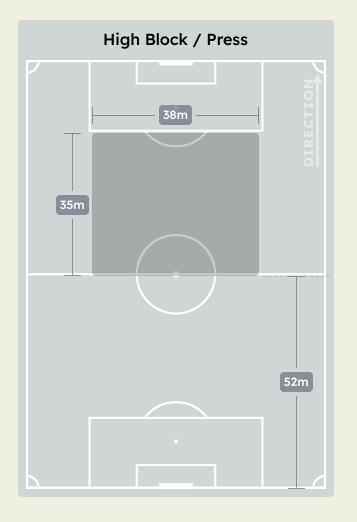


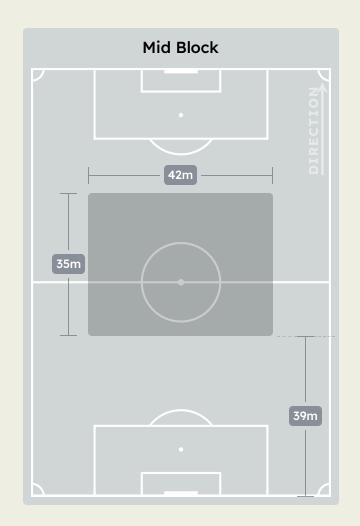


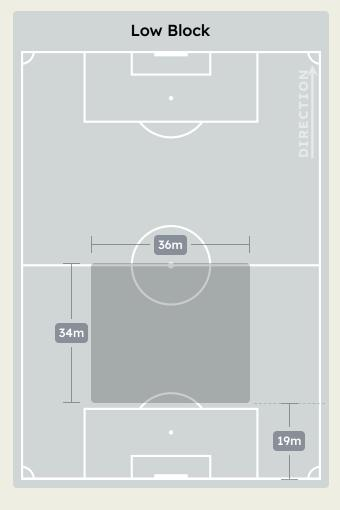
| # | Player | Total Possession Regains |
|----|--------------------|--------------------------------|
| 12 | JOHN | 6 |
| 2 | VITINHO | 5 |
| 7 | ARTUR | 2 |
| 10 | Jefferson SAVARINO | 1 |
| 13 | ALEX TELLES | 1 |
| 17 | MARLON FREITAS | 3 |
| 20 | Alexander BARBOZA | 12 |
| 25 | ALLAN | 1 |
| 26 | GREGORE | 5 |
| 32 | JAIR CUNHA | 5 |
| 99 | IGOR JESUS | 3 |
| 8 | Alvaro MONTORO | |
| 23 | Santiago RODRIGUEZ | 1 |
| 28 | NEWTON | 1 |
| 66 | CUIABANO | 2 |

Defensive Line Height & Team Length



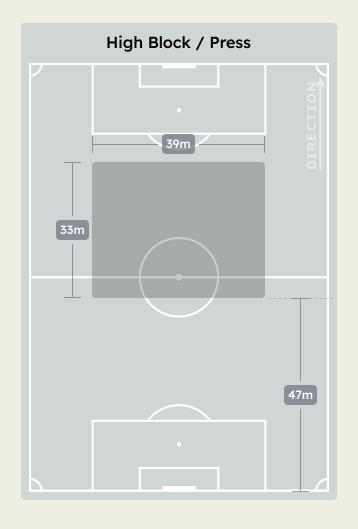


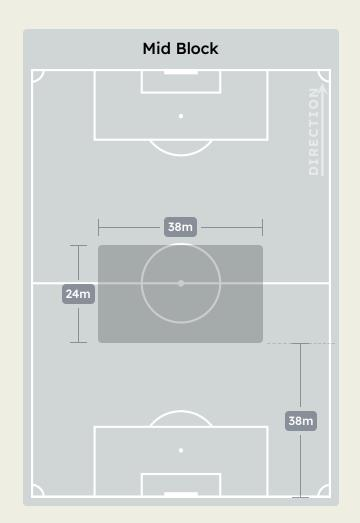


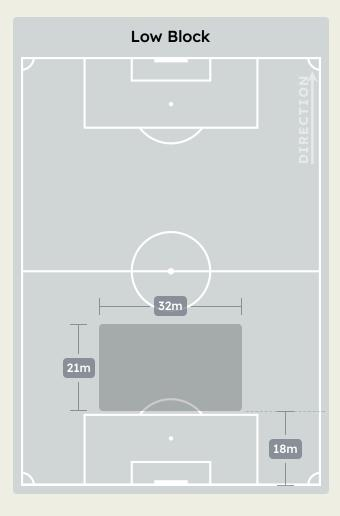


Defensive Line Height & Team Length









Defensive Pressure



Paris Saint-Germain





| 164 | | Total Pressures | | 393 |
|-------------------------------|------------------------------|--------------------------|-----|--------|
| 43 | | Direct Pressures | | 70 |
| 1.6s | Avg Pressure Duration | | | 1.5s |
| 43 | | Forced Turnovers | | 50 |
| 10.37s Ba | | Ball Recovery Time | | 27.38s |
| 53 | | Pushing on into Pressing | | 175 |
| 128 | | Pushing on | | 291 |
| 33 | 33 Pressing Direction Inside | | | 57 |
| 86 Pressing Direction Outside | | | 241 | |
| | | | | |

Most Direct Pressures

9
Khvicha KVARATSKHELIA
LEFT WINGER

Most Direct Pressures

9
VITINHO
RIGHT BACK





GOALKEEPING





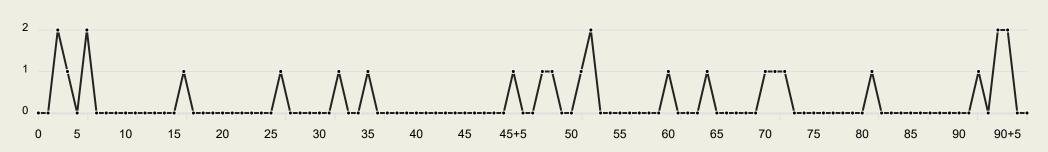
Paris Saint-Germain v Botafogo

Goalkeeping Involvement



Paris Saint-Germain

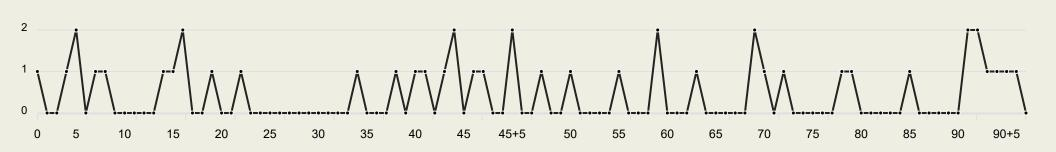
Paris Saint-Germain GK Involvement Timeline







Botafogo GK Involvement Timeline

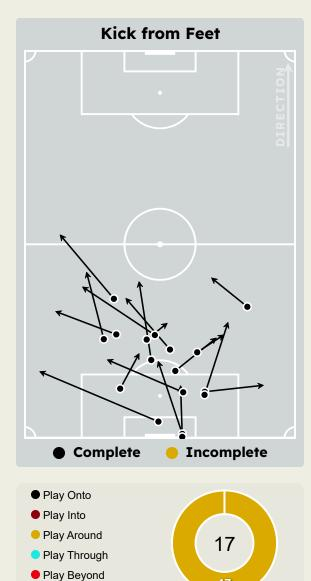




Goalkeeping Distribution

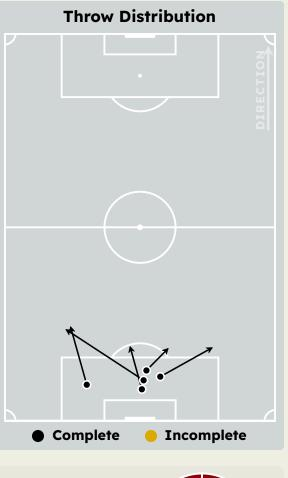
Paris Saint-Germain

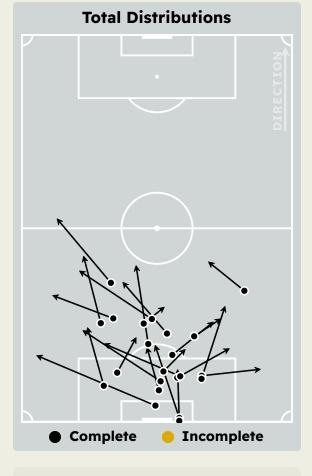




Other





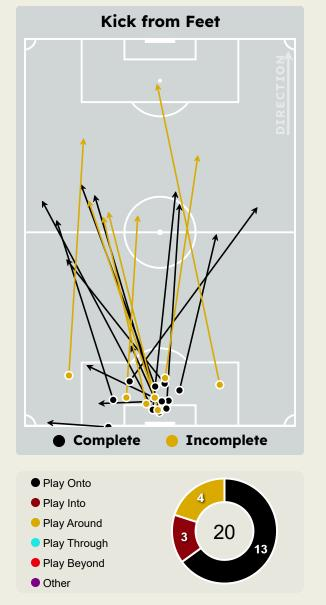


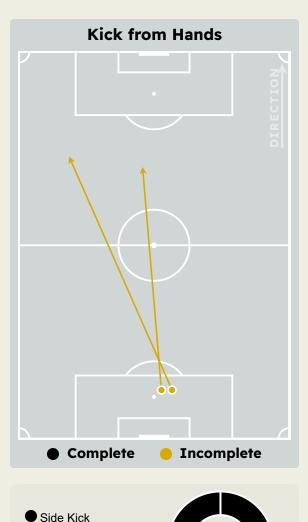




Goalkeeping Distribution

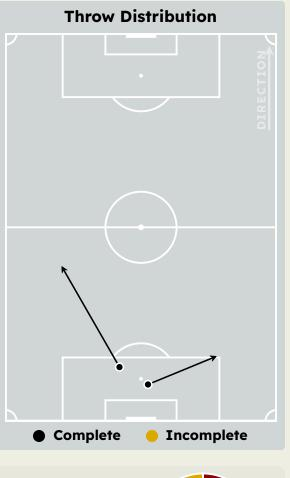


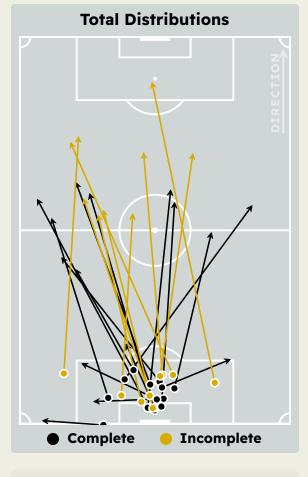




From Hands

Drop Kick





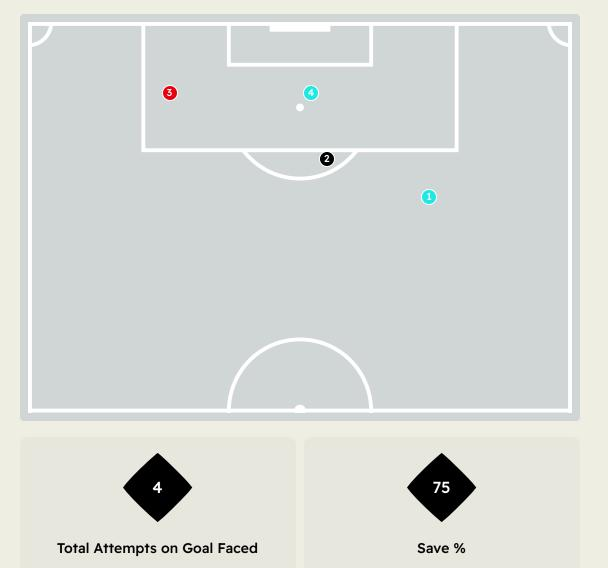


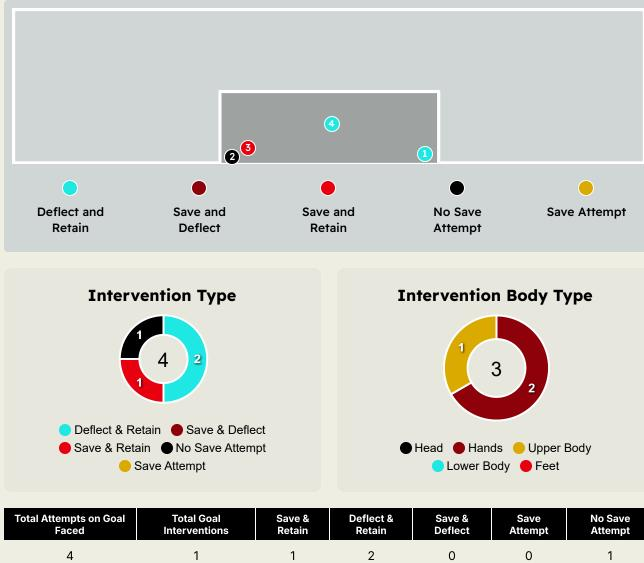


Goal Prevention



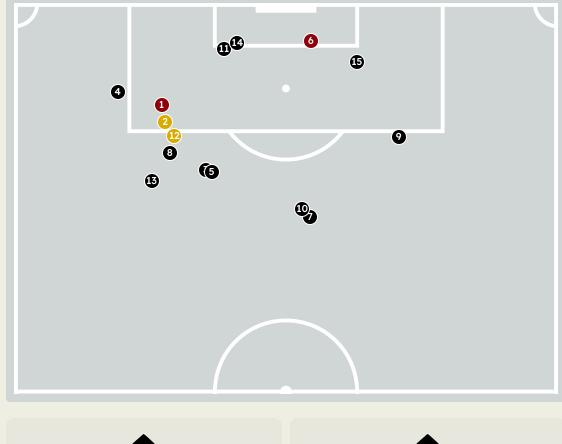




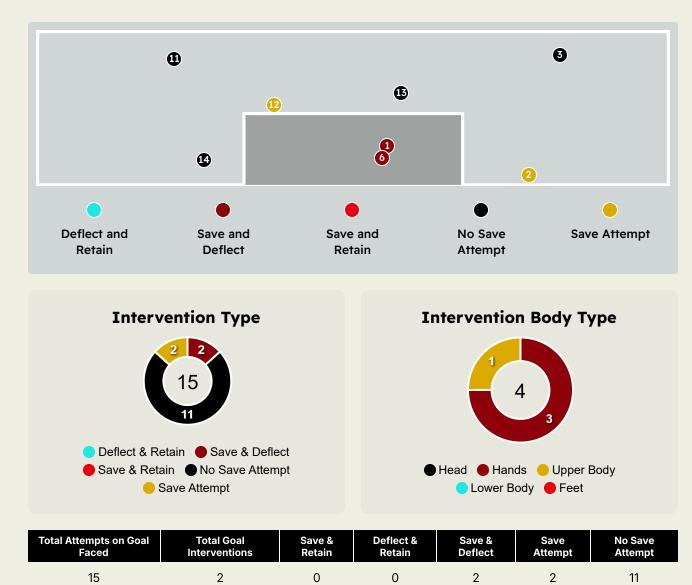


Goal Prevention





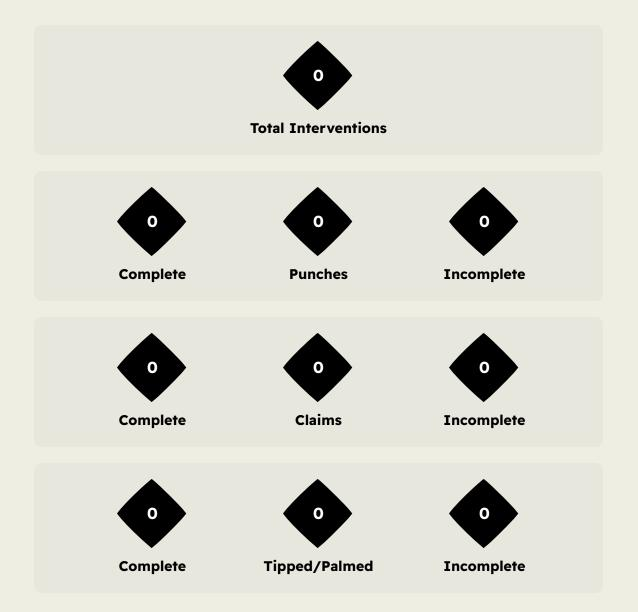


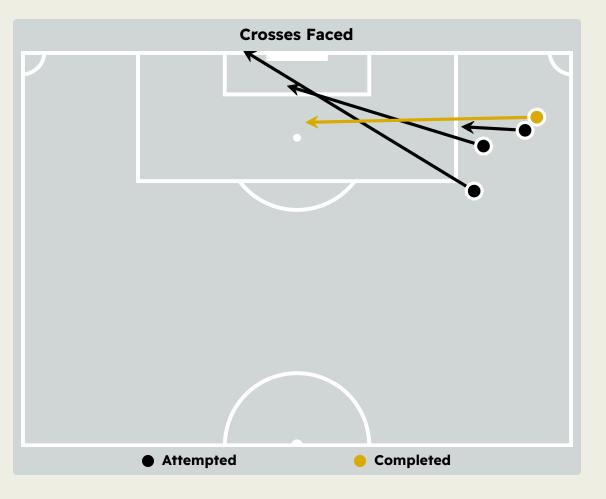


Aerial Control







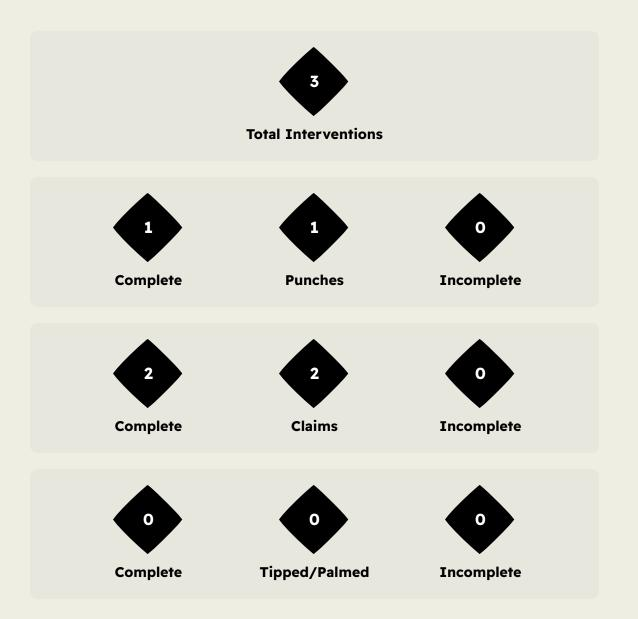


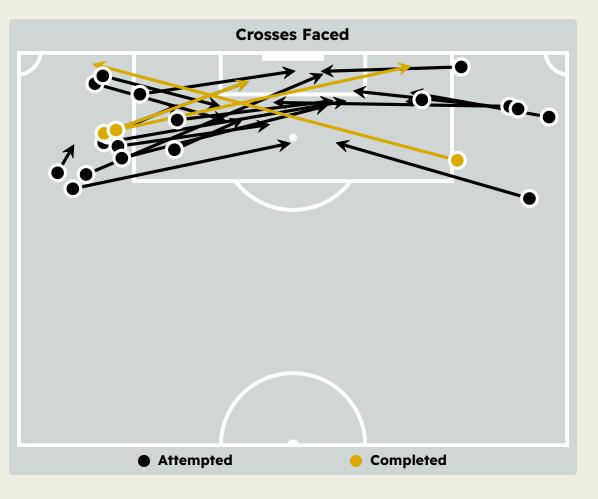
Delivery Types Faced

| Total | In Swing | Out Swing | Driven | Lofted | Cutback | Push |
|-------|----------|-----------|--------|--------|---------|------|
| 5 | 1 | 3 | | 1 | | |

Aerial Control







Delivery Types Faced

| Total | In Swing | Out Swing | Driven | Lofted | Cutback | Push |
|-------|----------|-----------|--------|--------|---------|------|
| 33 | 12 | 14 | | 2 | 3 | 2 |



SET PLAYS





Set Plays



| Free Kicks | |
|---------------------|-------|
| Туре | Total |
| Direct | 15 |
| Direct (on target) | |
| Direct (off target) | 3 |
| Indirect | 2 |



| Corners | | | | | | | | | | | | |
|----------------------|----------------|--------------------|-------|--|--|--|--|--|--|--|--|--|
| Delivery Type | From Left Side | From Right Side | Total | | | | | | | | | |
| Direct to Area | 8 | 1 | 9 | | | | | | | | | |
| Short | | 1 | 1 | | | | | | | | | |
| Edge of Penalty Area | | | | | | | | | | | | |

| Corners | | | | | | | | | |
|----------------|-------|--|--|--|--|--|--|--|--|
| Delivery Style | Total | | | | | | | | |
| Inswing | 3 | | | | | | | | |
| Outswing | 5 | | | | | | | | |
| Driven | | | | | | | | | |
| Lofted | 1 | | | | | | | | |

Set Plays



| Free Kicks | | | | | | | | |
|---------------------|-------|--|--|--|--|--|--|--|
| Туре | Total | | | | | | | |
| Direct | 10 | | | | | | | |
| Direct (on target) | | | | | | | | |
| Direct (off target) | | | | | | | | |
| Indirect | 2 | | | | | | | |



| Corners | | | | | | | | | | | | |
|----------------------|----------------|--------------------|-------|--|--|--|--|--|--|--|--|--|
| Delivery Type | From Left Side | From Right Side | Total | | | | | | | | | |
| Direct to Area | | | | | | | | | | | | |
| Short | | | | | | | | | | | | |
| Edge of Penalty Area | | 1 | 1 | | | | | | | | | |

| Cort | ners |
|----------------|-------|
| Delivery Style | Total |
| Inswing | |
| Outswing | |
| Driven | |
| Lofted | 1 |



INDIVIDUAL DATA IN POSSESSION





In Possession - Distributions



| # | Player | Passes Attempted | Passes Completed | Pass Completion % | Switches of Play | Crosses Attempted | Crosses Completed | Line Breaks Attempted | Line Breaks Completed | Line Break Completion % | Ball Progressions | Take Ons | Step Ins | Attempts at Goal | Goals |
|----|-----------------------|---------------------|---------------------|-------------------------|---------------------|----------------------|----------------------|--------------------------|--------------------------|-------------------------------|----------------------|----------|----------|---------------------|-------|
| 1 | Gianluigi DONNARUMMA | 22 | 22 | 100% | 0 | 0 | 0 | 1 | 1 | 100% | 0 | 0 | 0 | 0 | 0 |
| 2 | Achraf HAKIMI | 90 | 82 | 91% | 1 | 2 | | 19 | 17 | 89% | 7 | 4 | 3 | 1 | |
| 4 | LUCAS BERALDO | 79 | 78 | 99% | 1 | | | 25 | 24 | 96% | | | | 1 | |
| 7 | Khvicha KVARATSKHELIA | 46 | 40 | 87% | 1 | 5 | | 12 | 7 | 58% | 4 | 3 | 1 | 5 | |
| 9 | GONCALO RAMOS | 8 | 7 | 88% | | | | | | | | | | 1 | |
| 14 | Desire DOUE | 49 | 42 | 86% | 1 | 13 | 1 | 11 | 7 | 64% | 10 | 8 | 2 | 2 | |
| 17 | VITINHA | 143 | 132 | 92% | 7 | 3 | 1 | 46 | 40 | 87% | 4 | | 4 | 1 | |
| 21 | Lucas HERNANDEZ | 63 | 57 | 90% | | | | 20 | 17 | 85% | | | | | |
| 24 | Senny MAYULU | 26 | 25 | 96% | | | | 2 | 1 | 50% | 3 | 1 | 2 | | |
| 33 | Warren ZAIRE-EMERY | 37 | 32 | 86% | 1 | | | 8 | 7 | 88% | 3 | 2 | 1 | | |
| 51 | Willian PACHO | 82 | 80 | 98% | | | | 8 | 7 | 88% | | | | 1 | |
| 8 | Fabian RUIZ | 34 | 28 | 82% | 1 | | | 13 | 10 | 77% | | | | | |
| 19 | LEE Kangin | 10 | 9 | 90% | 1 | 5 | 3 | 2 | 2 | 100% | | | | 1 | |
| 25 | NUNO MENDES | 29 | 27 | 93% | 2 | 3 | 1 | 17 | 14 | 82% | 5 | 4 | 1 | 1 | |
| 29 | Bradley BARCOLA | 16 | 15 | 94% | | 2 | | 4 | 2 | 50% | 4 | 2 | 2 | | |
| 87 | JOAO NEVES | 32 | 30 | 94% | 1 | | | 9 | 8 | 89% | 2 | 2 | | 1 | |

In Possession - Offers & Receptions



| | | | Offer movement types | | | | | | | | | | | |
|-------------------------|--------------|----------|----------------------|-----------|-----------|-----------|-------------|-----------------|--|--|--|--|--|--|
| # Player | Total Offers | In Front | In Between | Out to In | In to Out | In Behind | No Movement | Offers Received | | | | | | |
| 1 Gianluigi DONNARUMMA | 6 | | | | | | 6 | 1 | | | | | | |
| 2 Achraf HAKIMI | 108 | 26 | 7 | 2 | 2 | 34 | 37 | 51 | | | | | | |
| 4 LUCAS BERALDO | 8 | | | | | | 8 | 6 | | | | | | |
| 7 Khvicha KVARATSKHELIA | 46 | 3 | 5 | 1 | 1 | 20 | 16 | 16 | | | | | | |
| 9 GONCALO RAMOS | 20 | | 4 | | | 14 | 2 | 4 | | | | | | |
| 14 Desire DOUE | 46 | 9 | 7 | 2 | 3 | 16 | 9 | 15 | | | | | | |
| 17 VITINHA | 104 | 59 | 18 | 1 | 1 | 2 | 23 | 51 | | | | | | |
| 21 Lucas HERNANDEZ | 8 | 2 | | | | | 6 | 2 | | | | | | |
| 24 Senny MAYULU | 30 | 6 | 10 | 2 | 3 | 4 | 5 | 13 | | | | | | |
| 33 Warren ZAIRE-EMERY | 30 | 8 | 11 | 1 | 2 | 5 | 3 | 7 | | | | | | |
| 51 Willian PACHO | 20 | 2 | | | | | 18 | 10 | | | | | | |
| 8 Fabian RUIZ | 28 | 9 | 7 | | 2 | 4 | 6 | 8 | | | | | | |
| 19 LEE Kangin | 11 | 3 | 2 | | | 3 | 3 | 4 | | | | | | |
| 25 NUNO MENDES | 22 | 3 | 4 | 2 | 2 | 9 | 2 | 6 | | | | | | |
| 29 Bradley BARCOLA | 11 | 1 | | | | 8 | 2 | 4 | | | | | | |
| 87 JOAO NEVES | 16 | 5 | | | 2 | 4 | 5 | 7 | | | | | | |

In Possession - Distributions





| # | Player | Passes Attempted | Passes Completed | Pass Completion % | Switches of Play | Crosses Attempted | Crosses Completed | Line Breaks Attempted | Line Breaks Completed | Line Break Completion % | Ball Progressions | Take Ons | Step Ins | Attempts at Goal | Goals |
|----|--------------------|---------------------|---------------------|-------------------------|---------------------|----------------------|----------------------|--------------------------|--------------------------|-------------------------------|----------------------|----------|----------|---------------------|-------|
| 12 | JOHN | 24 | 15 | 62% | 0 | 0 | 0 | 17 | 10 | 59% | 0 | 0 | 0 | 0 | 0 |
| 2 | VITINHO | 21 | 16 | 76% | | 3 | 1 | 8 | 6 | 75% | | | | | |
| 7 | ARTUR | 16 | 12 | 75% | | 2 | | 7 | 5 | 71% | 2 | 1 | 1 | 1 | |
| 10 | Jefferson SAVARINO | 22 | 21 | 95% | | | | 6 | 5 | 83% | 2 | 2 | | 1 | |
| 13 | ALEX TELLES | 20 | 17 | 85% | | | | 9 | 7 | 78% | | | | 1 | |
| 17 | MARLON FREITAS | 29 | 26 | 90% | | | | 12 | 11 | 92% | | | | | |
| 20 | Alexander BARBOZA | 32 | 15 | 47% | 1 | | | 20 | 6 | 30% | | | | | |
| 25 | ALLAN | 14 | 13 | 93% | | | | 2 | 2 | 100% | 1 | 1 | | | |
| 26 | GREGORE | 32 | 29 | 91% | | | | 10 | 9 | 90% | | | | | |
| 32 | JAIR CUNHA | 24 | 21 | 88% | | | | 9 | 7 | 78% | | | | | |
| 99 | IGOR JESUS | 22 | 14 | 64% | | | | 3 | 1 | 33% | 4 | 4 | | 1 | 1 |
| 8 | Alvaro MONTORO | 9 | 3 | 33% | | | | 4 | | | 1 | 1 | | | |
| 23 | Santiago RODRIGUEZ | 5 | 5 | 100% | | | | 2 | 2 | 100% | 1 | 1 | | | |
| 28 | NEWTON | 2 | 2 | 100% | | | | | | | | | | | |
| 66 | CUIABANO | 6 | 6 | 100% | | | | 3 | 3 | 100% | | | | | |

In Possession - Offers & Receptions



| | | | | Offer move | ment types | | | |
|-----------------------|--------------|----------|------------|------------|------------|-----------|-------------|-----------------|
| # Player | Total Offers | In Front | In Between | Out to In | In to Out | In Behind | No Movement | Offers Received |
| 12 JOHN | 8 | | | | | | 8 | 2 |
| 2 VITINHO | 20 | | 1 | 1 | 1 | 13 | 4 | 6 |
| 7 ARTUR | 19 | | 2 | | 1 | 11 | 5 | 13 |
| 10 Jefferson SAVARINO | 22 | 5 | 10 | 1 | | 5 | 1 | 5 |
| 13 ALEX TELLES | 3 | | | | | 1 | 2 | 2 |
| 17 MARLON FREITAS | 44 | 18 | 22 | 1 | 1 | 2 | | 19 |
| 20 Alexander BARBOZA | | | | | | | | |
| 25 ALLAN | 6 | 3 | 1 | 1 | 1 | | | 2 |
| 26 GREGORE | 8 | 3 | 3 | | | 1 | 1 | 5 |
| 32 JAIR CUNHA | 11 | 2 | | | | | 9 | 2 |
| 99 IGOR JESUS | 35 | | 9 | 1 | | 23 | 2 | 6 |
| 8 Alvaro MONTORO | 2 | | | | | | 2 | 2 |
| 23 Santiago RODRIGUEZ | 5 | 1 | | | 1 | | 3 | 1 |
| 28 NEWTON | | | | | | | | |
| 66 CUIABANO | | | | | | | | |



INDIVIDUAL DATA OUT OF POSSESSION





Out of Possession



| # | Player | Tackles Made / Won | Blocks | Interceptions | Pressing Direct | Pressing Indirect | Duels Won - Aerial | Duels Won - Physical | Possession Contests won | Clearances | Loose Ball Receptions | Pushing On | Pushing On into Pressing | Possession Regains | Possession Interrupted |
|----|-----------------------|-----------------------|--------|---------------|--------------------|----------------------|-----------------------|-------------------------|-------------------------------|------------|--------------------------|------------|--------------------------|-----------------------|---------------------------|
| 1 | Gianluigi DONNARUMMA | 0 / 0 | 0 | 0 | 0 | 0 | 0 | 0 | 0 | 0 | 4 | 0 | 0 | 5 | 0 |
| 2 | Achraf HAKIMI | 2/0 | 1 | 2 | 2 | 7 | 1 | | 1 | | 2 | 4 | 1 | 4 | 1 |
| 4 | LUCAS BERALDO | 2/0 | 1 | 1 | 2 | 8 | 5 | | 5 | 3 | 7 | 2 | 1 | 7 | 3 |
| 7 | Khvicha KVARATSKHELIA | 2 / 1 | 2 | 1 | 9 | 14 | | | | | 3 | 11 | 9 | 2 | 2 |
| 9 | GONCALO RAMOS | 1/0 | | | 2 | 20 | | | | | 1 | 6 | 4 | | 1 |
| 14 | Desire DOUE | 3 / 1 | 2 | | 3 | 19 | | | | 1 | 6 | 12 | 6 | 1 | 4 |
| 17 | VITINHA | 3 / 1 | 4 | 2 | 1 | 8 | | | | 1 | 5 | 12 | 2 | 5 | 3 |
| 21 | Lucas HERNANDEZ | 2 / 1 | 2 | 1 | 2 | 4 | | | | 3 | 7 | 12 | 5 | 3 | 2 |
| 24 | Senny MAYULU | 1/0 | | | 4 | 12 | | | 1 | | 5 | 26 | 7 | 1 | 1 |
| 33 | Warren ZAIRE-EMERY | 4/2 | 1 | | 2 | 12 | | | | | 4 | 14 | 4 | 3 | |
| 51 | Willian PACHO | 4/2 | 3 | 1 | 6 | 3 | | | | 1 | 16 | 10 | 5 | 4 | 2 |
| 8 | Fabian RUIZ | 1/0 | 2 | | 2 | 7 | 1 | | 1 | | 2 | 7 | 4 | 1 | 2 |
| 19 | LEE Kangin | | | | 1 | 2 | | | | | 1 | 2 | 1 | | |
| 25 | NUNO MENDES | 2/1 | 1 | | 2 | 2 | | | 1 | | 4 | 3 | 2 | 2 | 1 |
| 29 | Bradley BARCOLA | | 1 | | 1 | | | | | | 3 | | | | 1 |
| 87 | JOAO NEVES | 3/2 | 1 | | 4 | 3 | 2 | | 2 | | 5 | 7 | 2 | 4 | |

Out of Possession





| # | Player | Tackles Made / Won | Blocks | Interceptions | Pressing Direct | Pressing Indirect | Duels Won - Aerial | Duels Won - Physical | Possession Contests won | Clearances | Loose Ball Receptions | Pushing On | Pushing On into Pressing | Possession Regains | Possession Interrupted |
|----|--------------------|-----------------------|--------|---------------|--------------------|----------------------|-----------------------|-------------------------|-------------------------------|------------|--------------------------|------------|--------------------------|-----------------------|---------------------------|
| 12 | JOHN | 0 / 0 | 0 | 0 | 0 | 0 | 0 | 0 | 0 | 0 | 3 | 0 | 0 | 6 | 0 |
| 2 | VITINHO | 10 / 1 | 4 | 1 | 9 | 35 | | | | 1 | 5 | 36 | 23 | 5 | 2 |
| 7 | ARTUR | 3 / 1 | 2 | | 5 | 37 | 1 | | 2 | | 3 | 43 | 31 | 2 | |
| 10 | Jefferson SAVARINO | 1/1 | 1 | | 4 | 40 | | | 1 | 1 | 3 | 12 | 8 | 1 | 1 |
| 13 | ALEX TELLES | 1/0 | 2 | | 3 | 12 | 2 | | 2 | 6 | 5 | 14 | 11 | 1 | 3 |
| 17 | MARLON FREITAS | 4 / 1 | 6 | | 9 | 50 | | | | 4 | 6 | 18 | 12 | 3 | 8 |
| 20 | Alexander BARBOZA | 7/7 | 2 | 2 | 7 | 3 | | | | 8 | 5 | 8 | 5 | 12 | 6 |
| 25 | ALLAN | 5 / 0 | 2 | | 9 | 41 | 1 | | 2 | 1 | 6 | 50 | 27 | 1 | 4 |
| 26 | GREGORE | 8 / 2 | 6 | 1 | 9 | 27 | | | 2 | 5 | 6 | 27 | 20 | 5 | 9 |
| 32 | JAIR CUNHA | 3 / 1 | 5 | | 4 | 11 | | | | 7 | 6 | 33 | 6 | 5 | 7 |
| 99 | IGOR JESUS | | 2 | | 2 | 26 | 4 | 1 | 6 | 4 | 5 | 27 | 12 | 3 | 1 |
| 8 | Alvaro MONTORO | 4 / 0 | | | 3 | 16 | | | | | 3 | 10 | 8 | | 1 |
| 23 | Santiago RODRIGUEZ | 2/1 | 1 | | 4 | 14 | | | | | 4 | 5 | 4 | 1 | |
| 28 | NEWTON | 1/0 | | 1 | 1 | 7 | | | | | | 4 | 4 | 1 | |
| 66 | CUIABANO | 4 / 1 | 2 | | 1 | 4 | | | 1 | 1 | 1 | 4 | 4 | 2 | 2 |



INDIVIDUAL DATA PHYSICAL





Physical Data



| # | Player | Total Distance (m) | Zone 1: 0-7 km/h (m) | Zone 2: 7-15 km/h (m) | Zone 3: 15-20 km/h (m) | Zone 4: 20-25 km/h (m) | Zone 5: 25+ km/h (m) | High Speed Runs (Zone 4) | Sprints (Zone 5) | Top Speed (km/h) |
|----|-----------------------|-----------------------|-------------------------|--------------------------|---------------------------|---------------------------|-------------------------|-----------------------------|---------------------|---------------------|
| 1 | Gianluigi DONNARUMMA | 4614.2 | 3636.8 | 780.8 | 159.1 | 29.8 | 7.6 | 19.0 | 2.0 | 25.6 |
| 2 | Achraf HAKIMI | 11097.5 | 3895.5 | 4715.2 | 1646.6 | 600.6 | 239.6 | 139.0 | 53.0 | 34.7 |
| 4 | LUCAS BERALDO | 9473.7 | 4588.7 | 3337.9 | 1125.5 | 282.8 | 138.8 | 92.0 | 20.0 | 31.0 |
| 7 | Khvicha KVARATSKHELIA | 9871.2 | 4599.9 | 3647.1 | 949.3 | 456.2 | 218.7 | 86.0 | 37.0 | 33.0 |
| 9 | GONCALO RAMOS | 7319.5 | 2209.5 | 3137.7 | 1260.1 | 532.4 | 179.8 | 111.0 | 39.0 | 31.4 |
| 14 | Desire DOUE | 10016.7 | 3069.2 | 4445.0 | 1680.4 | 638.1 | 184.1 | 151.0 | 49.0 | 31.9 |
| 17 | VITINHA | 11817.2 | 3382.9 | 6180.1 | 1689.9 | 399.1 | 165.1 | 139.0 | 34.0 | 30.0 |
| 21 | Lucas HERNANDEZ | 6577.3 | 2165.8 | 2949.0 | 883.7 | 391.5 | 187.4 | 74.0 | 33.0 | 32.6 |
| 24 | Senny MAYULU | 7506.7 | 2062.2 | 3558.1 | 1271.2 | 509.0 | 106.2 | 115.0 | 38.0 | 32.6 |
| 33 | Warren ZAIRE-EMERY | 7806.2 | 1902.5 | 3758.1 | 1637.3 | 414.8 | 93.5 | 140.0 | 28.0 | 31.4 |
| 51 | Willian PACHO | 9640.9 | 4300.1 | 3559.0 | 1044.7 | 521.7 | 215.3 | 96.0 | 39.0 | 33.1 |
| 8 | Fabian RUIZ | 4661.4 | 1662.8 | 2037.5 | 744.0 | 213.5 | 3.6 | 66.0 | 16.0 | 25.2 |
| 19 | LEE Kangin | 1983.2 | 591.3 | 929.8 | 308.0 | 124.8 | 29.3 | 28.0 | 12.0 | 27.1 |
| 25 | NUNO MENDES | 3986.5 | 1497.0 | 1645.6 | 520.8 | 283.5 | 39.6 | 42.0 | 22.0 | 32.8 |
| 29 | Bradley BARCOLA | 4193.0 | 1728.3 | 1834.4 | 470.9 | 107.6 | 51.9 | 40.0 | 11.0 | 31.9 |
| 87 | JOAO NEVES | 4932.9 | 1591.6 | 2031.1 | 850.7 | 325.6 | 134.0 | 76.0 | 25.0 | 31.4 |

Physical Data





| # Player | Total Distance (m) | Zone 1: 0-7 km/h (m) | Zone 2: 7-15 km/h (m) | Zone 3: 15-20 km/h (m) | Zone 4: 20-25 km/h (m) | Zone 5: 25+ km/h (m) | High Speed Runs (Zone 4) | Sprints (Zone 5) | Top Speed (km/h) |
|--------------------|-----------------------|-------------------------|--------------------------|---------------------------|---------------------------|-------------------------|-----------------------------|---------------------|---------------------|
| 12 JOHN | 5323.9 | 4619.8 | 569.0 | 117.3 | 17.9 | | 12.0 | 1.0 | 21.0 |
| 2 VITINHO | 11398.7 | 3825.8 | 5133.0 | 1609.8 | 583.3 | 246.9 | 135.0 | 44.0 | 34.4 |
| 7 ARTUR | 8495.0 | 3469.4 | 3343.0 | 952.8 | 467.0 | 262.8 | 94.0 | 42.0 | 32.6 |
| 10 Jefferson SAVAR | NO 9445.2 | 3085.3 | 3727.2 | 1846.6 | 623.5 | 162.6 | 153.0 | 53.0 | 31.4 |
| 13 ALEX TELLES | 7837.7 | 3032.7 | 3570.2 | 878.0 | 293.3 | 63.6 | 82.0 | 19.0 | 29.5 |
| 17 MARLON FREITAS | 5 12417.7 | 3407.9 | 6365.7 | 2089.3 | 460.8 | 94.1 | 164.0 | 32.0 | 33.7 |
| 20 Alexander BARBO | DZA 11024.4 | 3483.2 | 5897.6 | 1283.3 | 288.9 | 71.5 | 108.0 | 24.0 | 29.5 |
| 25 ALLAN | 10447.8 | 3747.6 | 4375.9 | 1739.4 | 498.6 | 86.4 | 161.0 | 40.0 | 28.5 |
| 26 GREGORE | 11520.2 | 3463.0 | 5414.8 | 1857.2 | 669.5 | 115.7 | 164.0 | 52.0 | 29.3 |
| 32 JAIR CUNHA | 10612.4 | 3633.4 | 5475.2 | 1185.7 | 263.9 | 54.3 | 102.0 | 24.0 | 30.2 |
| 99 IGOR JESUS | 10902.9 | 3984.8 | 4803.3 | 1118.1 | 609.2 | 387.4 | 85.0 | 53.0 | 33.3 |
| 8 Alvaro MONTORO | 2295.8 | 709.8 | 1103.9 | 422.8 | 53.1 | 6.2 | 47.0 | 6.0 | 25.5 |
| 23 Santiago RODRIG | UEZ 3464.0 | 1008.7 | 1389.6 | 632.4 | 388.8 | 44.6 | 54.0 | 31.0 | 28.8 |
| 28 NEWTON | 1418.7 | 243.3 | 704.6 | 338.8 | 115.4 | 16.6 | 32.0 | 10.0 | 29.0 |
| 66 CUIABANO | 2961.5 | 1011.3 | 1489.4 | 348.5 | 105.8 | 6.5 | 31.0 | 10.0 | 25.5 |

